

RETAIL PRICE LIST

FALL 2021

ALL PRICES ARE SUBJECT TO CHANGE WITHOUT NOTICE THROUGHOUT THE SEASON

2 LOCATIONS TO SERVE YOU!

SOUTHFIELD

OPEN YEAR-ROUND

21355 Telegraph Road

Southfield, MI 48033

Phone: 248-356-8660

Fax: 248-356-7653

WEST SIDE OF TELEGRAPH, N OF 8 MILE (NEXT TO LEAR CORPORATION)

ROCHESTER HILLS

2020 SEASON: OPEN APRIL 16th THRU JULY 9th

1835 Rochester Road

Rochester Hills, MI 48307

Phone: 248-895-6701

NORTH-EAST CORNER OF ROCHESTER & HAMLIN (IN BORDINE NURSERY'S PARKING LOT)

VISIT OUR WEBSITE!!

www.mainslandscapesupply.com



CONDITIONS OF SALE

RETURN POLICY

- A SALES RECEIPT MUST ACCOMPANY ALL RETURNED ITEMS
- ALL RETURNS MUST BE MADE WITHIN 30 DAYS OF PURCHASE
- THERE IS A 20% RESTOCKING FEE ON ALL RETURNED ITEMS
- ALL RETURNS MUST BE APPROVED BY A MANAGER
- ABSOLUTELY NO RETURNS ON SPECIAL ORDER ITEMS, CLEARANCE ITEMS, BULK MATERIALS, SEED, SOD, & ICE MELT
- ALL PALLET MATERIAL RETURNS MUST BE RETURNED IN ITS ORIGINAL PACKAGING...IF YOU OPEN IT, YOU OWN IT
- ALL BRICK RETURNS MUST BE IN FULL STRAPS ONLY...YOU BREAK THE STRAP, YOU OWN IT

PAYMENT TRANSACTIONS

- THERE IS A \$50 FEE FOR ALL RETURNED CHECKS.
- ALL CHECKS MUST BE ACCOMPANIED BY A VALID PHOTO IDENTIFICATION. NO OPEN CHECKS WILL BE ACCEPTED
- ALL PRICES ARE SUBJECT TO CHANGE WITHOUT NOTICE, AND FUEL SURCHARGES MAY BE APPLIED UNDER CERTAIN CIRCUMSTANCES.
- WE NO LONGER ACCEPT CODS. ALL DELIVERY ORDERS MUST BE PREPAID WITH CASH, CREDIT CARD OR CHECK.
- CHECKS MUST BE ACCOMPANIED BY A VALID PHOTO ID, A PHONE NUMBER & A PHYSICAL ADDRESS (NO PO BOXES).
- THERE IS A \$25 PALLET DEPOSIT THAT IS REFUNDABLE WHEN PALLETS ARE RETURNED WITH A RECEIPT WITHIN 60 DAYS OF PURCHASE. IT IS THE CUSTOMER'S RESPONSIBILITY TO RETURN THE PALLETS. MAIN'S CAN PICKUP PALLETS FROM JOBSITES FOR A DELIVERY FEE.

SPECIAL ORDERS

- A 50% NON-REFUNDABLE DEPOSIT IS REQUIRED FOR ALL SPECIAL ORDERS
- A 50% NON-REFUNDABLE DEPOSIT IS REQUIRED FOR ALL ORDERS OF SOD OVER 100 YARDS

PICKUP & DELIVERY

- THERE WILL BE A \$5 CHARGE FOR ALL 1/2 YARD BULK LOADS PICKED UP AT OUR YARDS
- WHEN DELIVERING, MAIN'S IS NOT RESPONSIBLE FOR DAMAGE TO SIDEWALKS, DRIVEWAYS, SEPTICS FIELDS, SPRINKLERS, GUTTERS, TREES, ETC
- WHEN LOADING, MAIN'S IS NOT RESPONSIBLE FOR DAMAGE DONE TO THE INSIDE OR TAILGATES OFF TRUCK BEDS/TRAILERS. IT IS THE VEHICLE OWNER'S RESPONSIBILITY TO REMOVE THEIR TAILGATE BEFORE LOADING PALLETS.
- ALL LOADS LEAVING MAIN'S YARDS MUST BE TARPED...IT'S THE LAW
- MAIN'S IS NOT RESPONSIBLE FOR OVERAGES OR SHORTAGES OF MATERIAL. THE CUSTOMER IS RESPONSIBLE FOR TAKING CORRECT MEASUREMENTS AND CERTAIN PRODUCTS MAY BE IMPACTED BY COMPACTION.
- MAIN'S TRIES VERY HARD TO DELIVER MATERIALS WITHIN A SCHEDULED 2 HOUR WINDOW, HOWEVER WE DO NOT GUARANTEE DELIVERY
 TIMES...PLEASE PLAN AHEAD & HAVE YOUR ITEMS DELIVERED THE DAY BEFORE YOU NEED THEM.
- MAIN'S TRUCKS DO NOT LEAVE PAVED AREAS. ANY REQUESTS TO HAVE A TRUCK LEAVE A PAVED AREA WILL BE DRIVER DISCRETION AND AT THE RISK OF THE PROPERTY OWNER.
- MANY OF OUR MATERIALS ARE NATURAL PRODUCTS THAT CAN VARY FROM LOAD TO LOAD. MAIN'S IS NOT RESPONSIBLE FOR PRODUCT VARIATIONS. WE RECOMMEND THAT CUSTOMERS BUY THEIR PRODUCTS FROM THE SAME "BATCH" OR VISUALLY INSPECT ALL LOADS BEFORE DELIVERY.

CONTRACTOR PRE-PAY DISCOUNT TRANSACTIONS

- "OPEN CHECKS" & "ORDERS ON ACCOUNT" DO NOT CONSTITUTE PREPAYMENT...THERE IS A 3% CHARGE FOR CARDS
 - PRE-PAYING FOR MATERIAL DOES NOT NECESSARILY GUARANTEE AVAILABILITY. TO GUARANTEE AVAILABILITY,
- CUSTOMER MUST TAKEN POSESSION OF THEIR OWN INVENTORY.
- NO STORE CREDITS OR REFUNDS ARE ALLOWED FOR UN-USED PRE-PAY MATERIAL...FOR INSTANCE, IF YOU PRE-PAY FOR SALT OR MULCH AND DO NOT USE ALL OF IT BY THE END OF THE SEASON, YOU WILL NOT RECEIVE A REFUND OR STORE CREDIT...HOWEVER, YOUR UN-USED MATERIAL BALANCE WILL REMAIN AVAILABLE FOR THE FOLLOWING SEASON.

21355 TELEGRAPH ROAD SOUTHFIELD, MI 48033 P: 248-356-8660 F: 248-356-7653 www.mainslandscapesupply.com



PREMIUM MULCHES



ALL OF OUR PREMIUM MULCHES ARE TRIPLE-SHREDDED FOR A BEAUTIFUL TEXTURE. WE SOURCE OUR MULCHES
FROM NORTHERN MICHIGAN LUMBER MILLS, SO THEY HAVE THE HIGHEST BARK CONTENT IN THE INDUSTRY, THE
RICHEST COLORS AVAILABLE. AND DO NOT CONTAIN ANY CONSTRUCTION DEBRIS.

	RS AVAILABLE, AND DO NOT C	ONTAIN			L'a Vand Direct	
Picture Product	Description		Half-Yard	Sold by the Cu		
PREMIUM HARDWOOD BARK	DETROIT'S BEST SELLING MULCH! T brown mulch is 95% hardwood bark (not p triple shredded & composted. It is the darl dyed mulch on the market. It's rich texture v for your flowerbeds!		\$30.9	\$21.99		
			You Bag	1\$6.00 per 30 Gallon Gar	rbage Bag (Approx. 3.5 cuft)	
PURE CEDAR MULCH	This golden-blonde 100% cedar has a aroma and is used for decorative lar applications. Cedar bark contains na that help repel insects.	ndscape	\$21.99	\$33.9	140yd Train \$24.99 70yd Semi \$26.99	
			You Bag	\$6.00 per 30 Gallon Gar	rbage Bag (Approx. 3.5 cuft)	
NORTHERN PINE MULCH	This beautifully blended Pine Mulch will enl gardens and do wonders for your acid-loving Rhodies & Azaleas. It is a finely shredded I a peachy-brown color. It will decompose q the soil which will help add nutrients, preve	plants like flake & has uickly into	\$27.49	\$44.9	140yd Train \$35.99 70yd Semi \$37.99	
WIGEOIT	and retain moisture for your landscape		You Bac	s \$6.00 per 30 Gallon Gar	rbage Bag (Approx. 3.5 cuft)	
DECO COLORED MULCH	Our Deco Mulches are 100% hardword bark that is sourced directly from Nombour Michigan Lumber Mills, so it will not converted by the construction debris. It is column an eco-friendly dye to give it a vibrar	\$22.49	\$34.9	140yd Train		
Walnut Brown, Bright Red, Black, Gold	lasting color.	it, iong	You Bac	s \$6.00 per 30 Gallon Gar	rbage Bag (Approx. 3.5 cuft)	
			700 Dag		140yd Train	
CERTIFIED PLAYGROUND MULCH	This tan-color mulch has been shree provide a "spongy" base for under pla structures & wheelchair paths. This certified by the State of Michigan and	ayground mulch is	\$20.99	\$31.9	****	
			You Bag\$6.00 per 30 Gallon Garbage Bag (Approx. 3.5 cuft)			
CLEAN WOODCHIPS	This blonde-color mulch comes in cle chips & is used for dog runs, pathway areas. These chips fade to a beauti patina over time.	/s & play	\$21.49	\$32.9	\$21.99 70yd Semi \$23.99	
			You Bag	•	rbage Bag (Approx. 3.5 cuft)	
PINE	This long-lasting mulch brings an		AGE PER (approx)		ale48 Bales per Pallet ssed Bales!	
STRAW	elegant touch of the South (think Augusta National Golf Club). Pine	60 sq	ıft @ 2"	A. . . .		
(SLASH)	Straw does wonders for acid-loving plants like Rhodies & Azaleas!	45 sq	ıft @ 3"	\$15.99	\$13.99	
2.5 CuFt Compressed Bales	pianto like Knoules & Azaleds!	30 sq	ıft @ 4"	Per 2.5 CuFt Bale	Per Pallet (48 Bales)	
	This recycled-tire mulch is 99.9% wire Packa		caging	Each	Full Pallet	
NU-PLAY RUBBER	free and has a 10 year color-loss guarantee. It comes in 3/4" Nuggets and complies with ASTM & ADA		rFt Bag Pallet	\$9.49	\$8.99	
MULCH Black, Earthtone, Redwood, Blue	standards for safety & wheelchair 1.5		uFt Bag Pallet	\$18.99	\$17.99	
21355 TELEGRAPH ROAD SOUTHFIELD, MI 48033 P: 248-356-8660 F: 248-356-7653 www.mainslandscapesupply.com	1-8	88	8-8	9-M/	AINS	

Prices subject to change without notice

All measurements are approximate

Direct Ship pricing may vary depending on delivery location and accessibility for lage trucks...Please call for a specific quote

10/15/2021



SOILS



IMPORTANT: ** TEXTURE, CLUMPING, MOISTURE CONTENT & SOIL AVAILABILITY MAY BE IMPACTED BY WEATHER CONDITIONS. ALL SOILS ARE PROCESSED THROUGH 1/2" SCREENS TO MINIMIZE DEBRIS & PROVIDE SUPERIOR TEXTURE. THE SCREENING PROCESS, HOWEVER, DOES NOT ELIMINATE WEED SEEDS. WE HAVE NO CONTROL OVER WEEDS THAT MAY GROW FROM THE SOILS.**

Picture Product	Description Description	Half-Yard		Direct		
SANDY LOAM TOPSOIL (Brown)	This construction-grade brown soil is best for building up foundations, filling in holes, grading slopes, building berms & general construction projects.	\$18.99	\$27.99	45yd Train \$19.99 22yd Semi \$22.99		
			GREAT FOR CONSTRUCTION PROJECTS!!			
LAWN MIX SOIL (Medium Brown)	This medium-brown soil is a popular "Golf Course Blend" of Topsoil, Compost & Sand. It's perfect for grading & seeding lawnsfirm enough to hold up to erosion and rich enough to add nutrients to new grass	\$23.49	\$36.99	50yd Train \$28.99 25yd Semi \$31.99		
	seed.	DON	N'T FORGET YOUR GRASS SEED, STRAW & FERTIL	IZER!		
COMPOST SOIL (Dark Brown)	This dark-brown soil is a nutrient-rich amendment for planting beds. It contains recycled organic materials that have been composted for 1-2 years. ATTN: Compost WILLcontain small pieces of plastic, glass, paper &	\$21.99	\$33.99	\$25.99 30yd Semi \$28.99		
	organics.	ORGANIC GARDNERS LOVE OUR COMPOST!!				
GARDEN MIX SOIL (Black)	BEST SELLER!! This black, rich soil contains Peat, Compost & Topsoil and is best for flower beds, decorative planting beds, and vegetable gardens. Don't be fooled by imitatorsour Garden Mix is the Richest soil in	\$28.99	\$47.99	70yd Train \$39.99 35yd Semi \$42.99		
Detroit!		THIS IS DETROIT'S RICHEST PLANTING SOIL!!				
UNSCREENED FILL DIRT (DEEP FILL)	sticks, stones, mulch, etc., and should only be used for filling deep holes. CUSTOMER MUST INSPECT before	NA	\$9.99	NA NA		
Unscreened	purchase.		DELIVERY AVAILABLE5 YARD MINIMUM			

GRAVEL TRAINS LOADS AVAILABLE THROUGHOUT METRO-

DETROIT! CALL FOR PRICING!!

DETROITI GALLI GRITRIGINGII							
"MAIN'S" BAGGED SOILS			"ALL-AMERICAN" BAGGED SOILS			"CANADIEN PREMIER" SPHAGNUM PEAT MOSS	
	.5 CuFt (54 Ba	ags = 1Yd)		40 pounds?	70/Pallet		3.8 cubic ft30/Pallet
	Sandy Loam	\$1.99/Bag	AMERICAN HOP SOIL	All-Purpose Topso	il \$2.99/Bag	PRO MOSS	
MAIN'S	Lawn Mix	\$2.99/Bag	-3	Peat Mix Soil	\$3.49/Bag	TOURBE	\$21.99/Bale
	Compost	\$2.59/Bag	EXCLUSION OF THE PROPERTY OF T	Cow Manure Soil	\$3.99/Bag	n 2222 62	"Compressed"
	Garden Mix	\$3.59/Bag	40 LBS. NET WIT (13,14 Xg)			= 1 O	
\$0.20 C	Off Full Pallets (56 E	Bags)	\$0.30 Off Full Pallets (70 Bags)			\$2 Off Full Pallets (30 Bales)	
SOUTHFIE P: 248-356-8660	EGRAPH ROAD ELD, MI 48033 0 F: 248-356-7653 dscapesupply.com	ı	1-8	88-	39 -	·MA	SNIV

Prices subject to change without notice

All measurements are approximate



SAND



Picture	Product		Description	Half-Yard	Sold by the Cubic Yard
		Description	Dry Screened		
	MASON	Weight	2600#	\$24.49	\$38.99
	SAND	Coverage @ 3"	100 sqft	Ψ24.43	\$30.33
		Color	Tan		
ALLE THE CASSING		Popular Usage	Grout / Sand Boxes/ Beaches		\$29.99 /ton
		Description	Gritty / Compactable		
	LIMESTONE	Weight	2600#	\$26.49	\$42.99
	PAVER SAND	Coverage @ 3"	100 sqft	φ20.49	Ψ4 Z .33
19 11 11 11	(3/8" DOWN)	Color	Grey		
		Popular Usage	Paver Base / Dog Runs / Walkways		\$33.07 /ton
		Description	Heavy Grit		
	SHARP	Weight	2800#	\$27.99	\$45.99
	SAND	Coverage @ 3"	100 sqft	Ψ21.00	Ψ 4 3.33
	(#2NS)	Color	Tan w/ Pebbles		
the state of the second control of		Popular Usage	Grout / Beaches / Drainage		\$32.85 /ton
		Description	Sand w/ some Stone		
35 Table 19 19 19 19 19 19 19 19 19 19 19 19 19	FILL SAND	Weight	2600#	\$21.49	\$32.99
the there will be	(CLASS II)	Coverage @ 3"	100 sqft	ψ <u>∠</u> 1. 4 3	Φ3 Ζ.33
		Color	Tan		
Company of the second		Popular Usage	Under Concrete/ Filling Holes		\$25.38 /ton

.5 CUBIC FT (50#) BAGS OF CONSTRUCTION SAND: \$5.99 per Bag...\$5.49 for Full Pallet (60 Bags)

SPECIALTY SAND

Picture	Product	Description		Sold by the TonDelivery Only
		Description	Fine / Soft / Round Grains	
	BUNKER	Weight	2600#	¢420.00
	SAND	Coverage @ 3"	100 sqft	\$129.99
	(#535)	Color	Off-White	
		Popular Usage	Golf Courses/ Sand Boxes/ Beaches	SPECIAL ORDER5 TON MINIMUM
		Description	Fine / Soft / Angular Grains	
	SIGNATURE	Weight	2600#	¢150 00
	BUNKER SANI	Coverage @ 3"	100 sqft	\$159.99
	(#9S)	Color	Off-White	
		Popular Usage	Golf Courses/ Sand Boxes/ Beaches	SPECIAL ORDER5 TON MINIMUM

50 TON GRAVEL TRAINS AVAILABLE
THROUGHOUT METRO-DETROIT!!
CALL FOR A QUOTE!

21355 TELEGRAPH ROAD SOUTHFIELD, MI 48033 P: 248-356-8660 F: 248-356-7653 www.mainslandscapesupply.com



CONSTRUCTION GRAVEL



Round	Stones		Description	Half-Yard	Sold by the Cubic Yard
	PEA PEBBLE	Description Weight Coverage @ 3" Color Popular Usage	1/8" - 1/4"Round 3000# 100 sqft Gray/Blue/Tan Drainage / Paths	\$35.99	\$61 . 99
	ROUND STONE (6A)	Description Weight Coverage @ 3" Color Popular Usage	1/4" - 3/4"Round 2800# 100 sqft Gray/Blue/Tan Drainage / Septics	\$37.99	\$65.99 \$47.14 /ton
	EGGROCK	Description Weight Coverage @ 3" Color Popular Usage	1" - 3"Round 2700# 70 sqft Gray/Blue/Tan Decorative	\$43.99	\$77.99 \$57.77 /ton
Crushed	Granites		Description	Half-Yard	Sold by the Cubic Yard
	DECOMPOSED GRANITE (#DS1, Mfg Sand)	Coverage @ 3" Color Popular Usage	0"-3/8"Crushed 2800# 100 sqft Gray/Blue/Tan Walkways	\$43.99	\$77.99 \$55.71 /ton
	CRUSHED GRANITE (#4, Walkway)	Description Weight Coverage @ 3" Color Popular Usage	1/4"-3/8"Crushed 2800# 100 sqft Gray/Blue/Tan Walkways	\$43.99	\$77.99 \$55.71 /ton
	CRUSHED GRANITE (#3, Driveway)	Description Weight Coverage @ 3" Color Popular Usage	1/2"-3/4"Crushed 2800# 100 sqft Gray/Blue/Tan Driveways	\$43.99	\$77.99 \$55.71 /ton
Crushed L	imestones		Description	Half-Yard	Sold by the Cubic Yard
	CRUSHED LIMESTONE (6A/5G)	Description Weight Coverage @ 3" Color Popular Usage	3/4" CrushedClean 2600# 100 sqft Gray Driveways / Paths	\$30.99	\$51.99 \$39.99 /ton
	LIMESTONE W/ FINES (21AA-Com)	Description Weight Coverage @ 3" Color Popular Usage	0" - 3/4" Crushed 2800# 100 sqft Gray Driveways/Paver Base	\$29.99	\$49.99 \$35.71 /ton
Crushed	Concretes		Description	Half-Yard	Sold by the Cubic Yard
	CRUSHED CONCRETE W/ FINES (21ACC)	Description Weight Coverage @ 3" Color Popular Usage	0" - 1 1/2" Crushed 2800# 100 sqft Gray/Multi Driveways/Paver Base	\$21.99	\$33.99 \$24.28 /ton
	CONCRETE MIX (60/40)	Description Weight Coverage @ 3" Color Popular Usage	60% Stone/40% Sand 3000# NA Tan w/ Gravel Mix for Concrete	\$39.99	\$69 . 99
	CRUSHED CONCRETE (1"- 3")	Description Weight Coverage @ 3" Color Popular Usage	1 " - 3" Clean 2200# 70 sqft Gray/Multi Construction Drives	DELIVERY ONLY5 YARD MINIMUM	\$33.99 \$30.90 /ton

.5 CUBIC FT (50#) BAGS OF CONSTRUCTION GRAVEL: \$5.99 per Bag...\$5.49 for Full Pallet (60 Bags)

50 TON GRAVEL TRAINS AVAILABLE!! CALL FOR A QUOTE!

21355 TELEGRAPH ROAD SOUTHFIELD, MI 48033 P: 248-356-8660 F: 248-356-7653 www.mainslandscapesupply.com



DECORATIVE STONE (pg 1)



BULK DECO STONE IS AVAILABLE FOR DELIVERY ONLY. \$125 DELIVERY CHARGE...2 TON MINIMUM

Picture	Product	Descrip	otion	Sold by the 50# Bag60 Bags per Pallet		
		Size	2" - 3"	60 Bags equals app	proximately 1 CuYd	
12/23	MEXICAN	Weight per Bag	50 Pounds	\$24.99	\$23.99	
	PEBBLES	Coverage per Bag @ 2"	1.5 sqft	Ψ 24.33	\$23.33	
		Color	Charcoal/Black	Per 50# Bag	Per Pallet (60 bags)	

Picture	Product	Description		Half-Yard	Sold by the Cubic Yard	
EGGROCK		Size Weight per Yard	1" - 4" 2700 Pounds	\$43.99	\$77.99	
		Coverage @ 3"	70 sqft	\$31.42 /ton	\$57.77 /ton	
		Color	Gray/Blue/Tan	.5 CuFt Bag (50#): \$5.	(50#): \$5.99 each\$5.49 for Full Pallet (60 Bags)	
		Size	3 Sizes	\$43.99	¢77.00	
	CRUSHED	Weight per Yard	2800 Pounds	ψ45.99	\$77.99	
1887年18月1日	GRANITES	Coverage @ 2"	100 sqft	\$31.42 /ton	\$55.71 /ton	
Available in Small,	Medium & Large	Color	Gray/Blue/Tan	.5 CuFt Bag (50#): \$5	.99 each\$5.49 for Full Pallet (60 Bags)	

Available III Small	, iviedium & Large	Color	Gray/Blue/Tan	.5 Curt Bag (50#): \$5.99 each\$5.49 for Full Pallet (60 Bags)
Picture	Product	Desc	ription	Sold by the Ton
	RED	Size Weight per Yard	1"- 3" 940 Pounds	\$334.00
经 ,全国	LAVA	Coverage @ 2"	300 SaFt	\$156.98 /yard
经验的	_,,,,,,	Color	Porous Red	.5 CuFt Bag (17#): \$7.99 each\$7.49 for Full Pallet (60 Bags)
		Size	3/4" - 1"	400400
	BLACK	Weight per Yard	1200 Pounds	\$394.00
10 10 10 10 10 10	LAVA	Coverage @ 2"	250 SqFt	\$236.40 /yard
		Color	Porous Black	.5 CuFt Bag (22#): \$9.99 each\$9.49 for Full Pallet (60 Bags)
		Size	1" - 2"	\$404.00
	CANADIAN	Weight per Yard	2400 Pounds	\$184.00
	MARBLE	Coverage @ 2"	100 SqFt	\$220.80 /yard
SEAVED RECOGNISHED FOR		Color	Shiny White	.5 CuFt Bag (50#): \$7.99 each\$7.49 for Full Pallet (60 Bags)
		Size	1" - 2"	¢004.00
	ARCTIC	Weight per Yard	2400 Pounds	\$264.00
STORY OF STREET	RAINBOW	Coverage @ 2"	105 SqFt	\$316.80 /yard
		Color	Purple/White	.5 CuFt Bag (50#): \$9.99 each\$9.49 for Full Pallet (60 Bags)
		Size	3/4" - 2"	¢454.00
	BLACK	Weight per Yard	1400 Pounds	\$454.00
	CHESTNUT	Coverage @ 2"	200 SqFt	\$317.80 /yard
		Color	Shiny Black	.5 CuFt Bag (25#): \$9.99 each\$9.49 for Full Pallet (60 Bags)
		Size	3/4" - 1"	\$234.00
	BEECHWOOD	Weight per Yard	1200 Pounds	ΨΖ34.00
	PEBBLE	Coverage @ 2"	250 SqFt	\$140.40 /yard
	(Stone Bark)	Color	Tan/Brown/Rust	.5 CuFt Bag (20#): \$6.99 each\$6.49 for Full pallet (60 Bags)
		Size	1/2"-1" 2"-3"	\$214.00
	WALNUT PEBBLE	• .	2200 Pounds	•
18 49 5	(SML& LRG)	Coverage @ 2"	100 SqFt / 75SqFt	\$235.40 /yard
	(Merimac)	Color	Tan/Yellow	.5 CuFt Bag (50#): \$7.99 each\$7.49 for Full Pallet (60 Bags)
	DINIZ	Size	3/4" - 1 1/2"	\$204.00
	PINK	Weight per Yard	2400 Pounds	'
And Control	QUARTZ	Coverage @ 2"	100 SqFt	\$244.80 /yard .5 CuFt Bag (50#): \$7.99 each\$7.49 for Full Pallet (60 Bags)
21355 TELEG	(Rose Quartz)	Color	Glossy Pink	.5 Cui t Day (50#). \$1.99 each\$1.49 for Full Pallet (60 Bags)

SOUTHFIELD, MI 48033
P: 248-356-8660 F: 248-356-7653
www.mainslandscapesupply.com



DECORATIVE STONE (pg 2)



BULK DECO STONE IS AVAILABLE FOR DELIVERY ONLY. \$125 DELIVERY CHARGE...2 TON MINIMUM

Picture	Product	Desc	cription	Sold by the Ton
《李学》在李二郎		Size	1"	¢244.00
	SILICA	Weight per Yard	2560 Pounds	\$244.00
50%可以	PEBBLES	Coverage @ 2"	100 SqFt	\$312.32 /yard
经 对金融工程的公司		Color	Tan/White/Cream	.5 CuFt Bag (50#): \$8.99 each\$8.49 for Full Pallet (60 Bags)
		Size	1/2" - 1"	\$184.00
Des Maria	SLATE	Weight per Yard	2200 Pounds	φ104.00
	RED	Coverage @ 2"	100 SqFt	\$202.40 /yard
	(Barn Red)	Color	Maroon	.5 CuFt Bag (50#): \$7.99 each\$7.49 for Full Pallet (60 Bags)
学 见之3节	ODANIOLI	Size	1/2" - 1"	\$184.00
的一个人	SPANISH	Weight per Yard	1800 Pounds	•
区区口户	TILE	Coverage @ 2"	150 SqFt	\$165.60 /yard
		Color	Terra Cotta Orange	.5 CuFt Bag (50#): \$6.99 each\$6.49 for Full Pallet (60 Bags)
	WECTERN	Size	3/4" - 1 1/2"	\$314.00
	WESTERN SUNRISE	Weight per Yard	1800 Pounds	·
The second	SUNKISE	Coverage @ 2"	140 SqFt Pink/Purple/Peach	\$282.60 /yard .5 CuFt Bag (40#): \$9.99 each\$9.49 for Full Pallet (60 Bags)
E-mail Arthur Committee of the committee		Color Size	1/2" - 1"	.5 Cur t bay (40#). \$9.99 each\$9.49 for t ull Fallet (60 bays)
经验 为中国和	ROSE	Weight per Yard	2400 Pounds	\$174.00
2000年1月1日中	GRANITE	Coverage @ 2"	100 SqFt	\$208.80 /yard
はいたない。	GIVANITE	Coverage © 2	Pink & Black Speckled	,
		Size	3/4" - 1 1/2"	.o dar t bag (50m). \$1.55 cach\$1.45 for t am t affect (50 bags)
	STAR	Weight per Yard	2500 Pounds	\$224.00
	BLACK	Coverage @ 2"	100 SqFt	\$280.00 /yard
	BLAGA	Color	Black	.5 CuFt Bag (50#): \$8.99 each\$8.49 for Full Pallet (60 Bags)
		Size	3/4" - 1 1/2"	
	EASTERN	Weight per Yard	1760 Pounds	\$234.00
	SUNRISE	Coverage @ 2"	150 SqFt	\$205.92 /yard
等代的		Color	Pink/Purple/Peach	.5 CuFt Bag (50#): \$7.99 each\$7.49 for Full Pallet (60 Bags)
が表現の対象を		Size	3/4" - 1 1/2"	0004.00
	ROYAL	Weight per Yard	2560 Pounds	\$304.00
会。宋 清明。	GORGE	Coverage @ 2"	100 SqFt	\$389.12 /yard
		Color	Flaky Peach/Pink	5 CuFt Bag (50#): \$10.99 each\$10.49 for Full Pallet (60 Bags)
		Size	1/2" - 1"	¢474.00
	MIDNIGHT	Weight per Yard	2700 Pounds	\$174.00
	GRANITE	Coverage @ 2"	100 SqFt	\$234.90 /yard
公司 为为11111111111111111111111111111111111		Color	Charcoal w/Light Fleck	.5 CuFt Bag (50#): \$8.99 each\$8.49 for Full Pallet (60 Bags)
		Size	1/2" - 2 1/2"Flat	¢224 00
	SLATE	Weight per Yard	2400 Pounds	\$234.00
CONTRACTOR OF THE PARTY OF THE	SCAPE	Coverage @ 2"	100 SqFt	\$280.80 /yard
		Color	Slate Grey	.5 CuFt Bag (50#): \$8.99 each\$8.49 for Full Pallet (60 Bags)
STATE OF THE STATE		Size	1" - 2"	\$224.00
	FIRE	Weight per Yard	2500 Pounds	·
S A SOLD A	FIELD	Coverage @ 2"	100 SqFt	\$268.80 /yard
		Color	Purple/Pink/Grey	.5 CuFt Bag (50#): \$8.99 each\$8.49 for Full Pallet (60 Bags)

10/15/2021

21355 TELEGRAPH ROAD SOUTHFIELD, MI 48033 P: 248-356-8660 F: 248-356-7653 www.mainslandscapesupply.com



EXOTIC PEBBLES & BOULDERS

POPULAR FOR WATER FEATURES, FIRE FEATURES, INDOOR PLANTING, ROCK

G	AR	DEI	VS .	& F	ISH	<u>TAN</u>	KS

Product	Picture	50# Bag	60+ Bags
MEXICAN BEACH PEBBLES 1-2" or 2-3"		50# Bags60 s \$24.99	Sags per Pallet \$23.99
	Charcoal	\$0.50 /pound	\$0.48 /pound
		44# Bag	75+ Bags
		44# Bags75	Bags per Pallet
EXOTIC PEBBLES 2-3"	Available Colors: White Marble, Bordo Marble, Royal Black Marble, Sunny Brown	\$29.99 \$0.68 /pound	\$27.99 \$0.64 /pound
		Per Pound	Per Ton
		Approx. 3000	# per Basket
EXOTIC BOULDERS 4-12"	Available Colors: White Marble, Bordo Marble, Royal Black Marble, Sunny Brown	\$0.99	\$899.00 \$0.45 /pound







7/15/2021

21355 TELEGRAPH ROAD SOUTHFIELD, MI 48033 P: 248-356-8660 F: 248-356-7653 www.mainslandscapesupply.com



BASEBALL TURF PRODUCTS

ALL BULK ATHLETIC TURF IS AVAILABLE FOR DELIVERY ONLY...5 TON MINIMUM...ALLOW 2-3 BUSINESS DAYS

Picture	Product	Description	on	Sold by the Ton
	SPORT	Baked Red Clay be Slide" Basebal		\$189.99
	CLAY	Weight per Yard	2200 Pounds	\$208.99 /yard
		Coverage @ 2"	120 sqft	5 CuFt Bag (50#): \$9.99 each\$8.99 for Full Pallet (60 Bags
	WARNING	Coarse (3/8") Baked I	•	\$189.99
	TRACK CLAY	Weight per Yard	2200 Pounds	\$208.99 /yard
		Coverage @ 2"	120 sqft	5 CuFt Bag (50#): \$9.99 each\$8.99 for Full Pallet (60 Bags
at .	WASHINGTON	Mix of Baked Clay, SandBest for "S	•	\$179.99
	FIELD MIX	Weight per Yard	2400 Pounds	\$197.99 /yard
世 1 一		Coverage @ 2"	120 sqft	5 CuFt Bag (50#): \$9.99 each\$8.99 for Full Pallet (60 Bags
	DIAMOND DUST	Grey/Tan Limestone S Baseball Fi	-	\$99.99
	ATHELTIC MEAL	Weight per Yard	2600 Pounds	\$129.99 /yard
		Coverage @ 2"	120 sqft	5 CuFt Bag (50#): \$9.99 each…\$8.99 for Full Pallet (60 Bags
Picture	Product	Description	on	Sold by the Bag
	RAPID DRY	Orange Clay conditi		\$23.99
1				50# Bag: \$22.99 for Full Pallet (40 Bags)

Picture	Product	Description	Sold by the Bag	
	RAPID DRY	Orange Clay conditioner used to absorb moisture around wet areas	\$23.99	
Contraction of the Contraction o			50# Bag: \$22.99 for Full Pallet (40 Bags)	
ATHLETIC ELD MARKE	FIELD MARKER	#1 White Marking Chalk used for striping baseball, soccer & football fields	\$8.99	
			50# Bag: \$7.99 for Full Pallet (60 Bags)	
	MOUND CLAY	Finishing Clay applied over Field Bricks	\$15.99	
			40# Bag: \$14.99 for Full Pallet (54 Bags)	
THE PARTY OF THE P	FIELD BRICKS	Red Clay Bricks (4"x8"x2") used around the pitcher's mound & batter's box	\$26.99	
			8 Bricks/Bag: \$25.99 for Full Pallet (40 Bags)	

CHECK OUT OUR SELECTION OF TURF SEEDS, PLAYGROUND MULCHES, & FERTILIZERS!

21355 TELEGRAPH ROAD SOUTHFIELD, MI 48033 P: 248-356-8660 F: 248-356-7653 www.mainslandscapesupply.com

1-888-89-MAINS

10/15/2021



BOULDERS & COBBLESTONE

MICHIGAN BOULDERS:

These rocks are glacially rounded Michgan fieldstones that range from 4 Inches to 4 Feet in Size. Most stones are tans, blues, creams, and greys. Customers can hand-pick specific sizes or buy them by the ton. Please review our boulder policies below.

Picture Product		Descrip	tion	Individua	lly Selected	Bulk Per Ton
		Size	4 - 8"	Per Rock	50+ RocksPer LB	1000+ Pounds
MICHIGA	IN	/g Weight per Rocks	8 Pounds	\$2.00	\$0.15	\$109.99
COBBLEST	A	vg Rocks per Ton	250 Rocks	You Pick	Per Visit	Scooped
(4 - 8") "Grapefruit to Coconut*		vg Rocks per 10 Lineal Ft	20 Rocks	Popula	ar for lining flowe	rbeds!!
		Size	8" - 12"	Per Rock	25+ RocksPer LB	1000+ Pounds
MICHIGA FIELDSTO	NE	/g Weight per Rocks	30 Lbs	\$4.00	\$0.17	\$129.99
BOULDER	RS A	vg Rocks per Ton	65 Rocks	•	Per Visit	Scooped
(8" - 12" "Bowling Ball to Volleyball"	,	vg Rocks per 10 Lineal Ft	12 Rocks		r low-profile gard	
		Size	12" - 18"	1-1999	2000+ Pounds	
MICHIGA FIELDSTO	Av	/g Weight per Rocks	160 Lbs	\$0.19		\$129.99
BOULDER	RS A	vg Rocks per Ton	12 Rocks			Scooped
(12" - 18 "Basketball to Beach Ball"	_	12" Weighs Ap 18" Weighs Ap		Great f	g walls!!	
		Size	18" - 24"	1-1999	Pounds	2000+ Pounds
MICHIGA FIELDSTO	/ \ v	/g Weight per Rocks	300 Lbs	\$0.23		\$139.99
BOULDER		vg Rocks per Ton	7 Rocks	•	ckedPer Visit	Scooped
"Beachball to Yoga Ball"	,	18" Weighs Ap 24" Weighs Ap		Great for pro	otecting your law	n from cars!!
WWW PYEXX		20" DI	. \A/ - : b	1-999	Pounds	2000+ Pounds
MICHIGA FIELDSTO	NE	36" Boulders ppoximately 15	J	N/A	N/A	\$159.99
BOULDER		48" Boulders	s Weigh			
(36" - 48	") Ap	Approximately 3000# - 5000#		Great for gard	den monuments &	& focal-points!!

7/15/2021

BOULDER POLICIES:

- * Boulders are difficult to estimate. All sizes, weights, and sales quotes are approximate.
- * Customers may be required to put a credit card on file for billing after boulders are selected and weighed.
- * Customers buying "You-Pick" boulders are doing so at their own risk. To prevent injuries, please wear appropriate gloves & shoes.
- * To prevent mistakes, customers may be required to visit our Southfield store to select boulders for your specific project.
- * Please be patient when picking up boulders and scheduling deliveries. Boulders take longer to select and load than other products.
- * Boulders take time to select. Please arrive at our yard AT LEAST 1 HOUR before Closing Time if you'd like to pickup boulders.
- * Dumping boulders WILL CAUSE DAMAGE. We recommend dumping in a "soft" area rather than on hard pavement.
- * To prevent damage during dumping, larger boulders may REQUIRE a forklift delivery.
- * For safety & insurance reasons, **WE DO NOT INSTALL BOULDERS**. If we deliver boulders with a Forklift, we will gladly place them as close to the area as our machine can fit, however, we are a delivery service, not an installation service.

21355 TELEGRAPH ROAD SOUTHFIELD, MI 48033 P: 248-356-8660 F: 248-356-7653 www.mainslandscapesupply.com



WALLSTONE & FLAGSTONE

** ALL FLAGSTONE ORDERS UNDER 1000# WILL BE CHARGED BY THE POUND **

Walls	stone	Desci	ription	Pound	Sold by the Ton (2000#)
	CANADIEN CARAMEL	Weight per Pallet	4000# (2 Tons)		
	GUILLOTINED	Thickness	7"	\$0.39	\$389.00
	DRYWALL	Face Ft per Ton	20 Face Feet	V OICC	Ψ303.00
The state of the s	DITWALL	Color / Description	Tan/Cream/Grey	\$778 /Ton	
		Weight per Pallet	3000# (1.5 Tons)		
	COLONIAL	Thickness	1/2" - 6"	¢0.22	¢240 00
	WALLSTONE	Face Ft per Ton	20 Face Feet	\$0.32	\$319.00
	(AVAILABLE 1-3" or 3-6")	Color / Description	Blue, Green or Lilac	\$638 /Ton	
	WESTERN	Weight per Pallet	3000# (1.5 Tons)		
	MOUNTAIN	Thickness	1/2" - 6"	\$0.31	\$309.00
		Face Ft per Ton	20 Face Feet	φυ. 5 i	φ303.00
	WALLSTONE	Color / Description	Brown/Tan/Rose	\$618 /Ton	
A Comment		Weight per Pallet	3000# (1.5 Tons)		
	TUMBLED BLUE	Thickness	2" - 4"	\$0.35	\$349.00
	STONE	Face Ft per Ton	20 Face Feet	φυ.33	φ3 4 3.00
	(SELECT, FULL COLOR)	Color / Description	Tumbled Blue/Full	\$698 /Ton	

** FACE FEET COVERAGE BASED ON 12" THICK WALL...FULL PALLETS WILL HAVE CRUMBS **

Irregula	ar Flagstone	Descr	iption	Pound	Sold by the Ton (2000#)
1 Phones		Weight per Pallet	4000# (2 Tons)		
	CANADIEN CARAMEL	Thickness	2" - 3"	\$0.40	\$399.00
XX	FLAGSTONE	Square Ft per Ton	75 SqFt	φυ.40	\$399.00
		Color / Description	Tan/Cream/Grey	\$798 /Ton	
AFEX		Weight per Pallet	5000# (2.5 Tons)		
	CANADIEN	Thickness	1 1/2" - 2"	\$0.55	\$549.00
	FLAGSTONE	Square Ft per Ton	75 - 100 SqFt	φυ.55	Ф 349.00
	(PREMIUM/SMOOTH)	Color / Description	Grey/Charcoal/Buff	\$1,098 /Ton	
Mark I		Weight per Pallet	3000# (1.5 Tons)		
	PENNSYLVANIA	Thickness	1 1/4" - 2"	\$0.47	\$469.00
	FLAGSTONE	Square Ft per Ton	75 - 100 SqFt	φυ.4 <i>1</i>	Φ409.00
	(FULL COLOR)	Color / Description	Green/Full Color	\$938 /Ton	
		Weight per Pallet	3000# (1.5 Tons)		
	PENNSYLVANIA	Thickness	1 1/4" - 2"	\$0.49	\$489.00
Sale of the sale o	FLAGSTONE	Square Ft per Ton	75 - 100 SqFt	Ψυ. 49	φ + 03.00
	(LILAC COLOR)	Color / Description	Lilac	\$978 /Ton	

Dimensional Flagstone		Description		Sold by the Square Foot	
		Weight per Pallet	Varies	Loose	Full Pallets
	PENNSYLVANIA CUT	Thickness	1 1/2" Nominal	\$10.99	\$9.99
	FULL COLOR	Available Sizes	1'x1' 1'x2' 2'x2'	φ10.33	Φ9.99
	(NATURAL CLEFT)	Color / Description	Green/Full Color		
		Weight per Pallet	Varies	Loose	Full Pallets
	PENNSYLVANIA CUT	Thickness	1 1/2" Nominal	\$11.99	\$10.99
	TRUE BLUE	Available Sizes	1'x1' 1'x2' 2'x2'	φιι.33	\$10.33
	(NATURAL CLEFT)	Color / Description	Blue		

** THERMAL FINISH CUT STONE AVAILABLE FOR SPECIAL ORDER...CALL FOR PRICING **

Belgi	Belgium Blocks		Description		Sold by the Blocks	
		Stones per Pallet	Varies	Each	100+ Blocks	
Salar Land	BELGIUM BLOCKS	Size	4" x 5" x 9"	\$10.99	\$9.99	
(1)	(WHITE, PINK, BLACK)	Description	Granite Blocks for Curbs	φ10.33	ФЭ.ЭЭ	
		Colors	White, Pink, Black			

21355 TELEGRAPH ROAD SOUTHFIELD, MI 48033 P: 248-356-8660 F: 248-356-7653 www.mainslandscapesupply.com

1-888-89-MAINS

Prices subject to change without notice



LEDGEROCK

CANADIEN CARAMEL LEDGEROCK

Product	Description	Specifications	Sold by the Ton	45 Ton Direct Shipment
WALL MATERIAL (9-12" THICK)	These beautiful limestone outcroppings are fantastic for retaining walls, seawalls, steps, and hillside accent pieces. They have a variety of earthtones that	Weighs 165 Pounds per Cubic FtMost	\$169.00	\$139.00
STEP MATERIAL (6-8" THICK)	include greys, tans, creams & chocolates. We offer this stone for pickup, delivery, or direct-shipment throughout the entire State of Michigan.	SIZEU SIADS	\$229.00	\$199.00











- ** This is a naturally quarried product...Color & Texture variations will occur in natural stone
- ** Direct Shipment prices based on delivery to Macomb, Oakland & Wayne Counties. Call for pricing on delivery to other regions
- ** Customer must unload truck within 2 hours...Anything over 2 Hours will be charged at \$200/hour
- ** Direct Shipments must be pre-paid before dispatching...please allow 3-5 business days for delivery

7/15/2021

21355 TELEGRAPH ROAD SOUTHFIELD, MI 48033 P: 248-356-8660 F: 248-356-7653 www.mainslandscapesupply.com



PAVER ACCESSORIES

Picture	Product	Description		1 Gallon	5 Gallon
MACSEAL -935	AVER SEALER	A High-Gloss, Oil-Based sealer that enhanc protects against stains, and protects pave crumbling. Please read instructions be Available Sizes	\$38.99	\$169.99	
		Vulono is used strip provious levers of spell	ant from brioks and	1 G	allon
Xylon Xylene	XYLENE STRIPPER	Xylene is used strip previous layers of seal concrete. Please read instructions be Available Sizes			9.99
Annual (ACM) Proping States	(MAC-SEAL)	Coverage per GallonApproximat	tely 125 sqft		
Picture	Product	Description		Each	Case (12)
A Collinson	CONSTRUCTION ADHESIVE	Use this construction adhesive to lock brick an product has amazing strength, is weather-p	•	\$6.99	\$67.99
•	(SRW10.5 OZ)	Coverage per 10.5 oz Tube 15 lineal ft a	at a 3/8" wide bead		
E Colling No.	CONSTRUCTION ADHESIVE		Use this construction adhesive to lock brick and block together. This product has amazing strength, is weather-proof, & sets quickly.		
	(SRW29 OZ)	Coverage per 29 ozTube 42 lineal ft a	Coverage per 29 ozTube 42 lineal ft at a 3/8" wide bead		
		Description Colors			
Picture	Product	Description	Colors	50# Bag	Pallet (56 Bags)
Picture Powerum Pow	Product PowerLoc Sand, Lt Commercial (QUIKRETE50#)	Description Once PowerLoc™ Jointing Sand is swept into the paver joints and dampened with a water mist it hardens, locking pavers into place	Colors Tan	50# Bag \$20.99	Pallet (56 Bags) \$19.99
Picture Discussion of the control o	PowerLoc Sand, Lt Commercial	Once PowerLoc™ Jointing Sand is swept into the paver joints and dampened with a water mist it hardens, locking pavers into place 10NESAND polymeric sand is a specially			\$19.99
Picture	PowerLoc Sand, Lt Commercial (QUIKRETE50#)	Once PowerLoc™ Jointing Sand is swept into the paver joints and dampened with a water mist it hardens, locking pavers into place 10NESAND polymeric sand is a specially formulated, high-performance mix of calibrated sands, polymers, and binding agents designed to fill	Tan	\$20.99	
POWERUCE LAND	PowerLoc Sand, Lt Commercial	Once PowerLoc™ Jointing Sand is swept into the paver joints and dampened with a water mist it hardens, locking pavers into place 10NESAND polymeric sand is a specially formulated, high-performance mix of calibrated sands, polymers, and binding agents designed to fill and firmly bind paver joints. 10neSand's superior performance and durability is ideal for all newly	Tan Colors	\$20.99	\$19.99 Pallet (63 Bags)
POWERUCE LAND	PowerLoc Sand, Lt Commercial (QUIKRETE50#)	Once PowerLoc™ Jointing Sand is swept into the paver joints and dampened with a water mist it hardens, locking pavers into place 1ONESAND polymeric sand is a specially formulated, high-performance mix of calibrated sands, polymers, and binding agents designed to fill and firmly bind paver joints. 1OneSand's superior performance and durability is ideal for all newly installed pavers or slabs, as well as paver joint replacement on existing walkways, patios or even sloped driveways. 1OneSand remains stable and just	Colors Canvas Beige Granite Grey	\$20.99 Bag \$30.99	\$19.99 Pallet (63 Bags) \$29.99
POWERUCE LAND	PowerLoc Sand, Lt Commercial (QUIKRETE50#) One-Sand Polysand, Heavy	Once PowerLoc™ Jointing Sand is swept into the paver joints and dampened with a water mist it hardens, locking pavers into place 10NESAND polymeric sand is a specially formulated, high-performance mix of calibrated sands, polymers, and binding agents designed to fill and firmly bind paver joints. 10neSand's superior performance and durability is ideal for all newly installed pavers or slabs, as well as paver joint replacement on existing walkways, patios or even	Colors Canvas Beige Granite Grey	\$20.99 Bag \$30.99 \$31.99	\$19.99 Pallet (63 Bags) \$29.99 \$30.99
POWERUCE LAND	PowerLoc Sand, Lt Commercial (QUIKRETE50#)	Once PowerLoc™ Jointing Sand is swept into the paver joints and dampened with a water mist it hardens, locking pavers into place 10NESAND polymeric sand is a specially formulated, high-performance mix of calibrated sands, polymers, and binding agents designed to fill and firmly bind paver joints. 10neSand's superior performance and durability is ideal for all newly installed pavers or slabs, as well as paver joint replacement on existing walkways, patios or even sloped driveways. 10neSand remains stable and just flexible enough, maintaining its durability and	Colors Canvas Beige Granite Grey Absolute Black	\$20.99 Bag \$30.99 \$31.99 \$36.99	\$19.99 Pallet (63 Bags) \$29.99 \$30.99 \$35.99
DOMER CO.	PowerLoc Sand, Lt Commercial (QUIKRETE50#) One-Sand Polysand, Heavy	Once PowerLoc™ Jointing Sand is swept into the paver joints and dampened with a water mist it hardens, locking pavers into place 10NESAND polymeric sand is a specially formulated, high-performance mix of calibrated sands, polymers, and binding agents designed to fill and firmly bind paver joints. 10neSand's superior performance and durability is ideal for all newly installed pavers or slabs, as well as paver joint replacement on existing walkways, patios or even sloped driveways. 10neSand remains stable and just flexible enough, maintaining its durability and flexibility in the most extreme weather conditions	Colors Canvas Beige Granite Grey Absolute Black Urban White	\$20.99 Bag \$30.99 \$31.99 \$36.99 \$36.99	\$19.99 Pallet (63 Bags) \$29.99 \$30.99 \$35.99 \$35.99

7/15/2021

21355 TELEGRAPH ROAD SOUTHFIELD, MI 48033 P: 248-356-8660 F: 248-356-7653 www.mainslandscapesupply.com



CLASSIC PAVERS





Northern



Timberwood



Greyfield

SPECIAL ORDER COLORS



Charcoal

Product	Sizes	Packaging	Layer	Full Pallets	6+ Pallets
	4" x 8"	SqFt/Pallet 106 sqft (477 Full 18 Half) SqFt/Layer 11.8 sqft (53 Full2 Half) Layers/Pallet9 layers per pallet	\$4.24 per SqFt	\$3.19 per SqFt	\$3.03 per SqFt
60mm Thick	4.5 Bricks/SqFt	Pallet Weight 2900 Pounds	\$50.06 /layer	\$338.14 /pallet	\$321.23 /pallet

10/15/2021

21355 TELEGRAPH ROAD **SOUTHFIELD, MI 48033** P: 248-356-8660 F: 248-356-7653 www.mainslandscapesupply.com



COLONNADE PAVERS (60mm)



STOCKED COLORS







Greyfield

Sandalwood

Timberwood

SPECIAL ORDER COLORS





Silversand

Onyx (6x9 Only)

10/15/2021

Product	Sizes	Packaging	Layer	Full Pallets	6+ Pallets
	Square	SqFt/Pallet104 sqft (360 Sq, 144 Sml)		¢4 c0	¢
	6" x 6"	SqFt/Strap 11.56 sqft (40 Sq, 16 Sml)	\$6.24	\$4.69	\$4.46
	Small Rect	Layers/Pallet 9 Layers per pallet	per SqFt	per SqFt	per SqFt
	3" x 6"	Pallet Weight2925 Pounds	\$72.11 /layer	\$487.76 /pallet	\$463.37 /pallet
		SqFt/Pallet105 sqft (288 Bricks)		¢4.60	¢
	Lrg Rect	SqFt/Strap 11.67 sqft (32 Bricks)	\$6.24	\$4.69	\$4.46
	6" x 9"	Layers/Pallet 9 Layers per pallet	per SqFt	per SqFt	per SqFt
		Pallet Weight2826 Pounds	\$72.79 /layer	\$492.45 /pallet	\$467.83 /pallet
	Jumbo Sq	SqFt/Pallet98 sqft (180 Bricks)		¢4.60	¢
	9" x 9"	SqFt/Strap 10.9 sqft (20 Bricks)	NA	\$4.69	\$4.46
	9 x 9	Layers/Pallet 9 Layers per pallet	per SqFt	per SqFt	per SqFt
	(Special Order)	Pallet Weight2750 Pounds	Pallets Only	\$459.62 /pallet	\$501.24 /pallet
	Jumbo Rect	SqFt/Pallet104 sqft (144 Bricks)		¢4.60	¢
	9" x 12"	SqFt/Strap 11.56 sqft (16 Bricks)	NA	\$4.69	\$4.46
	9 X 12	Layers/Pallet 9 Layers per pallet	per SqFt	per SqFt	per SqFt
60mm Thick	(Special Order)	Pallet Weight 2936 Pounds	Pallets Only	\$487.76 /pallet	\$463.37 /pallet

21355 TELEGRAPH ROAD SOUTHFIELD, MI 48033 P: 248-356-8660 F: 248-356-7653 www.mainslandscapesupply.com

^{**}Special order colors: Full pallets only, delivery only, pre-paid only, allow 3-5 business days

^{**}No returns



NUEVA SLAB (50mm)



STOCKED COLORS









Champagne

Marble Grey

Milano

Onyx (8x16 Only)

SPECIAL ORDER COLORS

Chestnut

10/15/2021

Product	Sizes	Packaging	Layer	Full Pallets	8+ Pallets
	Lrg Rect	SqFt/Pallet129.2 sqft (20 Lrg, 30 Sq, 30 Sml)			
	16" x 24" Square	SqFt/Layer12.9 sqft (2 Lrg, 3 Sq, 3 Sml)	\$7.83	\$5.89	\$5.60
	16" x 16" Small Rect	Layers/Pallet 10 Layers per pallet	per SqFt	per SqFt	per SqFt
	8" x 16"	Pallet Weight3036 Pounds	\$101.05 /layer	\$760.99 /pallet	\$722.94 /pallet
		SqFt/Pallet129.2 sqft (150 Sml Rect)			
	Small Rect 8" x 16"	SqFt/Layer12.9 sqft (15 Sml)	\$7.83	\$5.89	\$5.60
		Layers/Pallet10 Layers per pallet	per SqFt	per SqFt	per SqFt
50mm Thick		Pallet Weight3025 Pounds	\$101.05 /layer	\$760.99 /pallet	\$722.94 /pallet

21355 TELEGRAPH ROAD SOUTHFIELD, MI 48033 P: 248-356-8660 F: 248-356-7653 www.mainslandscapesupply.com



RIALTO SLAB (50mm)



STOCKED COLORS









Champagne

Marble Grey

Milano

Onyx (8x16 Only)

SPECIAL ORDER COLORS



Mackinaw

10/15/2021

Product	Sizes	Packaging	Layer	Full Pallets	8+ Pallets
	Lrg Rect	SqFt/Pallet129.2 sqft (20 Lrg, 30 Sq, 30 Sml)			_
	16" x 24" Square	SqFt/Layer12.9 sqft (2 Lrg, 3 Sq, 3 Sml)	\$7.83	\$5.89	\$5.60
	16" x 16" Small Rect	Layers/Pallet 10 Layers per pallet	per SqFt	per SqFt	per SqFt
	8" x 16"	Pallet Weight3063 Pounds	\$101.05 /layer	\$760.99 /pallet	\$722.94 /pallet
		SqFt/Pallet129.2 sqft (150 Sml Rect)			
	Small Rect 8" x 16"	SqFt/Layer12.9 sqft (15 Sml)	\$7.83	\$5.89	\$5.60
		Layers/Pallet10 Layers per pallet	per SqFt	per SqFt	per SqFt
		Pallet Weight3025 Pounds	\$101.05 /layer	\$760.99 /pallet	\$722.94 /pallet
	Lrg Rect	SqFt/Pallet129.2 sqft (50 Lrg)			
	16" x 24"	SqFt/Layer12.9 sqft (5 Lrg)	NA	\$5.89	\$5.60
		Layers/Pallet 10 Layers per pallet	per SqFt	per SqFt	per SqFt
50mm Thick	(Special Order)	Pallet Weight3076 Pounds		\$760.99 /pallet	\$722.94 /pallet

21355 TELEGRAPH ROAD SOUTHFIELD, MI 48033 P: 248-356-8660 F: 248-356-7653 www.mainslandscapesupply.com



OAKS PAVERS...SPECIAL ORDER (pg 1)

NUEVA XL SLAB (60mm)



\$6.19 /sqft 24x36: 116.3 SqFt/Pallet

RIDGEFIELD PLUS (70mm)



/sqft 3-Piece: \$5.19 93 SqFt/Pallet

CENTURION PAVER (70mm)



90 SqFt/Pallet Dbl Jumb: 90 SqFt/Pallet Quad: 90 SqFt/Pallet Jumbo: 105.6 SqFt/Pallet

/sqft Standard: \$5.99 97 SqFt/Pallet

MOLINA SLAB (60mm)



93 SqFt/Pallet \$6.29 /sqft 93 SqFt/Pallet

RIDGEFIELD SMOOTH (70mm)



3-Piece: 93 SqFt/Pallet \$5.19 /sqft 104 SqFt/Pallet 8x12:

(100mm)**ETERNA**



64 SqFt/Pallet 100X300: 57 SqFt/Pallet 100X400: 62 SqFt/Pallet 200X600: /saft 64.6 SqFt/Pallet





THESE PAVERS ARE AVAILABLE FOR DELIVERY ONLY. ALL SPECIAL ORDERS MUST BE PRE-PAID, ARE NON-REFUNDABLE, COME IN FULL-PALLETS ONLY, AND ARE GENERALLY DELIVERED IN 5-10 BUSINESS DAYS.

21355 TELEGRAPH ROAD SOUTHFIELD, MI 48033 248-356-8660 F: 248-356-765 ww.mainslandscapesupply.co

\$12.99

OAKS PAVERS...SPECIAL ORDER (pg 2)

RIALTO (80mm)



77.5 SqFt/Pallet \$6.99 /sqft 3-Piece: 77.5 SqFt/Pallet

MONTEREY SLAB (50mm)



Sml Rect: 103.3 SqFt/Pallet Lrg Rect: 103.3 SqFt/Pallet \$5.99 /sqft 3-Piece 129.2 SqFt/Pallet

PRESIDIO (80mm)



Rect: 54.6 SqFt/Pallet \$7.79 /sqft 6-Piece: 65.3 SqFt/Pallet

MARKET (80mm)



\$8.99 /sqft 21355 TELEGRAPH ROAD **SOUTHFIELD, MI 48033**

248-356-8660 F: 248-356-765 ww.mainslandscapesupply.co

NUEVA PAVER (80mm)



/sqft Sml Rect: 77.5 SqFt/Pallet \$7.49 77.5 SqFt/Pallet

VILLANOVA (80mm)



76.5 SqFt/Pallet /sqft \$7.59 Rect: 76.5 SqFt/Pallet

MOLINA (80mm)



69.8 SqFt/Pallet 6x12: 69.8 SqFt/Pallet 12x24: \$8.79 /sqft 69.8 SqFt/Pallet

AVENUE SERIES (80mm)



4x8: 71 SqFt/Pallet 78 SqFt/Pallet 8x8: 8x12: 77.5 SqFt/Pallet 12x12: 70 SqFt/Pallet

\$5.99 /sqft

70 SqFt/Pallet

93 SqFt/Pallet



OAKS PAVERS...SPECIAL ORDER (pg 3)

COPINGS





PERMEABLE PAVERS









21355 TELEGRAPH ROAD SOUTHFIELD, MI 48033 : 248-356-8660 F: 248-356-765 ww.mainslandscapesupply.co



LAREDO WALL









STOCKED COLORS









Chartan

Greystone

Sandalwood

Onyx

SPECIAL ORDER COLORS



Champagne


Product	Size	Packaging	Each	Full Pallet	6+ Pallet
	4" x 12" x 8" Nominal	Units/ Pallet	\$4.09 per piece	\$3.99 per piece \$383.04 /pallet	\$3.84 per piece \$368.64 /pallet
	Wyevale	24"x24"x3"150#Natural Color		\$139.9	9
	Pillar Caps	28"x28"x3"210#Natural Color		\$159.9	9

4/1/2021

21355 TELEGRAPH ROAD SOUTHFIELD, MI 48033 P: 248-356-8660 F: 248-356-7653 www.mainslandscapesupply.com

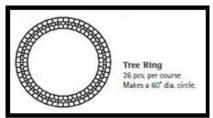


MODECO ONE WALL









STOCKED COLORS









Chartan Greystone Sandstone Onyx

Product	Size	Packaging	Each	Full Pallet	6+ Pallet
		Units/ Pallet180 pieces per pallet			
The state of the s	7.25"Wx3.5"Tx 7.25"D	Weight/ PieceApprox 12.2 pounds each Pallet Weight2196 Pounds Exposed Face Area1/6 Sq Face Ft	\$3.09 per piece	\$2.99 per piece	\$2.84 per piece
		, , , , , , , , ,		\$538.20 /palle	et \$511.20 /pallet

4/1/2021

21355 TELEGRAPH ROAD SOUTHFIELD, MI 48033 P: 248-356-8660 F: 248-356-7653 www.mainslandscapesupply.com



ORTANA WALL



STOCKED COLORS







Desert

Greyfield

Sandalwood

SPECIAL ORDER COLORS





Mountain

Timberwood

Product	Size	Packaging	Each	Full Pallet	6+ Pallets
	Tapered Unit 8"Wx6"Tx12"D	Units/ Pallet	\$5.99 per piece	\$5.89 per piece \$0.00 /pallet	\$5.74 \$353.40 /pallet
	Standard Unit 8"Wx6"Tx12"D Special Order	Units/ Pallet	\$5.99 per piece	\$5.89 per piece \$0.00 /pallet	\$5.74 \$353.40 /pallet
	90* Corner 12"Wx6"Tx8"D	Units/ Pallet	\$6.69 per piece	\$6.59 per piece \$0.00 /pallet	\$6.44 \$158.16 /pallet
	2ft Coping 24"Wx3"Tx12"D Special Order	Units/ Pallet	\$8.79 per piece	\$8.69 per piece \$0.00 /pallet	\$8.54 \$417.12 /pallet
And the second	1ft Coping 12"Wx3"Tx12"D	Units/ Pallet	\$4.89 per piece	\$4.79 per piece \$0.00 /pallet	\$4.64 \$344.88 /pallet

21355 TELEGRAPH ROAD SOUTHFIELD, MI 48033 P: 248-356-8660 F: 248-356-7653 www.mainslandscapesupply.com

^{**}Special order colors: Full pallets only, delivery only, pre-paid only, allow 3-5 business days

^{**}Measurements are approximate, not actual



MODAN WALL



SPECIAL ORDER COLORS



Champagne



Cloudburst



Marble Grey



Twilight

	.v.a. s	ic dicy			
Product	Size	Paci	caging	Full Pallet	6+ Pallets
	26"Wx4.3"Tx8.6"D				
660 Unit	80 Pounds				
	21.6"Wx4.3"Tx8.6"D	Layer Packaging	Pallet Packaging		
550 Unit	67 Pounds	SqFt per Layer 9.4 SqFt Linear Ft per Layer 26 LinFt	SqFt per Pallet 28.1 SqFt Linear Ft per Pallet78 LinFt	\$16.19	\$14.57
		Pieces per Layer4 of Each Size	Pieces per Pallet12 of Each Size	per SqFt \$454.94 /pallet	per SqFt \$409.45 /pallet
440 Unit	53 Pounds	Weight per Layer 961 Pounds Layers per Pallet3 Layers	Weight per Pallet 2884 Pounds		
	13"Wx4.3"Tx8.6"D				
330 Unit	40 Pounds				
		Layer Packaging	Pallet Packaging		
_	17.3"Wx4.3"Tx8.6"D	SqFt per Layer8.3 SqFt	SqFt per Pallet 25 SqFt	\$7.69	\$6.92
		Linear Ft per Layer 23 LinFt	Linear Ft per Pallet 69.3 LinFt	Each	Each
	53 Pounds	Pieces per Layer16 Pieces	Pieces per Pallet48 Pieces	\$369.12 /pallet	\$332.21 /pallet
Linear Unit		Weight per Layer 848 Pounds	Weight per Pallet 2544 Pounds		
Linear Unit		Layers per Pallet3 Layers			

21355 TELEGRAPH ROAD SOUTHFIELD, MI 48033 P: 248-356-8660 F: 248-356-7653
www.mainslandscapesupply.com
"Special order colors: Full pallets only, delivery only, pre-paid only, allow 3-5 business days
**No returns

4/1/2021



NUEVA 150 WALL



SPECIAL ORDER COLORS







Champagne

Marble Grey

Onyx (Coping Only)

Product	Size	Pacl	kaging	Full Pallet	6+ Pallets
16" Unit 20" Unit 20" End Unit	15.75"Wx5.91"Tx11.8"D 72 Pounds 19.7"Wx5.91"Tx11.8"D		Pallet Packaging SqFt per Pallet 26 SqFt Linear Ft per Pallet 52.5 LinFt Pieces per Pallet 8 of Each Size Weight per Pallet 2832 Pounds	\$16.89 per SqFt \$439.14 /pallet	\$15.20 per SqFt \$395.23 /pallet
24" Unit	100 Pounds				
Coping Unit	23.6"Wx3"Tx13.4"D 78 Pounds	Layer Packaging SqFt per Layer1.5 SqFt Linear Ft per Layer5.9 LinFt Pieces per Layer2 Unit / 1 End Weight per Layer234 Pounds	Pallet Packaging SqFt per Pallet 12 SqFt Linear Ft per Pallet 47.2 LinFt Pieces per Pallet 16 Unit / 8 End Weight per Pallet 1872 Pounds	\$9.99 Each \$239.76 /pallet	\$8.99 Each \$215.78 /pallet
Coping End		Layers per Pallet8 Layers	Troight por Fallot 1072 Fourids		

21355 TELEGRAPH ROAD SOUTHFIELD, MI 48033 P: 248-356-8660 F: 248-356-7653 www.mainslandscapesupply.com



NUEVA 75 WALL



SPECIAL ORDER COLORS







Marble Grey



Onyx (Coping Only)

Product	Size	Pack	caging	Full Pallet	6+ Pallets
16" Unit 20" Unit 20" End Unit 24" Unit	19.7"Wx2.95"Tx11.8"D	Layer Packaging SqFt per Layer3.25 SqFt Linear Ft per Layer 13 LinFt Pieces per Layer2 of Each Size Weight per Layer 700 Pounds Layers per Pallet 6 Layers	Pallet Packaging SqFt per Pallet 19.5 SqFt Linear Ft per Pallet 78 LinFt Pieces per Pallet 12 of Each Size Weight per Pallet 2589 Pounds	\$16.89 per SqFt \$329.36 /pallet	\$15.20 per SqFt \$296.42 /pallet
Coping Unit Coping End	23.6"Wx3"Tx13.4"D 78 Pounds	Layer Packaging SqFt per Layer 1.5 SqFt Linear Ft per Layer 5.9 LinFt Pieces per Layer 2 Unit / 1 End Weight per Layer 234 Pounds Layers per Pallet 8 Layers	Pallet Packaging SqFt per Pallet 12 SqFt Linear Ft per Pallet47.2 LinFt Pieces per Pallet 16 Unit / 8 End Weight per Pallet 1872 Pounds	\$9.99 Each \$239.76 /pallet	\$8.99 Each \$215.78 /pallet

21355 TELEGRAPH ROAD SOUTHFIELD, MI 48033 P: 248-356-8660 F: 248-356-7653 www.mainslandscapesupply.com

^{**}Special order colors: Full pallets only, delivery only, pre-paid only, allow 3-5 business days
**No returns



ARIA STEP



STOCKED COLORS



Champagne (Textured)



Greyfield (Textured)



Milano (Textured)

SPECIAL ORDER COLORS



Champagne (Smooth)



Greyfield (Smooth)



Milano (Smooth)

Product	Size	Packaging	Each
Textured	48"Lx6.5"Tx 15.75D Nominal	Units/ Pallet	\$89.99 per piece
Smooth (Special Order)	48"Lx6.5"Tx 15.75D Nominal	Units/ Pallet	\$99.99 per piece

4/1/2021

21355 TELEGRAPH ROAD SOUTHFIELD, MI 48033 P: 248-356-8660 F: 248-356-7653 www.mainslandscapesupply.com 1-888-89-MAINS

*Special order colors: Full pallets only, delivery only, pre-paid only, allow 3-5 business days

**No returns



FRONTERRA CURB







STOCKED COLORS



Chartan

SPECIAL ORDER COLORS





Greystone Onyx

Product	Size	Packaging	Each	Full Pallet	6+ Pallets
1:		Units/ Pallet108 pieces per pallet			
	15L" x 4"W" x 6"T	Weight/ PieceApprox 27.3 pounds each	\$5.99	\$5.89	\$5.74
	Nominal	Pallet Weight2946 Pounds	per piece	per piece	per piece
		Exposed Face Area1.22 Linear Ft		\$636.12 /pallet	\$619.92 /pallet

4/1/2021

21355 TELEGRAPH ROAD
SOUTHFIELD, MI 48033
P: 248-356-8660 F: 248-356-7653
www.mainslandscapesupply.com
"Special order colors: Full pallets only, delivery only, pre-paid only, allow 3-5 business days



WALLS & STEPS



Picture	Wall Product	Description	Per Block	Full Pallet
	GARDEN	Size	\$2.99	\$2.84
Gray, Gray/Char, Tan, Tan/Cl	nar, Red, Red/Char			\$318.14 /pallet
	CINDER BLOCK (LARGE)	Size8"W x 8"H x 16"L Units per Pallet72 Units	\$1.99	\$1.89 \$136.12 /pallet



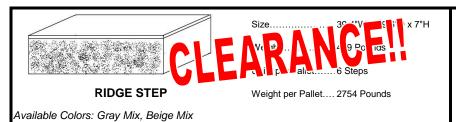
Picture	Product	Description	Price
	3 FOOT STEP	Size 36"W x 7"H Weight 170#	\$59.99
	4 FOOT STEP	Size	\$76.99
	2-STEP RISER	Used to build-up 2 steps	\$16.99 per Pair
	3-STEP RISER	Used to build-up 3 steps	\$25.99 per Pair
	SPLASH BLOCK	Size 4"H x 10"W x 32"L	\$14.99

7/15/2021



BESTWAY PATIO STONES

Picture	Product	Description	Per Piece	Full Pallet
1187 11 2118		Size 24"W x 24"L x 1.75"H		
	FLAGSTONE	SqFt per Stone 4 SqFt		
1 3 11 89	PATTERN	Weight75 Pounds	\$9.99	\$9.49
Man Lit	24" x 24"	Units per Pallet25 Stones		
the first of the state of the s		Weight per Pallet 1875 Pounds		
Available Colors: Natural Gr	ay, Sahara Blend, Cl	harcoal		\$249.75 /pallet
		Size 24"W x 24"L x 1.75"H		
	BASKETWEAV	E SqFt per Stone4 SqFt		
	PATTERN	Weight75 Pounds	\$9.99	\$9.49
	24" x 24"	Units per Pallet25 Stones		
		Weight per Pallet 1875 Pounds		
Available Colors: White				\$249.75 /pallet
		Size 24"W x 24"L x 1.75"H		
	STANDARD	SqFt per Stone4 SqFt		
	PRESS	Weight75 Pounds	\$9.99	\$9.49
	24" x 24"	Units per Pallet23 Stones		
		Weight per Pallet 1725 Pounds		
Available Colors: Natural Gr	ray, Charcoal, Red			\$229.77 /pallet



WAS... \$69.99 NOW!! **\$45.00**

7/15/2021



21355 TELEGRAPH ROAD SOUTHFIELD, MI 48033 P: 248-356-8660 F: 248-356-7653 www.mainslandscapesupply.com

MAIN'S LANDSCAPE SUPPLY

CEMENT PRODUCTS

Picture	Product	Description		Bag	Pallet (40 Bag)
Portland	Portland Cement Type 1	Portland Cement is an all-purpose material used in virtually all forms of construction. Type 1-A has an additive that makes it perform better in freezing conditions.		\$17.99	\$16.99
III market and a second	(Lafarge94#)	Mixture: 1:2:3 Cement to Sand to Gravel			
Type N motor own	Mortar Type N (Lafarge70#)	Type N mortar is a general-purportal provides good workability and se commonly used in interior walls, about walls under normal loading condition **Mixture: 1:3 Mortar to**	rviceability. It is ove-grade exterior as, and in veneers.	\$16.99	\$15.99
				Bag	Pallet (45 Bag)
Type M Butst seems	Mortar Type M	Type M is a high-strength mortar that may be considered for load bearing or demanding freeze-thaw applications.		\$17.99	\$16.99
00000 10000 10000 10000 10000 10000 10000 10000 10000 10000 10000 10000 10000 10000 10000 10000 10000 10000 10000 10000 10000 10000 10000 10000 10000 10000 10000 10000 10000 10000 10000 10000 10000 10000 10000 10000 10000 10000 10000 10000 10000 10000 10000 10000 10000 10000 10000 10000 10000 10000 10000 10000 10000 10000 10000 10000 10000 10000 10000 10000 10000 10000 10000 100000 10000 10000 10000 10000 10000 10000 10000 10000 10000 10000 10000 10000 10000 10000 10000 10000 10000 10000 10000 10000 10000 10000 10000 10000 10000 10000 10000 10000 10000 10000 10000 10000 10000 10000 10000 10000 10000 10000 10000 10000 10000 10000 10000 10000 10000 10000 10000 10000 10000 10000 10000 10000 10000 10000 10000 10000 10000 10000 10000 10000 10000 10000 10000 10000 10000 10000 10000 10000 10000 10000 10000 10000 10000 10000 10000 10000 10000 10000 10000 10000 10000 10000 10000 10000 10000 10000 10000 10000 10000 10000 10000 10000 10000 10000 10000 10000 10000 10000 10000 10000 10000 10000 10000 10000 10000 10000 10000 10000 10000 10000 10000 10000 10000 10000 10000 10000 10000 10000 10000 10000 10000 10000 10000 10000 10000 10000 10000 10000 10000 10000 10000 10000 10000 10000 10000 10000 10000 10000 10000 10000 10000 10000 10000 10000 10000 10000 10000 10000 10000 10000 10000 10000 10000 10000 10000 10000 10000 10000 10000 10000 10000 10000 10000 10000 10000 10000 10000 10000 10000 10000 10000 10000 10000 10000 10000 10000 10000 10000 10000 10000 10000 10000 10000 10000 10000 10000 10000 10000 10000 10000 10000 10000 10000 10000 10000 10000 10000 10000 10000 10000 10000 10000 10000 10000 10000 10000 10000 10000 10000 10000 10000 10000 10000 10000 10000 10000 10000 10000 10000 10000 10000 10000 10000 10000 10000 10000 10000 10000 10000 10000 10000 10000 10000 10000 10000 10000 10000 10000 10000 10000 10000 10000 10000 10000 10000 10000 10000 10000 10000 10000 10000 10000 10000 10000 10000 10000 10000 10000 10000 10000 10000 10000 10000 10000 10000 10000 10000 10000 10000 10000 10000 10000 10000 10000 10000 10000 10000	(Lafarge70#)	Mixture: 1:3 Mortar to	Sand		
CONCERT MIX CONCERT MIX SEND OF CONCERT MIX AND A CONCERT MIX MAY NOT BE USE THE RESTREET MIX AND A CONCERT MIX MAY NOT BE USE THE RESTREET MIX AND A CONCERT MIX MAY NOT BE USE THE RESTREET MIX AND A CONCERT MIX MAY NOT BE USE THE RESTREET MIX MAY NOT BE	Ready Mix Concrete (Quikrete80#)	The original 4000 psi average compressive strength blend of portland cement, sand, and gravel or stone. Just add water. Use for any general concrete work.		\$6.99	\$5.99
				Bag	Pallet (63 Bag)
BLASSON PASSE WILLIAM STATES OF STA	Asphalt Patch Heavy-Comm (Quikrete50#)	Commercial GradeNo heati requiredUsed to repair p	•	\$21.99	\$20.99
GUINGETTE		Light CommercialFor Paver Joints up	Colors	Bag	Pallet (56 Bag)
POWER LAND	Powerloc Sand Light-Comm (Quikrete50#)	to 1/2"Mist with water after product has been thoroughly swept into paver jointscovers approximately 60-120sqft per bag depending on the width and depth of joints	Tan	\$20.99	\$19.99
		Heavy CommercialFor Paver Joints up	Colors	Bag	Pallet (63 Bag)
ONESAND	10ne Poly Sand	to 4"Mist with water after product has	Canvas Beige	\$30.99	\$29.99
STATE OF THE PROPERTY OF THE P	Heavy-Comm	been thoroughly swept into paver jointscovers approximately 60-120sqft	Granite Grey	\$31.99	\$30.99
STREET CONTROL OF THE PARTY OF		per bag depending on the width and	Absolute Black	\$36.99	\$35.99
\$1.04.500a4 or \$500.12 to	(Oaks50#)	depth of joints	Urban White	\$36.99	\$35.99

WE DELIVER FULL PALLETS TO JOBSITES!

7/15/2021

21355 TELEGRAPH ROAD SOUTHFIELD, MI 48033 P: 248-356-8660 F: 248-356-7653 www.mainslandscapesupply.com



EDGING

Picture	Description	Colors	Each	Case (5 Pc)
BLACK DIAMOND	Descrption			
CONTRACTOR EDGING	Length & Thickness 20' Long x 5 1/2" Tall			
	Available Colors Black	Black	\$19.99	\$18.99
	Stakes & Connectors per Piece 4 Stakes1 Connector	Didok	ψ13.33	ψ10.33
	Extra Stakes & Connectors\$1.29/Stake\$1.29/Tube Connector			
*	60, 90, 120 & Kits (4 Stakes+Tube) \$5.99/Stake Kit\$5.99/Corners			
			Includes	Stake Kit
DIAMOND PAVER EDGE	Descrption PVC, L-Shaped, Commercial Grade	Colors	Each	Case (10 Pc)
	Length & Thickness 8' Long x 1.75" Tall			
	Available ColorsBlack	Black	\$19.99	\$18.99
BBBBB	Stakes & Connectors per Piece 4 Spikes (10")Connectors N/A		Ψισισσ	Ψισισσ
	Extra Stakes & Connectors\$0.99 per SpikeConnectors N/A			
			Includes	4 Spikes
PERMALOC PRO-LINE	Descrption Aluminum, Light Commercial Grade	Colors	Each	Case (15 Pc)
f	Length & Thickness	Silver	\$19.99	\$18.99
	Available ColorsSilver (mill), Black, Bronze, Green	Black	\$22.99	\$21.99
	Stakes & Connectors per Piece 3 StakesConnectors N/A	Bronze	\$22.99	\$21.99
y	Extra Stakes & Connectors\$1.99 per StakeConnectors N/A	Green	\$22.99	\$21.99
			Includes	3 Stakes
PERMALOC CLEAN-LINE	Descrption Aluminum, Commercial Grade	Colors	Each	Case (15 Pc)
	Length & Thickness	Silver	\$22.99	\$21.99
	Available ColorsSilver (mill), Black, Bronze, Green	Black	\$25.99	\$24.99
	Stakes & Connectors per Piece 3 StakesConnectors N/A	Bronze	\$25.99	\$24.99
	Extra Stakes & Connectors\$1.99 per StakeConnectors N/A	Green	\$25.99	\$24.99
			Includes	3 Stakes
DURA EDGE STEEL	Descrption Steel, Commercial Grade	Colors	Each	Case (10 Pc)
1	Length & Thickness 10' Long4" Tall12 guage	Green	\$31.99	\$30.99
	Available Colors Green, Black (special order)	Black	\$31.99	\$30.99
	Stakes & Connectors per Piece 4 StakesConnectors N/A	Brown	\$31.99	\$30.99
	Extra Stakes & Connectors\$2.29 per StakeConnectors N/A			
			Includes	4 Stakes

WE ONLY CARRY COMMERCIAL GRADE EDGING!

21355 TELEGRAPH ROAD SOUTHFIELD, MI 48033 P: 248-356-8660 F: 248-356-7653 www.mainslandscapesupply.com



FABRIC & EROSION & SEEDING

WEED FAB	RIC	Description	Sold	Each
		3' x 50'Heavy Commercial	\$20	.99
A- 1		3' x 100'Heavy Commercial	\$34	.99
	Weed Fabric	3' x 300'Heavy Commercial	\$87	.99
		4' x 300'Heavy Commercial	\$11	5.99
		6' x 300'Heavy Commercial	\$164	1.99
		12' x 300'Heavy Commercial	\$329	9.99
GEO-GRID		Description	Sold	Each
	Strato-Grid (#150)	6' x 150'	\$299	9.99
	Strato-Grid (#200)	6' x 300'	\$649	9.99
STRAW & S	SEEDING	Description	Sold	Each
一种主要	Straw Bales	1'(H) x 2'(W) x 3'(L)400sqft	\$10).99
	EZ Straw Lawn Repair	Seed, Mulch, Fert Mix w/Tack11# - 200sqft	\$19).99
	EZ Straw Lawn Repair	Seed, Mulch, Fert Mix w/Tack28# - 600sqft	\$36	5.99
	EZ Straw Mulch	Straw Mulch w/Tack2.5 cuft - 500sqft	\$18.99	
	EZ Straw Blanket	4'(W) x 50'(L) w/15 Stakes	\$39).99
	Straw Blanket (SMB-8)	8'(W) x 112.5'(L)Commercial	\$44	l.99
CONSTRUC	CTION FENCE	Description	Sold	Each
Silt Fence (Me	ets Oakland County Spec)	2'(T) x 100'(L), with 6' Spacing Stakes	\$44	1.99
Guardian Sa	fety Fence (Orange)	4'(W) x 100'(L)Orange Plastic	\$39).99
PINS, PEGS	S, & NAILS	Description	Each	Case
Steel Stake	sUsed for Edging	8" Length200 Stakes per Case	\$2.59	\$219.99
Steel Staple	esUsed for Fabric	6" Length1000 Staples per Case	\$0.19	\$79.99
WOODEN S	TAKES	Description	Each	Bundle
Hardwood Tree S	Stakes-4 Ft(20/Bundle)	2"(W) x 2"(D) x 4'(L)20 per Bundle	\$4.49	\$55.99
Hardwood Tree S	Stakes-5 Ft(30/Bundle)	2"(W) x 2"(D) x 5'(L)30 per Bundle	\$4.99	SPECIAL ORDER
Hardwood Tree S	Stakes-6 Ft(30/Bundle)	2"(W) x 2"(D) x 6'(L)30 per Bundle	\$5.49	SPECIAL ORDER
Hardwood Tree S	Stakes-7 Ft(30 /Bundle)	2"(W) x 2"(D) x 7'(L)30 per Bundle	SPECIAL ORDER	SPECIAL ORDER
BURLAP		Description	Per Linear Yd	Per Roll
		40"(W) X 100'(L)	Full Rolls Only	\$59.99
•)	Burlap Rolls	40"(W) X 300'(L)	\$2.49	\$169.99
Aug .	Untreated	60"(W) X 300'(L)	Full Rolls Only	\$239.99
		72"(W) X 300'(L)	Full Rolls Only	\$279.99

21355 TELEGRAPH ROAD SOUTHFIELD, MI 48033 P: 248-356-8660 F: 248-356-7653 www.mainslandscapesupply.com

MAIN'S

GRASS SEED & SOD

Product	Blend	Descri	ption	Pound	25# Bag	50# Bag
_	F00/ Kantucky Physics	Blended for Su	, ,			
SUN & SHADE	50% Kentucky Bluegrass 30% Creeping Red Fescue	areasGrows a reduces		\$3.99	\$79.99	\$149.99
MIX	10% Lustrious Creeping Red Fescue		6-30 Days	Ф З.99	\$19.99	\$149.99
IVIIA	10% Perennial Rye	Life Span:	Indefinitely			
	,	Coverage per #:	150 sqft		\$3.20 /Lb	\$3.00 /Lb
		Premium blend tha	t offers excellent			
	30% Lustrious Creeping Red Fescue 30% Perennial Rye	performance in	Shady areas	60.00	¢70.00	¢4.40.00
SHADY MIX	20% Boreal Creeping Red Fescue	Germination:	6-30 Days	\$3.99	\$79.99	\$149.99
	20% Poatrivialis	Life Span:	Indefinitely			
	2070 1 00	Coverage per #:	150 sqft		\$3.20 /Lb	\$3.00 /Lb
		Fine blade pror			, , <u></u>	,
	50% Kentucky Bluegrass	lawntreated to				*
SUNNY MIX	20% Shining Star Perennial Rye	above-grou		\$3.99	\$79.99	\$149.99
Soluti IIIIX	20% Jet Perennial Rye	Germination:	6-30 Days			
	10% Boreal Creeping Red Fescue	Life Span:	Indefinitely		00.00 // /	00.00 // /
		Coverage per #:	150 sqft		\$3.20 /Lb	\$3.00 /Lb
	30% Forte Tall Fescue	Deep-Rooted, Drought- ResistentLow-maintenance for				
OLD ENGLISH	20% Morningstar Perennial Rye	high-traffic areas		\$3.59	\$69.99	\$129.99
MIX	20% Annual Rye	Germination:	6-30 Days	ψ5.55	Ψ03.33	Ψ123.33
	15% Boreal Red Fescue	Life Span:	Indefinitely			
	15% Kentucky Blue Grass	Coverage per #:	150 sqft		\$2.80 /Lb	\$2.60 /Lb
KENTHOKY		Full Sun		A400	N. A.	0474.00
KENTUCKY	100% Kentucky Bluegrass	Germination:	6-30 Days	\$4.99	NA	\$174.99
BLUEGRASS		Life Span:	Indefinitely			¢0.50 // b
		Coverage per #: Partial	150 sqft			\$3.50 /Lb
CREEPING	100% Creeping Red Fescue	Germination:	5-10 Days	\$4.99	NA	\$139.99
RED FESCUE	3	Life Span:	3 Years	Ψ-1.00	1473	ψ 100.00 I
1,25 : 20002		Coverage per #:	150 sqft			\$2.80 /Lb
		Partial Sun				
PERENNIAL	100% Perennial Rye	Germination:	3-7 Days	\$3.69	NA	\$139.99
RYE		Life Span:	3 Years			00.00 // /
		Coverage per #: Partial	150 sqft			\$2.80 /Lb
	100% Annual Rye	Germination:	3-7 Days	\$2.79	NA	\$82.99
ANNUAL RYE		Life Span:	1 Year	Ψ2.13	13/	Ψ02.33
		Coverage per #:	150 sqft			\$1.66 /Lb
		Deep S	hade			
POATRIVIALIS	100% Poatrivialis	Germination:	20-30 Days	\$6.79	NA	\$269.99
I GATRIVIALIS		Life Span:	Varies			4 ".
The state of the s		Coverage per #:	150 sqft			\$5.40 /Lb

Product	Size	Per Piece	Full Pallet (80 Pcs)
SOD (Ken. Blue Blend for Sunny Areas)		\$5.99	\$5.39
	10 sqft per piece		

CHECK OUT
OUR STRAW
BALES,
BLANKETS &
FERTILIZERS!















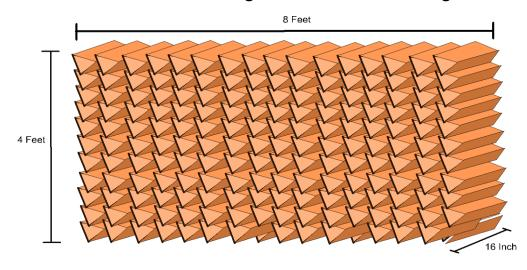
7/15/2021

21355 TELEGRAPH ROAD SOUTHFIELD, MI 48033 ': 248-356-8660 F: 248-356-765; ww.mainslandscapesupply.com

FIREWOOD

WHAT IS A FACE CORD?

A Face Cord consists of 16" Logs that are stacked 4' High x 8' Wide.



Picture	Product	Description	1/8 FC	1/4 FC	1/2 FC	Face Cord
	FIREWOOD	Our Firewood is a mixture of hardwoods that is seasoned for 1 year. All logs are cut to approximately 16" lengths.	φ33.00	\$55.00	\$85.00	\$155.00
			2ft x 2ft	4ft x 2ft	4ft x 4ft	4ft x 8ft





DUMP DELIVERY AVAILABLE 1 CORD MINIMUM...NO STACKING

9/1/2021

21355 TELEGRAPH ROAD SOUTHFIELD, MI 48033 P: 248-356-8660 F: 248-356-7653 www.mainslandscapesupply.com



MOON VALLEY FURNITURE

	Number	Outdoor Furniture Description	Dimensions & Weight	Price
(0	M-1000	56" Round Table (w/ attached)	88"L, 88"W, 30"H / 207 lbs.	\$999
LES	M-600	6' Picnic Table	72"L, 55"W, 31"H / 129 lbs.	\$539
AB	M-700	7' Picnic Table	84"L, 55"W, 31"H / 158 lbs.	\$569
_	M-800	8' Picnic Table	96"L, 55"W, 31"H / 170 lbs.	\$599

38	M-1500	Lawn Chair	28"L, 31"W, 40"H / 36 lbs.	\$269
¥	M-1400	Tete-a-Tete	66"L, 25"W, 40"H / 75 lbs.	\$449
ᄒ	M-1600	Settee	52"L, 28"W, 43"H / 51 lbs.	\$369

	M-100	5' Lawn Swing	89"L, 76"W, 69"H / 150 lbs.	\$699
S	M-101	5' Swing (seat only)	64"L, 26"W, 48"H / 64 lbs.	\$409
NGS	M-102	5' Swing (frame only)	94"L, 74"W, 70"H / 48 lbs.	\$309
M	M-120	Tete-a-Tete Swing	89"L, 76"W, 69"H / 148 lbs.	\$699
0)	M-200	Double Glider	96"L, 96"W, 78"H / 307 lbs.	\$1,499
	M-300	Porch Swing	50"L, 24"W, 31"H / 55 lbs.	\$379

ANOPIES	M-103	5' Swing Canopy (w/hrdwr)	80"L, 50"W, 12"H / 16 lbs.	\$259
	SP-22	5' Swing Canopy Only	60 L, 50 W, 12 11/ 10 lbs.	\$219
AN	M-123 Tete-a-Tete Swing Canopy (w/h	Tete-a-Tete Swing Canopy (w/hrdwr)	84"L, 50"W, 15"H / 17 lbs.	\$289
O I	TT-25	Tete-a-Tete Swing Canopy Only	84 L, 30 W, 13 H / 17 lbs.	\$239
SWING	M-201	Glider Canopy (w/hrdwr)	88"L, 64"W, 15"H / 20 lbs.	\$389
SW	GP-18	Glider Canopy Only	86 L, 04 W, 13 H / 20 IDS.	\$349



Picnic Table



56" Round Table



Settee



Lawn Chair



Tete-a-Tete



Lawn Swing



Lawn Swing



Double Glider

7/15/2021



MATERIAL DISPOSAL



(SOUTHFIELD LOCATION ONLY)

CUSTOMERS MAY DUMP THE FOLLOWING ITEMS

IN OUR FILL-DIRT PILE

\$20/YARD

CLEAN FILL DIRT
LEAVES
WOODCHIPS

SMALL ORGANIC MATERIALS

GRASS CLIPPINGS

GRAVEL

ALL DUMPING CUSTOMERS MUST SCALE IN AND OUT...THERE IS A \$20 MINIMUM FOR ALL DUMPS...ALL DUMPS ARE SUBJECT TO INSPECTION...IT IS THE CUSTOMER'S RESPONSIBILITY TO SORT AND UNLOAD WASTE

CUSTOMERS MAY DUMP THE FOLLOWING ITEMS

IN OUR DUMPSTER

\$50/YARD

DEMOLITION MATERIALS
LARGE ROCKS & STONE
LOGS, STUMPS & STICKS
SOD & BRUSH & STRAW

PALLETS

TRASH, PLASTIC & DEBRIS
DIRT MIXED WITH DEBRIS
BRICK & BLOCK REMNANTS
SCRAP METAL
PLASTIC

ALL DUMPING CUSTOMERS MUST SCALE IN AND OUT...THERE IS A \$50 MINIMUM FOR ALL DUMPS...ALL DUMPS ARE SUBJECT TO INSPECTION...IT IS THE CUSTOMER'S RESPONSIBILITY TO SORT AND UNLOAD WASTE

THE FOLLOWNG ITEM WILL NOT BE ACCEPTED!!

TIRES
CHEMICALS

ASPHALT CHUNKS
PAINT

OILS & SOLVENTS

TERMS:

^{**1} YARD MINIMUM CHARGE ON ALL DUMPED MATERIALS

^{**}NO CHECKS...CASH OR CREDIT CARD ONLY

^{**}MAIN'S RESERVES THE RIGHT TO REFUSE ANY LOADS



COUPONS & SPECIALS

All Coupons are for Retail Transactions Only. Coupons may not be combined with other offers, quantity discounts, or clearance pricing.

SOUTHFIELD COUPONS





















ROCHESTER COUPONS





DELIVERY CHARGES



SOUTHFIELD LOCATION

DUMP DI	ELIVERY	FORKLIFT DELIVERY		
LOCAL	\$49.00	LOCAL	\$99.00	
ZONE 1	\$59.00	ZONE 1	\$109.00	
ZONE 2	\$69.00	ZONE 2	\$119.00	
ZONE 3	\$89.00	ZONE 3	\$139.00	
ZONE 4	\$109.00	ZONE 4	\$159.00	
ZONE 5	\$139.00	ZONE 5	\$189.00	

\$20.00 CHARGE FOR DELIVERIES UNDER 3YDS (ZONES L-2) OR 5YDS (ZONES 3-5)...SUBJECT TO DISPATCHER APPROVAL

\$20.00 CHARGE FOR HAND-UNLOADS & SPLIT DELIVERIES...SUBJECT TO DISPATCHER APPROVAL

SAME DAY DELIVERY: ORDER BEFORE 10AM...ZONES L & 1 ONLY...SUBJECT TO DISPATCHER APPROVAL

PLEASE READ "TRUCK SAMPLES & DELIVERY GUIDELINES" FOR FURTHER POLICIES REGARDING DELIVERIES

PLEASE READ "TRUCK SAMPLES & DELIVERY GUIDELINES" FOR FURTHER POLICIES REGARDING DELIVERIES						
ALLEN PARK	Zone 3	FLATROCK	Zone 5	PONTIAC	Zone 3	
ANN ARBOR	Plz Call	FRANKLIN	Zone L	REDFORD	Zone L	
AUBURN HILLS	Zone 4	FRASER	Zone 4	REDFORD TOWNSHIP	Zone L	
BELLEVILLE	Zone 4	GARDEN CITY	Zone 1	RIVER ROUGE	Zone 4	
BERKLEY	Zone 1	GIBRALTER	Zone 5	RIVERVIEW	Zone 5	
BEVERLY HILLS	Zone L	GREEN OAK TOWNSHIP	Zone 4	ROCHESTER	Zone 3	
BINGHAM FARMS	Zone L	GROSSE POINTE	Zone 4	ROCHESTER HILLS	Zone 3	
BIRMINGHAM	Zone 1	HAMBURG	Zone 5	ROCKWOOD	Zone 5	
BLOOMFIELD TWP & HILLS	Zone 1	HAMTRAMCK	Zone 3	ROMULUS	Zone 3	
BRIGHTON	Zone 4	HARPER WOODS	Zone 4	ROSEVILLE	Zone 4	
BROWNSTOWN	Zone 4	HARTLAND	Zone 5	ROYAL OAK	Zone 1	
CANTON		HAZEL PARK	Zone 2	SALEM TOWNSHIP	Zone 3	
E of Canton Cen	ter Zone 3	HIGHLAND	Zone 5	SHELBY TWP	Zone 4	
W of Canton Cen	ter Zone 4	HIGHLAND PARK	Zone 2	SOUTH LYON	Zone 4	
CENTERLINE	Zone 3	HOWELL	Zone 5	SOUTHFIELD	Zone L	
CLARKSTON	Zone 4	HUNTINGTON WOODS	Zone 1	SOUTHGATE	Zone 4	
CLAWSON	Zone 2	INKSTER	Zone 2	ST CLAIR SHORES	Zone 4	
CLINTONVILLE	Zone 4	KEEGO HARBOR	Zone 2	STERLING HEIGHTS	Zone 4	
COMMERCE		LAKE ANGELUS	Zone 4	SYLVAN LAKE	Zone 2	
SE Oakley Prk & Sth Commer	ce Zone 2	LAKE ORION	Zone 5	TAYLOR	Zone 3	
NW Oakley Prk & Sth Commer	ce Zone 3	LATHRUP VILLAGE	Zone L	TRENTON	Zone 5	
DEARBORN	Zone 1	LINCOLN PARK	Zone 3	TROY	Zone 2	
DEARBORN HEIGHTS		LIVONIA	Zone 1	UTICA	Zone 4	
NW Southfield & Mich A	ve Zone 1	MADISON HEIGHTS	Zone 2	WALLED LAKE	Zone 2	
SE Southfield & Mich A	ve Zone 2	MELVINDALE	Zone 3	WARREN	Zone 3	
DETROIT		MILFORD	Zone 4	WATERFORD	Zone 3	
NW Evergreen & 6 N	lile Zone L	MT CLEMENS	Zone 4	WAYNE	Zone 2	
NW Woodward & Davison / I-	96 Zone 1	NEW HUDSON	Zone 3	WEST BLOOMFIELD		
SW I-75 & Davison / I-	96 Zone 2	NORTHVILLE		S of Pontiac Trl/Lon	g Lk Zone 1	
E of I-	75 Zone 3	E of Novi Rd	Zone 1	N of Pontiac Trl/Lon	g Lk Zone 2	
DRAYTON PLAINS	Zone 4	W of Novi Rd	Zone 2	WESTLAND	Zone 2	
EASTPOINTE	Zone 4	NOVI		WHITE LAKE	Zone 4	
ECORSE	Zone 4	E of Novi Rd	Zone 1	WHITMORE LAKE	Zone 5	
FARMINGTON (CITY)	Zone L	W of Novi Rd	Zone 2	WIXOM	Zone 3	
FARMINGTON HILLS		OAK PARK	Zone 1	WOLVERINE LAKE	Zone 3	
SE Orchard Lake & 12 M	lile Zone L	ORCHARD LAKE	Zone 2	WOODHAVEN	Zone 5	
NW Orchard Lake & 12 M	lile Zone 1	PLEASANT RIDGE	Zone 1	WYANDOTTE	Zone 5	
FERNDALE	Zone 1	PLYMOUTH	Zone 2	YPSILANTI	Zone 5	

OUR FLEET IS DESIGNED TO FIT AT YOUR JOBSITE!









Medium Truck

Large Truck

Extra Large Truck



TRUCK SAMPLES & DELIVERY GUIDELINES

OUR FLEET IS DEISNGED TO FIT AT YOUR JOBSITE!! HERE ARE A FEW SAMPLES...



SMALL TRUCK (MULCH BODY)

Wheel Width: 7 1/2 Feet
Mirror/Tarp Width: 10 Feet
Bumper to Bumper Length: 24 Feet
Truck Height: 8 Feet
Dumping Height: 15 1/2 Feet



MEDIUM TRUCK (GRAVEL BODY)

Wheel Width: 7 1/2 Feet
Mirror/Tarp Width: 10 1/2 Feet
Bumper to Bumper Length: 20 Feet
Truck Height: 10 Feet
Dumping Height: 14 1/2 Feet



LARGE TRUCK (LOW-SIDE BODY)

Wheel Width: 8 Feet
Mirror/Tarp Width: 10 Feet
Bumper to Bumper Length: 25 Feet
Truck Height: 10 Feet
Dumping Height: 18 1/2 Feet



LARGE TRUCK (MULCH BODY)

Wheel Width: 8 Feet
Mirror/Tarp Width: 10 1/2 Feet
Bumper to Bumper Length: 25 1/2 Feet
Truck Height: 11 1/2 Feet
Dumping Height: 21 Feet



EXTRA LARGE TRUCK (GRAVEL TRAIN)

Wheel Width: 8 1/2 Feet
Mirror/Tarp Width: 10 1/2 Feet
Bumper to Bumper Length: 70-80 Feet
Truck Height: 12-13 Feet
Dumping Height: 25-30 Feet

DUE TO OUR EXTREMELY HEAVY TRUCKS AND MATERIALS, THERE ARE INHERENT RISKS AND LIMITATIONS WHEN DELIVERING MATERIALS TO YOUR PROPERTY. PLEASE READ THE FOLLOWING TO PLAN FOR YOUR DELIVERY:

<u>DAMAGE & LIABILITY:</u> MAIN'S IS NOT RESPONSIBLE FOR DAMAGE TO SIDEWALKS, DRIVEWAYS, SEPTICS, SPRINKLERS, GUTTERS, TREES, LAWNS, UNDERGROUND UTILITIES, AWNINGS, ETC.

<u>DELIVERY TIMELINE:</u> MAIN'S TRIES VERY HARD TO DELIVER MATERIALS WITHIN A SCHEDULED 2 HOUR WINDOW, HOWEVER WE DO NOT GUARANTEE DELIVERY TIMES. SAME DAY DELIVERY IS AVAILABLE IN MANY CASES, HOWEVER, WE HIGHLY RECOMMEND THAT YOU PLAN AHEAD AND HAVE YOUR ITEMS DELIVERED THE DAY BEFORE YOU PLAN TO INSTALL THEM.

<u>LEAVING PAVEMENT:</u> MAIN'S TRUCKS ARE NOT PERMITTED TO LEAVE PAVED AREAS. IN THE EVENT THAT A CUSTOMER REQUESTS THAT A PILE BE DUMPED OFF PAVEMENT, IT WILL BE AT THE DRIVER'S DISCRETION. IF THE DRIVER IS NOT ABLE TO MEET THE REQUEST, THE PRODUCT WILL BE DUMPED AS CLOSE TO THE REQUESTED AREA AS POSSIBLE OR RETURNED WITHOUT REFUND.

TRUCK LIMITATIONS, MULTIPLE PRODUCTS AND MULTIPLE DELIVERIES: MAIN'S CHARGES A DELIVERY FEE EVERY TIME THE TRUCK LEAVES OUR YARD. DUMP TRUCKS HAVE LIMITS ON HOW MUCH WEIGHT & VOLUME THEY CAN CARRY AND HOW MANY PRODUCTS THEY CAN CARRY WITHOUT EVERYTHING MIXING TOGETHER. MAIN'S EMPLOYEES HAVE DECADES OF EXPERTISE IN THIS INDUSTRY AND WILL DO EVERYTHING IN THEIR POWER TO KEEP YOUR DELIVERY COSTS TO A MINIMUM. WE UNDERSTAND THAT NOBODY LIKES PAYING DELIVERY CHARGES, HOWEVER, WE RECOMMEND BUDGETING FOR MULTIPLE DELIVERIES IF YOU HAVE SPACE CONSTRAINTS AT THE JOBSITE OR IF YOU ARE ORDERING LARGE VOLUMES AND/OR MULTIPLE PRODUCTS. WE WIL DO OUR BEST TO CONSOLIDATE YOUR ORDER INTO THE FEWEST AMOUNT OF LOADS AS POSSIBLE.



ROCHESTER MULCH & SOIL PRICES

ALL OF OUR PREMIUM MULCHES ARE TRIPLE-SHREDDED FOR A BEAUTIFUL TEXTURE. WE SOURCE OUR MULCHES FROM NORTHERN MICHIGAN LUMBER MILLS, SO THEY HAVE THE HIGHEST BARK CONTENT IN THE INDUSTRY, THE RICHEST COLORS AVAILABLE, AND DO NOT CONTAIN ANY CONSTRUCTION DEBRIS!

Picture Product	Description	Half-Yard	Sold by the Cubic Yard
PREMIUM HARDWOOD BARK (Dark Nat. Brown)	DETROIT'S BEST SELLING MULCH! This dark brown mulch is 95% hardwood bark (not pulp)and is triple shredded & composted. It is the darkest, non-dyed mulch on the market. It's rich texture will be great for your flowerbeds!	\$20.49	\$30.99
PURE CEDAR MULCH (Golden Blonde)	This golden-blonde 100% cedar has a pleasant aroma and is used for decorative landscape applications. Cedar bark contains oils that help repel insects.	\$21.99	\$33.99
BROWN DECORATIVE MULCH (Dark Walnut)	TOP SELLER!! This WALNUT BROWN mulch is sourced from Northern Michigan Lumber Mills, so it doesn't contain any waste or construction debris. It is color-enhanced with a vibrant, long-lasting, eco-friendly dye.	\$22.49	\$34.99
BLACK DECORATIVE MULCH (Dark Black)	This DARK BLACK mulch is sourced from Northern Michigan Lumber Mills, so it doesn't contain any waste or construction debris. It is color-enhanced with a vibrant, long-lasting, ecofriendly dye.	\$22.49	\$34.99
RED DECORATIVE MULCH (Bright Red)	This BRIGHT RED mulch is sourced from Northern Michigan Lumber Mills, so it doesn't contain any waste or construction debris. It is color-enhanced with a vibrant, long-lasting, ecofriendly dye.	\$22.49	\$34.99
GARDEN MIX SOIL (Black)	BEST SELLER!! This black, rich soil contains Peat, Compost & Topsoil and is best for flower beds, decorative planting beds, and vegetable gardens. Don't be fooled by imitatorsour Garden Mix is the Richest soil in Detroit!	\$28.49	\$46.99

DELIVERY CHARGES

		DELIVERIO	<u>, I I A I</u>	<u> </u>	<u> </u>				
Pri	ces	Delivery Zones							
LOCAL	\$40.00	AUBURN HILLS	_		ROCHESTER HILLS				
LOUAL	ψ+0.00	South of Walton	Zone	1	Within 3 Miles	Zone	L		
ZONE 1 \$45	\$45.00	North of Walton	Zone	2	Everywhere Else	Zone	1		
	Φ45.00	BLOOMFIELD HILLS	Zone	3	SHELBY TOWNSHIP				
ZONE 2 \$5	\$50.00	CLINTON TOWNSHIP	Zone	4	West of Van Dyke Rd	Zone	1		
ZUNE Z	\$50.00	LAKE ORION	Zone	4	East of Van Dyke Rd	Zone	2		
ZONE 3 \$55.00	¢EE OO	MACOMB TOWNSHIP	Zone	4	STERLING HEIGHTS				
	\$55.00	OAKLAND TOWNSHIP			North of 18	Zone	2		
70NE 4 ¢c	CE OO	South of Silver Bell	Zone	1	South of 18	Zone	3		
ZONE 4	\$65.00	North of Silver Bell	Zone	2	TROY				
(3 Yd Min for	Zones L-3)	ROCHESTER (CITY LIMITS)	Zone	L	North of Long Lake	Zone	1		
(5 Yd Min fo	or Zones 4)	, in the second of the second			South of Long Lake	Zone	2		
	<u> </u>				UTICA	Zone	2		
COUPON	OR 🗥	Main's delivers throughout all o	of South	-East N	/lichigan.	A 4			
	YARD T	Please ask for delivery pricing t							
	r of 10-14 yds	recase askies deniedy prioring i		040		JLCH			
\$10 OFF Ord					51es COMMUNIAN	DAIG	ED 1		
	,					11.44	1 - 1 (

LOCATED AT BORDINE NURSERY
NE CORNER OF ROCHESTER & HAMLIN
1835 N. ROCHESTER RD, ROCHESTER HILLS, MI 4
TOLL FREE: 1-888-89-MAINS TEL: 248-895-6701

\$5 OFF DELIVERY (tue/wed/thur)

248-895-6701

www.mainslandscapesupply.com