

RETAIL PRICE LIST

SUMMER 2022

ALL PRICES ARE SUBJECT TO CHANGE WITHOUT NOTICE THROUGHOUT THE SEASON

2 LOCATIONS TO SERVE YOU!

SOUTHFIELD

OPEN YEAR-ROUND

21355 Telegraph Road

Southfield, MI 48033

Phone: 248-356-8660

Fax: 248-356-7653

WEST SIDE OF TELEGRAPH, N OF 8 MILE (NEXT TO LEAR CORPORATION)

ROCHESTER HILLS

2022 SEASON: OPEN APRIL 22nd THRU JULY 15th

1835 Rochester Road

Rochester Hills, MI 48307

Phone: 248-895-6701

NORTH-EAST CORNER OF ROCHESTER & HAMLIN (IN BORDINE NURSERY'S PARKING LOT)

VISIT OUR WEBSITE!!

www.mainslandscapesupply.com



CONDITIONS OF SALE

RETURN POLICY

- A SALES RECEIPT MUST ACCOMPANY ALL RETURNED ITEMS
- ALL RETURNS MUST BE MADE WITHIN 30 DAYS OF PURCHASE
- THERE IS A 20% RESTOCKING FEE ON ALL RETURNED ITEMS
- ALL RETURNS MUST BE APPROVED BY A MANAGER
- ABSOLUTELY NO RETURNS ON SPECIAL ORDER ITEMS, CLEARANCE ITEMS, BULK MATERIALS, SEED, SOD, & ICE MELT
- ALL PALLET MATERIAL RETURNS MUST BE RETURNED IN ITS ORIGINAL PACKAGING...IF YOU OPEN IT, YOU OWN IT
- ALL BRICK RETURNS MUST BE IN FULL STRAPS ONLY...YOU BREAK THE STRAP, YOU OWN IT

PAYMENT TRANSACTIONS

- WE ACCEPT CASH, CREDIT & DEBIT. DUE TO FRAUD, WE NO LONGER ACCEPT CHECKS.
- ALL PRICES ARE SUBJECT TO CHANGE WITHOUT NOTICE, AND FUEL SURCHARGES MAY BE APPLIED UNDER CERTAIN CIRCUMSTANCES.
- WE NO LONGER ACCEPT CODs. ALL DELIVERY ORDERS MUST BE PREPAID.
- THERE IS A \$25 PALLET DEPOSIT THAT IS REFUNDABLE WHEN PALLETS ARE RETURNED WITH A RECEIPT WITHIN 60 DAYS OF PURCHASE. IT IS THE CUSTOMER'S RESPONSIBILITY TO RETURN THE PALLETS. MAIN'S CAN PICKUP PALLETS FROM JOBSITES FOR A DELIVERY FEE.

SPECIAL ORDERS & NON-STOCKED ITEMS & SOD

- ALL SPECIAL ORDER AND NON-STOCKED ITEMS MUST BE PRE-PAID IN-FULL.
- ALL SOD ORDERS MUST BE PRE-PAID IN-FULL.
- SPECIAL ORDER ITEM, NON-STOCKED ITEMS & SOD ARE NON REFUNDABLE AND NON-RETURNABLE.

PICKUP & DELIVERY

- THERE WILL BE A \$5 CHARGE FOR ALL 1/2 YARD BULK LOADS PICKED UP AT OUR YARDS
- WHEN DELIVERING, MAIN'S IS NOT RESPONSIBLE FOR DAMAGE TO SIDEWALKS, DRIVEWAYS, SEPTICS FIELDS, SPRINKLERS, GUTTERS, OVERHANGS, TREES, ETC. IF THE TRUCK DOES NOT FIT OR MAY CAUSE DAMAGE, THE PRODUCT WILL BE DUMPED IN THE CLOSEST SPOT POSSIBLE.
- WHEN LOADING, MAIN'S IS NOT RESPONSIBLE FOR DAMAGE DONE TO THE INSIDE OF TRUCK/TRAILER BEDS, TAILGATES, OR VEHICLE
- AXLES. IT IS THE VEHICLE OWNER'S RESPONSIBILITY TO PROTECT THEIR BEDS, REMOVE THEIR TAILGATES, AND KNOW THEIR WEIGHT CAPACITIES.
- ALL LOADS LEAVING MAIN'S YARDS MUST BE TARPED...IT'S THE LAW
- MAIN'S IS NOT RESPONSIBLE FOR OVERAGES OR SHORTAGES OF MATERIAL. THE CUSTOMER IS RESPONSIBLE FOR TAKING CORRECT MEASUREMENTS AND CERTAIN PRODUCT COVERAGES MAY BE IMPACTED BY COMPACTION.
- MAIN'S TRIES VERY HARD TO DELIVER MATERIALS WITHIN A SCHEDULED 2 HOUR WINDOW, HOWEVER WE DO NOT GUARANTEE DELIVERY
 TIMES...PLEASE PLAN AHEAD & HAVE YOUR ITEMS DELIVERED THE DAY BEFORE YOU NEED THEM.
- MAIN'S TRUCKS DO NOT LEAVE PAVED AREAS. ANY REQUESTS TO HAVE A TRUCK LEAVE A PAVED AREA WILL BE DRIVER DISCRETION AND

 AT THE RISK OF THE PROPERTY OWNER. DAMAGE & TOWING FEES WILL BE THE RESPONIBLITY OF THE PROPERTY OWNER.
- MANY OF OUR MATERIALS ARE NATURAL PRODUCTS THAT CAN VARY FROM LOAD TO LOAD. MAIN'S IS NOT RESPONSIBLE FOR PRODUCT VARIATIONS. WE RECOMMEND THAT CUSTOMERS BUY THEIR PRODUCTS FROM THE SAME "BATCH" OR VISUALLY INSPECT/TAG ALL LOADS BEFORE DELIVERY.

CONTRACTOR PRE-PAY DISCOUNT TRANSACTIONS

- "OPEN CHECKS" & "ORDERS ON ACCOUNT" DO NOT CONSTITUTE PREPAYMENT...THERE IS A 3% CHARGE FOR CARDS
 - PRE-PAYING FOR MATERIAL DOES NOT NECESSARILY GUARANTEE AVAILABILITY. TO GUARANTEE AVAILABILITY,
- CUSTOMER MUST TAKE POSESSION OF THEIR OWN INVENTORY.
- NO STORE CREDITS OR REFUNDS ARE ALLOWED FOR UN-USED PRE-PAY MATERIAL...FOR INSTANCE, IF YOU PRE-PAY FOR SALT OR MULCH AND DO NOT USE ALL OF IT BY THE END OF THE SEASON, YOU WILL NOT RECEIVE A REFUND OR STORE CREDIT...HOWEVER, YOUR UN-USED MATERIAL BALANCE WILL REMAIN AVAILABLE FOR THE FOLLOWING SEASON.

6/15/2022

21355 TELEGRAPH ROAD SOUTHFIELD, MI 48033 P: 248-356-8660 F: 248-356-7653 www.mainslandscapesupply.com



PREMIUM MULCHES



ALL OF OUR PREMIUM MULCHES ARE TRIPLE-SHREDDED FOR A BEAUTIFUL TEXTURE. WE SOURCE OUR MULCHES
FROM NORTHERN MICHIGAN LUMBER MILLS, SO THEY HAVE THE HIGHEST BARK CONTENT IN THE INDUSTRY,
THE RICHEST COLORS AVAILABLE. AND DO NOT CONTAIN ANY CONSTRUCTION DEBRISI

| Picture | Product | ORS AVAILABLE, AND DO NOT | CONTAIL | V ANY COI Half-Yard | | | |
|--|--|---|------------------------------------|--------------------------|--|---|--|
| Ficture | Floudet | Description | | nan-Taru | Cold by the Cu | 135-160yd Train | |
| | PREMIUM HARDWOOD BARK | DETROIT'S BEST SELLING MULCH! T brown mulch is 95% hardwood bark (not pi triple shredded & composted. It is the dark dyed mulch on the market. It's rich texture w for your flowerbeds! | ulp)and is kest, non- | \$21.49 | \$32.9 | £10.00 | |
| | | | | You Bag. | \$7.00 per 30 Gallon Gan | bage Bag (Approx 6 Bags/Yd) | |
| | PURE CEDAR MULCH | This golden-blonde 100% cedar has a aroma and is used for decorative lar applications. Cedar bark contains na that help repel insects. | dscape | \$23.49 | \$36.9 | 135-160yd Train \$25.99 65-80yd Semi \$27.99 | |
| | | | | You Bag. | \$7.00 per 30 Gallon Gan | bage Bag (Approx 6 Bags/Yd) | |
| | NORTHERN PINE MULCH This beautifully blended Pine Mulch will enhance your gardens and do wonders for your acid-loving plants Rhodies & Azaleas. It is a finely shredded flake & I a peachy-brown color. It will decompose quickly in the soil which will help add nutrients, prevent week | | | \$28.49 | \$46.9 | 135-160yd Train \$37.99 65-80yd Semi \$39.99 | |
| | | and retain moisture for your landscape | beds. | You Bag. | \$8.00 per 30 Gallon Gan | bage Bag (Approx 6 Bags/Yd) | |
| | DECO COLORED MULCH | Our Deco Mulches are 100% hardwood bark that is sourced directly from Not Michigan Lumber Mills, so it will not compare or construction debris. It is cold an eco-friendly dye to give it a vibrar | orthern ontain any ored with | \$23.49 | \$36.9 | 135-160yd Train \$25.99 65-80yd Semi \$27.99 | |
| Walnut Brown, Brigh | | lasting color. | You Bag | \$7.00 per 30 Gallon Gan | bage Bag (Approx 6 Bags/Yd) | | |
| Walnat Brown, Brigh | n rica, Black, Gold | | | Tou Bug. | | 135-160yd Train | |
| | CERTIFIED PLAYGROUND MULCH | This tan-color mulch has been shree provide a "spongy" base for under pla structures & wheelchair paths. This certified by the State of Michigan and | ayground mulch is | \$21.99 | \$33.9 | #04.00 | |
| | | | | You Bag. | \$7.00 per 30 Gallon Garbage Bag (Approx 6 Bags/ | | |
| | CLEAN WOODCHIPS | This blonde-color mulch comes in cle chips & is used for dog runs, pathway areas. These chips fade to a beauti patina over time. | /s & play | \$22.99 | \$35.9 | 135-160yd Train \$23.99 65-80yd Semi \$25.99 | |
| | | | | You Bag. | | bage Bag (Approx 6 Bags/Yd) | |
| | PINE | This long-lasting mulch brings an elegant touch of the South (think | | AGE PER (approx) | | Bale48 Bales per Pallet essed Bales! | |
| | STRAW (SLASH) | Augusta National Golf Club). Pine Straw does wonders for acid-loving | | qft @ 2" qft @ 3" | \$17.99 | \$15.99 | |
| 2.5 CuFt Com | plants like knodles & Azaleas! | | | qft @ 4" | Per 2.5 CuFt Bale | Per Pallet (48 Bales) | |
| | | This recycled-tire mulch is 99.9% wire | | kaging | Each | Full Pallet | |
| | NU-PLAY RUBBER | free and has a 10 year color-loss guarantee. It comes in 3/4" Nuggets and complies with ASTM & ADA | | ıFt Bag Pallet | \$10.99 | \$10.49 | |
| Black, Earthtone, | MULCH | standards for safety & wheelchair accessibility | | uFt Bag 'Pallet | \$21.99 | \$20.99 | |
| 21355 TELEG | | | 55/1 | | \$2.100 | 4 _5.55 | |
| SOUTHFIEL P: 248-356-8660 www.mainslands | D, MI 48033 F: 248-356-7653 | 1-8 | | 8-8 | 9- M | AINS | |

Prices subject to change without notice

All measurements are approximate

Direct Ship pricing may vary depending on delivery location and accessibility for large trucks...Please call for a specific quote

6/15/2022



SOILS



IMPORTANT: ** TEXTURE, CLUMPING, MOISTURE CONTENT & SOIL AVAILABILITY MAY BE IMPACTED BY WEATHER CONDITIONS. ALL SOILS ARE PROCESSED THROUGH 1/2" SCREENS TO MINIMIZE DEBRIS & PROVIDE SUPERIOR TEXTURE. THE SCREENING PROCESS, HOWEVER, DOES NOT ELIMINATE WEED SEEDS. WE HAVE NO CONTROL OVER WEEDS THAT MAY GROW FROM THE SOILS.**

| Picture | Product | Description Description | Half-Yard | | Direct | | |
|--------------|--|---|-----------|--|---|--|--|
| | SANDY LOAM TOPSOIL (Brown) | This construction-grade brown soil is best for building up foundations, filling in holes, grading slopes, building berms & general construction projects. | \$20.99 | \$31.99 | 45yd Train \$22.99 22yd Semi \$26.99 | | |
| | | | | GREAT FOR CONSTRUCTION PROJECTS & FILL!! | | | |
| | LAWN MIX SOIL (Medium Brown) | This medium-brown soil is a popular "Golf Course Blend" of Topsoil, Compost & Sand. It's perfect for grading & seeding lawnsfirm enough to hold up to erosion and rich enough to add nutrients to new grass | \$24.99 | \$39.99 | 50yd Train \$28.99 25yd Semi \$32.99 | | |
| | | seed. | DON | N'T FORGET YOUR GRASS SEED, STRAW & FERTIL | IZER! | | |
| | COMPOST SOIL (Dark Brown) | This dark-brown soil is a nutrient-rich amendment for planting beds. It contains recycled organic materials that have been composted for 1-2 years. ATTN: Compost WILLcontain small pieces of plastic, glass, paper & | \$23.49 | \$36.99 | \$26.99 30yd Semi \$30.99 | | |
| | | organics. | | ORGANIC GARDNERS LOVE OUR COMPOST!! | | | |
| | GARDEN MIX SOIL (Black) | BEST SELLER!! This black, rich soil contains Peat, Compost & Topsoil and is best for flower beds, decorative planting beds, and vegetable gardens. Don't be fooled by imitatorsour Garden Mix is the Richest soil in | \$31.49 | \$52.99 | 70yd Train \$40.99 35yd Semi \$44.99 | | |
| | Detroit! | | | THIS IS DETROIT'S RICHEST PLANTING SOIL!! | | | |
| | UNSCREENED FILL DIRT (DEEP FILL) | This is an unscreened blend of scraps from our yard. This product contains sticks, stones, mulch, etc., and should only be used for filling deep holes. CUSTOMER MUST INSPECT before purchase. | NA | \$9.99 | NA NA | | |
| *Unscreened* | | ригоназе. | FIL | L FOR DEEP HOLES5 YARD MINIMUM FOR DELIV | ERY | | |

CALL FOR DISCOUNTS ON GRAVEL TRAINS LOADS THROUGHOUT METRO-DETROIT!

| "MAIN'S" BAGGED SOILS | | | "ALL-AMERICAN" BAGGED SOILS | | | "CANADIEN PREMIER" SPHAGNUM PEAT MOSS | |
|-----------------------------|---|------------|--------------------------------|-----------------------|---------------|--|-----------------------|
| | .5 CuFt (54 Ba | ags = 1Yd) | | 40 pounds | 70/Pallet | | 3.8 cubic ft30/Pallet |
| | Sandy Loam | \$2.69/Bag | AMERICAN TOP SOIL | All-Purpose Topso | il \$4.19/Bag | PRO MOSS | |
| MAINS | Lawn Mix | \$3.19/Bag | -3 | Peat Mix Soil | \$4.79/Bag | TOURBE | \$28.99/Bale |
| | Compost | \$3.19/Bag | ENGLISH DA | Cow Manure Soil | \$5.29/Bag | 222 62 | "Compressed" |
| | Garden Mix | \$4.19/Bag | 40 LES. NET WT (13.14 Xg) | | | | |
| <i>\$0.20/Ba</i> g | Off Full Pallets (5 | 6 Bags) | \$0.20/Ba | g Off Full Pallets (7 | 0 Bags) | \$2 Off Full Pallets (30 Bales) | |
| SOUTHFIE P: 248-356-8660 | GRAPH ROAD LD, MI 48033 F: 248-356-7653 dscapesupply.com | | 1-8 | 88- | 89 - | MA | AINS |

Prices subject to change without notice

All measurements are approximate



SAND



| Picture | Product | | Description | Half-Yard | Sold by the Cubic Yard |
|--|----------------------|---------------|------------------------------------|------------------|------------------------|
| the state of the s | | Description | Dry Screened | | |
| god and the second | MASON | Weight | 2600# | \$26.49 | \$42 QQ |
| | SAND | Coverage @ 3" | 100 sqft | Ψ20.49 | \$42.99 |
| | | Color | Tan | | |
| | | Popular Usage | Grout / Sand Boxes/ Beaches | | \$33.07 /ton |
| | | Description | Gritty / Compactable | | |
| | SLAG | Weight | 2600# | \$34.99 | \$59.99 |
| | SAND | Coverage @ 3" | 100 sqft | ψ34.33 | 409.33 |
| | | Color | Grey | | |
| | | Popular Usage | Paver Base / Walkways | | \$46.15 /ton |
| | | Description | Gritty / Compactable | | |
| | LIMESTONE PAVER SAND | Weight | 2600# | \$24.99 | \$47.99 |
| | | Coverage @ 3" | 100 sqft | φ24.00 | φ41.33 |
| | (3/8" DOWN) | Color | Grey | | |
| Account of the second of the s | | Popular Usage | Paver Base / Dog Runs / Walkways | | \$30.76 /ton |
| | | Description | Heavy Grit | | |
| | SHARP | Weight | 2800# | \$29.99 | \$49.99 |
| | SAND | Coverage @ 3" | 100 sqft | Ψ20.00 | φ 4 3.33 |
| | (#2NS) | Color | Tan w/ Pebbles | | |
| Secretaria de la Contraction d | | Popular Usage | Paver Base /Grout / Beach / Drains | | \$35.71 /ton |
| THE RESERVE OF THE PARTY OF THE | | Description | Sand w/ some Stone | | |
| 对外的"不是" | FILL SAND | Weight | 2600# | \$22.49 | \$34.99 |
| | (CLASS II) | Coverage @ 3" | 100 sqft | Ψ <u></u> 22. το | φ υ4. 33 |
| (4) 物"为其病" | | Color | Tan | | |
| STATE OF THE STATE | | Popular Usage | Under Concrete/ Filling Holes | | \$26.92 /ton |

.5 CUBIC FT (50#) BAGS OF CONSTRUCTION SAND: \$6.49 per Bag...\$5.99 for Full Pallet (60 Bags)

SPECIALTY SAND

| Picture | Product | | Description | Sold by the TonDelivery Only |
|---------|-----------|---------------|-----------------------------------|------------------------------|
| | | Description | Fine / Soft / Round Grains | |
| | SIGNATURE | Weight | 2600# | ¢4.40.00 |
| | BUNKER | Coverage @ 3" | 100 sqft | \$149.99 |
| | SAND | Color | Off-White | - |
| | (#500) | Popular Usage | Golf Courses/ Sand Boxes/ Beaches | SPECIAL ORDER5 TON MINIMUM |
| | | Description | Fine / Soft / Angular Grains | |
| | SIGNATURE | Weight | 2600# | \$179.99 |
| | BUNKER | Coverage @ 3" | 100 sqft | Φ1/9.99 |
| | SAND | Color | Off-White | |
| | (#900) | Popular Usage | Golf Courses/ Sand Boxes/ Beaches | SPECIAL ORDER5 TON MINIMUM |

CALL FOR DISCOUNTS ON 50 TON GRAVEL TRAIN LOADS THROUGHOUT METRO-DETROIT!

21355 TELEGRAPH ROAD SOUTHFIELD, MI 48033 P: 248-356-8660 F: 248-356-7653 www.mainslandscapesupply.com



CONSTRUCTION GRAVEL



| Round | Stones | | Description | Half-Yard | Sold by the Cubic Yard |
|-----------|--|--|--|-----------------------------|-------------------------|
| | PEA PEBBLE | Description Weight Coverage @ 3" Color Popular Usage | 1/8" - 1/4"Round 3000# 100 sqft Gray/Blue/Tan Drainage / Paths | \$39.49 | \$68 . 99 |
| | ROUND STONE (6A) | Description Weight Coverage @ 3" Color Popular Usage | 1/4" - 3/4"Round 2800# 100 sqft Gray/Blue/Tan Drainage / Septics | \$41.49 | \$72.99 \$52.14 /ton |
| | EGGROCK | Description Weight Coverage @ 3" Color Popular Usage | 1" - 3"Round 2700# 70 sqft Gray/Blue/Tan Decorative | \$46.99 | \$83.99 \$62.21 /ton |
| Crushed | Granites | | Description | Half-Yard | Sold by the Cubic Yard |
| | DECOMPOSED GRANITE (#DS1, Mfg Sand) | Coverage @ 3" Color Popular Usage | 0"-1/4"Crushed 2800# 100 sqft Gray/Blue/Tan Walkways | \$46.49 | \$82.99 \$59.28 /ton |
| | CRUSHED GRANITE (#4, Walkway) | Description Weight Coverage @ 3" Color Popular Usage | 1/4"-3/8"Crushed 2800# 100 sqft Gray/Blue/Tan Walkways | \$46.49 | \$82.99 \$59.28 /ton |
| | CRUSHED GRANITE (#3, Driveway) | Description Weight Coverage @ 3" Color Popular Usage | 1/2"-3/4"Crushed 2800# 100 sqft Gray/Blue/Tan Driveways | \$46.49 | \$82.99 \$59.28 /ton |
| Crushed L | imestones | | Description | Half-Yard | Sold by the Cubic Yard |
| | CRUSHED LIMESTONE (6A/5G) | Description Weight Coverage @ 3" Color Popular Usage | 3/4" CrushedClean 2600# 100 sqft Gray Driveways / Paths | \$32.49 | \$54.99 \$42.30 /ton |
| | LIMESTONE W/ FINES (21AA-Com) | Description Weight Coverage @ 3" Color Popular Usage | 0" - 3/4" Crushed 2800# 100 sqft Gray Driveways/Paver Base | \$31.49 | \$52.99 \$37.85 /ton |
| Crushed | Concretes | | Description | Half-Yard | Sold by the Cubic Yard |
| | CRUSHED CONCRETE W/ FINES (21ACC) | Description Weight Coverage @ 3" Color Popular Usage | 0" - 1 1/2" Crushed 2800# 100 sqft Gray/Multi Driveways/Paver Base | \$22.99 | \$35.99 \$25.71 /ton |
| | CONCRETE MIX (60/40) | Description Weight Coverage @ 3" Color Popular Usage | 60% Stone/40% Sand 3000# NA Tan w/ Gravel Mix for Concrete | \$43.49 | \$76.99 \$51.33 /ton |
| | CRUSHED CONCRETE (1"- 3") | Description Weight Coverage @ 3" Color Popular Usage | 1 " - 3" Clean 2200# 70 sqft Gray/Multi Construction Drives | DELIVERY ONLY5 YARD MINIMUM | \$36.99 \$33.63 /ton |

.5 CUBIC FT (50#) BAGS OF CONSTRUCTION GRAVEL: \$6.49 per Bag...\$5.99 for Full Pallet (60 Bags)

CALL FOR DISCOUNTS ON 50 TON GRAVEL TRAIN LOADS!!

21355 TELEGRAPH ROAD SOUTHFIELD, MI 48033 P: 248-356-8660 F: 248-356-7653 www.mainslandscapesupply.com

1-888-89-MAINS

Prices subject to change without notice

All measurements are approximate



DECORATIVE STONE (pg 1)



BULK DECO STONE IS AVAILABLE FOR DELIVERY ONLY...\$125 DELIVERY CHARGE...2 TON MINIMUM

| Picture | Product | Description | Bag | Pallet | |
|---------|--------------------|---|-------------------------------------|-------------------|--|
| | MEXICAN PEBBLES | Hand-picked from the beaches of the Baja Region, these Charcoal color stones have been naturally tumbled by the ocean. Bag Details | \$31.99 | \$30.99 | |
| | (1-2" or 2-3") | Coverage per Bag @ 2" 1.5 SqFt | 60 Bags equals approximately 1 CuYd | | |
| | BLACK POLISHED | These black beach pebbles are polished for a shiny-black color and smooth texture. | \$31.99 | \$30.99 | |
| | PEBBLES | Bag Details | कुउ । . ७७ | \$30.99 | |
| | (1-2") | Weight per Pallet 2200 Pounds Coverage per Bag @ 2" 1.25 SqFt | 75 Bags equals app | roximately 1 CuYd | |
| Picturo | Product | Description | Bag 60± F | Rage Cubic Yard | |

| Picture | Product | Description | Bag | 60+ Bags | Cubic Yard |
|---------|--------------------|---|---------------|------------------|--------------|
| | EGGROCK | Round Natural Stone (1" - 3")Blend of Blue, Grey, Tan & Pinknaturally rounded by glaciers | \$6.49 | \$5.99 | \$83.99 |
| R A | EGGROCK | Bag Details5cuft (50#)60/Pallet Weight per Yard2700 Pounds | Ф 0.49 | Ф Э.99 | ф03.99 |
| | | Coverage per Ton @ 2" 100 SqFt | | \$359.40 /pallet | \$62.21 /ton |
| | CRUSHED GRANITE | Crushed Gravel (Available in 3 sizes)Blend of Blue, Grey, Tan & PinkPopular for Driveways and Walkways Small (Decomposed)0" - 1/4"(MfgSand) Medium (Walkway)1/4" - 1/2"(#4) Large (Driveway)1/2" - 3/4"(#3) Bag Details | \$6.49 | \$5.99 | \$82.99 |
| | (Sml/Med/Lrg) | Weight per Yard 2800 Pounds Coverage per Ton @ 2" 100 sqft | | \$359.40 /pallet | \$59.28 /ton |

| Picture | Product | Description | Bag | 60+ Bags | Ton (2000#) |
|--|-----------------|---|--------------|------------------|----------------------|
| | ARCTIC | Crushed Stone (1" - 2")Blend of White and Purple stonesCreamy texture with Matte finish | \$11.49 | \$10.99 | \$289.00 |
| | RAINBOW | Bag Details5cuft (50#)60/Pallet | Ψ11.43 | Ψ10.55 | Ψ 2 03.00 |
| 44年以来 | | Weight per Yard 2400 Pounds Coverage per Ton @ 2" 105 SqFt | | \$659.40 /pallet | \$346.80 /yard |
| | | Crushed Stone (3/4-1")Whitish/Grey color with a | | ÇCC.10 /panet | quitalent /yara |
| The second second | ARCTIC WHITE | hint of Icy-BlueMatte finish with tiny speckles | \$7.39 | \$6.89 | \$84.00 |
| 为了一个 | DOLOMITE | Bag Details5cuft (50#)60/Pallet | Ψ1.39 | Ф0.09 | φ04.00 |
| | | Weight per Yard 2400 Pounds | | | 040000 / |
| SATURD PROBLEM STATES | | Coverage per Ton @ 2" 100 SqFt | | \$413.40 /pallet | \$100.80 /yard |
| | BEECHWOOD | Porous Crushed Stone (3/4" - 1")Blend of Tan, Brown & Rusty earthtonesLightweight with a Matte | 60.20 | 67.00 | ¢240.00 |
| 第1738年 | PEBBLE | Bag Details5cuft (20#)60/Pallet | \$8.39 | \$7.89 | \$249.00 |
| | | Weight per Yard 1200 Pounds | | | |
| TO THE OWNER OF THE OWNER | (Stone Bark) | Coverage per Ton @ 2" 250 SqFt | | \$473.40 /pallet | \$149.40 /yard |
| | | Crushed Stone (3/4" - 2")the Blackest stone on the | | | |
| | BLACK | marketwet or dryhas a nice shine and is | \$11.49 | \$10.99 | \$494.00 |
| | CHESTNUT | Bag Details5cuft (25#)60/Pallet | ψ11.43 | ψ10.99 | ψ +34 .00 |
| | | Weight per Yard 1400 Pounds | | | |
| | | Coverage per Ton @ 2" 200 SqFt | | \$659.40 /pallet | \$345.80 /yard |

Prices subject to change without notice

6/15/2022

21355 TELEGRAPH ROAD SOUTHFIELD, MI 48033 P: 248-356-8660 F: 248-356-7653 www.mainslandscapesupply.com



DECORATIVE STONE (pg 2)



BULK DECO STONE IS AVAILABLE FOR DELIVERY ONLY...\$125 DELIVERY CHARGE...2 TON MINIMUM

| Picture | Product | AILABLE FOR DELIVERY ONLY\$125 DE Description | Bag | 60+ Bags | Ton (2000#) |
|--|----------------|--|-----------|------------------|-----------------------------|
| Ficture | Product | | a9 | OOT Days | 1011 (2000#) |
| 13 1 1 TO | BLACK | Crushed Stone (3/4" - 1 1/2")Shiny & Matte Black color with accents of Charcoal, Copper & Burgundy | | | |
| S S S S S S S S S S S S S S S S S S S | RAVEN | , 11 | \$12.59 | 59 \$12.09 | \$344.00 |
| | | Bag Details5cuft (50#)60/Pallet | - | | |
| | | Weight per Yard 2450 Pounds | | | |
| | | Coverage per Ton @ 2" 100 SqFt | | \$725.40 /pallet | \$421.40 /yard |
| | | Crushed Lava Rock (1 - 3")Uniform Charcoal color | | | |
| | BLACK LAVA | (Black when wet)Lightweight porous stone with a Matte finish | \$11.59 | \$11.09 | \$419.00 |
| | PLACK LAVA | Bag Details5cuft (22#)60/Pallet | φ11.J3 | ψ11.U3 | φ413.00 |
| | | Weight per Yard 1200 Pounds | | | |
| | (Black Mesita) | Coverage per Ton @ 2" 250 SqFt | | \$665.40 /pallet | \$251.40 /yard |
| | . / | Crushed Marble Chips (1" - 2")Uniform White color | | | |
| | CANADIEN | with a Shiny texture | | | |
| | MARBLE | Bag Details5cuft (50#)60/Pallet | \$9.49 | \$8.99 | \$194.00 |
| | | Weight per Yard 2400 Pounds | | | |
| 持续 | | Coverage per Ton @ 2" 100 SqFt | | \$539.40 /pallet | \$232.80 /yard |
| | | | | φυυσ.40 /pallet | φ232.00 /yalu |
| ROOM A PAIN | EACTED! | Crush Stone (3/4" - 1 1/2")Blend of Pink, Purple, Peach & BurgundyRugged texture with Matte finish | | | |
| 10 W 10 V 10 M | EASTERN | 5 , 55 | \$9.49 | \$8.99 | \$249.00 |
| 2000年前 | SUNRISE | Bag Details5cuft (50#)60/Pallet | | | += :0:03 |
| | | Weight per Yard 1760 Pounds | | | |
| | | Coverage per Ton @ 2" 150 SqFt | | \$539.40 /pallet | \$219.12 /yard |
| | | Crushed Stone (1" - 2")Blend of Pink, Purple & | | | |
| THE REAL PROPERTY. | FIREFIELD | GreyMatte finish | - \$10.49 | \$9.99 | \$220.00 |
| 《大学》 | | Bag Details5cuft (50#)60/Pallet | | ф 9.99 | \$239.00 |
| SANGE | | Weight per Yard 2500 Pounds | | | |
| | | Coverage per Ton @ 2" 100 SqFt | | \$599.40 /pallet | \$298.75 /yard |
| | | Crushed Granite (1/2" - 1")Dark Gray color (Black | | | Ī |
| | MIDNIGHT | when wet) with glittery specklescontains some Pink | | 1 . | |
| | GRANITE | & White wavy stripes Bag Details | \$11.59 | \$11.59 \$11.09 | \$209.00 |
| | e.wall L | Weight per Yard2700 Pounds | | | ĺ |
| | | g , | | \$665.40 /pollot | \$282.15 /yard |
| | | Coverage per Ton @ 2" 100 SqFt Crushed GravelCharcoal Grey (Black when wet) | | \$665.40 /pallet | φ202.10 /yalu |
| | | with tiny white speckles3-SizesPopular for | | | |
| | | Landscapes, Driveways & Paths | | | |
| (65.5) | ONTARIO | Small (Decomposed) 0" - 1/4"(MfgSand) | \$8.99 | \$8.49 | \$99.00 |
| 200 | TRAP ROCK | Medium (Walk/Driveway) 1/4" - 3/4"(HL1) Large (Landscape) 2" - 4"(Rail Ballast) | Ψ0.00 | Ψ5.75 | Ψυυ.υυ |
| THE RESERVE OF THE PARTY OF THE | | Large (Landscape)2 - 4(Raii Baliast) Bag DetailsNA | | | ĺ |
| | | Weight per Yard 2000 Pounds | | | |
| | (Sml/Med/Lrg) | Coverage per Ton @ 2" 100 SqFt | | \$509.40 /pallet | \$99.00 /yard |
| | | Crushed Quartz (3/4" - 1 1/2")Glossy Pink color with | | | |
| | BILLY 6 | a nice shine | 00.15 | 00.00 | # |
| | PINK QUARTZ | Bag Details5cuft (50#)60/Pallet | \$9.49 | \$8.99 | \$209.00 |
| | | Weight per Yard 2400 Pounds | | | ĺ |
| A CONTRACTOR OF THE PARTY OF TH | | Coverage per Ton @ 2" 100 SqFt | | \$539.40 /pallet | \$250.80 /yard |
| | | | | φοσσ. το /panet | \$200.00 /yara |
| 经验公司 | | Crushed Lava Rock (1 - 3")Uniform Red colorLightweight porous stone with a Matte finish | | | |
| 123 | RED LAVA | | \$9.49 | \$8.99 | \$364.00 |
| | | Bag Details5cuft (17#)60/Pallet | ψ3.43 | ψο.οο | |
| 经验的总数据 | | Weight per Yard 940 Pounds | | | |
| Prices subject to change w | (Red Mesita) | Coverage per Ton @ 2" 300 SqFt | | \$539.40 /pallet | \$171.08 /yard 6/15/2022 |

Prices subject to change without notice

21355 TELEGRAPH ROAD SOUTHFIELD, MI 48033 P: 248-356-8660 F: 248-356-7653 www.mainslandscapesupply.com



DECORATIVE STONE (pg 3)



BULK DECO STONE IS AVAILABLE FOR DELIVERY ONLY...\$125 DELIVERY CHARGE...2 TON MINIMUM

| | | AILABLE FOR DELIVERY ONLY\$125 DI | | | |
|--|-----------------|---|---------|------------------|----------------------------|
| Picture | Product | Description | Bag | 60+ Bags | Ton (2000#) |
| | ROSE GRANITE | Crush Granite (1/2" - 1")Pink color with Black speckles and a small shimmer Bag Details5cuft (50#)60/Pallet | \$9.49 | \$8.99 | \$199.00 |
| 30000000000000000000000000000000000000 | | Weight per Yard2400 Pounds | | Φ500 40 / " · | #000 00 / / |
| | | Coverage per Ton @ 2" 100 SqFt | | \$539.40 /pallet | \$238.80 /yard |
| | ROYAL GORGE | Crushed Stone (3/4" - 1 1/2")Blend of Pink & Peach stones with a Flaky texture Bag Details5cuft (50#)60/Pallet | \$12.59 | \$12.09 | \$334.00 |
| 发展发现的 | | Weight per Yard 2560 Pounds | | | |
| 发展的影響。 | | Coverage per Ton @ 2" 100 SqFt | | \$725.40 /pallet | \$427.52 /yard |
| | SILICA | Round Pebbles (1")Blend of Cream/Tan/White coloring with a slight shine | \$10.49 | \$9.99 | \$269.00 |
| | PEBBLES | Bag Details5cuft (50#)60/Pallet | | | \$ _00.00 |
| 经 经验 | | Weight per Yard 2560 Pounds Coverage per Ton @ 2" 100 SqFt | | \$599.40 /pallet | \$344.32 /yard |
| | | | | ф033.40 /pallet | φ3 44 .32 /yaiu |
| | SLATE | Crushed Slate (1/2" - 2 1/2")Silvery-Gray colorFlat pieces with a smooth, shiny texture | | | |
| | SCAPE | Bag Details5cuft (50#)60/Pallet | \$10.49 | \$9.99 | \$239.00 |
| TO STATE OF THE ST | | Weight per Yard 2400 Pounds | | | |
| | | Coverage per Ton @ 2" 100 SqFt | | \$599.40 /pallet | \$286.80 /yard |
| 学科研究教育发生发生 | | Crushed Stone (3/4" - 1")Uniform Maroon color with | \$10.49 | | |
| ASSESSED OF THE SECOND | SLATE RED | a waxy texture | | \$9.99 | \$219.00 |
| A Common | OLATE RED | Bag Details5cuft (50#)60/Pallet | Ψ10.43 | \$10.49 \$9.99 | Ψ 2 13.00 |
| | | Weight per Yard 2200 Pounds | | | |
| ADDITION OF THE PARTY OF THE PA | (Barn Red) | Coverage per Ton @ 2" 100 SqFt | | \$599.40 /pallet | \$240.90 /yard |
| 是这 | SPANISH | Crushed Baked Clay (1/2-1")Terra Cotta Orange color with a Matte Finish | \$8.39 | \$7.89 | \$189.00 |
| 是否处于 | TILE | Bag Details | · | | V 100100 |
| 万つ十代が | | Weight per Yard 1800 Pounds | | \$472.40 /pollot | \$170.10 hard |
| | | Coverage per Ton @ 2" 150 SqFt | | \$473.40 /pallet | \$170.10 /yard |
| | STAR BLACK | Crushed Gravel (3/4" - 1")Uniform Charcoal color (Black when wet) with a slight shimmer | \$10.49 | \$9.99 | \$229.00 |
| | | Bag Details5cuft (50#)60/Pallet Weight per Yard2500 Pounds | | | |
| | | Coverage per Ton @ 2" 100 SqFt | | \$599.40 /pallet | \$286.25 /yard |
| | | Soft-Edged Crushed Stone available in 2 sizes (1-2" | | possilio /panot | ,200.20 /yara |
| | WALNUT | or 2-4")Earthy blend of Tans & YellowsWaxy | 40.15 | | # 000 00 |
| | PEBBLE | texture that may have small fossils & shells Bag Details5cuft (50#)60/Pallet | \$9.49 | \$8.99 | \$239.00 |
| | | Weight per Yard 2250 Pounds | | | |
| | (Merimac) | Coverage per Ton @ 2" 100 SqFt / 70 SqFt | | \$539.40 /pallet | \$267.68 /yard |
| | WESTERN | Crush Stone (3/4"-1 1/2")Blend of Pink, Purple & PeachMatte finish | \$14.60 | \$14.40 | \$264.00 |
| 美人工工工工工 | SUNRISE | Bag Details5cuft (50#)60/Pallet | \$11.69 | \$11.19 | \$364.00 |
| | | Weight per Yard 1800 Pounds | | | |
| | | Coverage per Ton @ 2" 140 SqFt | | \$671.40 /pallet | \$327.60 /yard |

Prices subject to change without notice

6/15/2022

21355 TELEGRAPH ROAD SOUTHFIELD, MI 48033 P: 248-356-8660 F: 248-356-7653 www.mainslandscapesupply.com



BASEBALL TURF PRODUCTS

ALL BULK ATHLETIC TURF IS AVAILABLE FOR DELIVERY ONLY...5 TON MINIMUM...ALLOW 2-3 BUSINESS DAYS

| Picture | Product | Description | Bag | Full Pallet | Ton |
|-----------|---------------|--|-----------------|------------------|----------------|
| | | Baked Red Clay best for "Non-Slide" Baseball Fields | \$11.49 | \$10.99 | \$100 00 |
| | | Bag Details5cuft (50#)60/Pallet Weight per Yard2200 Pounds | \$11.49 | \$10.99 | \$199.99 |
| | | Coverage per Ton @ 1" 225 sqft | | \$659.40 /pallet | \$219.99 /yard |
| | WARNING | Coarse (3/8") Baked Red Clay used along warning tracks | \$11.49 | \$10.99 | \$199.99 |
| | TRACK CLAY | Bag Details5cuft (50#)60/Pallet Weight per Yard2200 Pounds | Ф11.49 | \$10.99 | φ199.99 |
| Section 1 | | Coverage per Ton @ 1" 225 sqft | | \$659.40 /pallet | \$219.99 /yard |
| | WASHINGTON | Mix of Baked Clay, Raw Clay, & SandBest for "Slide" Fields | \$11.49 | \$10.99 | \$189.99 |
| | FIELD MIX | Bag Details5cuft (50#)60/Pallet Weight per Yard2600 Pounds | \$11.49 | φ10.99 | φ109.99 |
| | | Coverage per Ton @ 1" 210 sqft | | \$659.40 /pallet | \$246.99 /yard |
| | DIAMOND DUST | Grey/Tan Limestone Slurry used for Baseball Fields | \$11.49 | \$10.99 | \$99.99 |
| | ATHELTIC MEAL | Bag Details5cuft (50#)60/Pallet Weight per Yard2600 Pounds | ў і і.49 | φ10.99 | ФЭЭ.ЭЭ |
| | | Coverage per Ton @ 1" 210 sqft | | \$659.40 /pallet | \$129.99 /yard |

| Picture | Product | Description | Bag | Full Pallet |
|--|-----------------|---|---------|-----------------------------------|
| | RAPID DRY | Orange Clay conditioner used to absorb moisture around wet areas Bag Details | \$31.99 | \$29.99 \$1,199.60 /pallet |
| ATHLETIG. TELD MARKE | FIELD MARKER | #1 White Marking Chalk used for striping baseball, soccer & football fields Bag Details | \$11.99 | \$9.99 \$599.40 /pallet |
| and the state of t | MOUND CLAY | Finishing Clay applied over Field Bricks Bag Details40#54/Pallet | \$20.99 | \$18.99 \$1,025.46 /pallet |
| The state of the s | FIELD BRICKS | Red Clay Bricks (4"x8"x2") used around the pitcher's mound & batter's box Bag Details8 Bricks/Bag40/Pallet | \$31.99 | \$29.99 \$1,199.60 /pallet |

CHECK OUT OUR SELECTION OF TURF SEEDS, PLAYGROUND

MULCHES, GOLF SANDS & FERTILIZERS!

6/15/2022

21355 TELEGRAPH ROAD SOUTHFIELD, MI 48033 P: 248-356-8660 F: 248-356-7653 www.mainslandscapesupply.com



BOULDERS & COBBLESTONE

MICHIGAN BOULDERS:

These rocks are glacially rounded Michgan fieldstones that range from 4 Inches to 4 Feet in Size. Most stones are tans, blues, creams, and greys. Customers can hand-pick specific sizes or buy them by the ton. Please review our boulder policies below.

| Picture | Product | Descrip | tion | Individually Selected | | Bulk Per Ton |
|----------------------|-------------------------------|---------------------------------|----------------|--|---------------------|---------------|
| | | Size | 4 - 8" | Per Rock | 50+ RocksPer LB | 1000+ Pounds |
| | MICHIGAN BBLESTONE | Avg Weight per Rocks | 8 Pounds | \$2.00 | \$0.16 | \$124.99 |
| | BBLLOTONL | Avg Rocks per Ton | 250 Rocks | You Pick | Per Visit | Scooped |
| "Grapefruit to Coo | (4 - 8") | Avg Rocks per 10 Lineal Ft | 20 Rocks | Popul | ar for lining flowe | rbeds!! |
| Graponan to Goo | onat | Size | 8" - 12" | Per Rock | 25+ RocksPer LB | 1000+ Pounds |
| | MICHIGAN ELDSTONE | Avg Weight per Rocks | 30 Lbs | \$4.00 | \$0.19 | \$144.99 |
| | BOULDERS | Avg Rocks per Ton | 65 Rocks | • | Per Visit | Scooped |
| "Bowling Ball to Vol | (8" - 12") leyball" | Avg Rocks per 10 Lineal Ft | 12 Rocks | Great fo | r low-profile gard | en walls!! |
| | | Size | 12" - 18" | 1-1999 | Pounds | 2000+ Pounds |
| | MICHIGAN ELDSTONE | Avg Weight per Rocks | 160 Lbs | \$0.21 Individually PickedPer Visit | | \$149.99 |
| | BOULDERS | Avg Rocks per Ton | 12 Rocks | | | Scooped |
| "Basketball to Bead | (12" - 18") ch Ball" | 12" Weighs Ap | | Great for small retaining wa | | • |
| Duononous to Doub | 20.11 | Size | 18" - 24" | 1-1999 | Pounds | 2000+ Pounds |
| | MICHIGAN ELDSTONE | Avg Weight per Rocks | 300 Lbs | \$0 | .25 | \$154.99 |
| | BOULDERS | Avg Rocks per Ton | 7 Rocks | • | ickedPer Visit | Scooped |
| "Beachball to Yoga | (18" - 24") a Ball" | 18" Weighs Ap 24" Weighs Ap | | Great for pr | otecting your law | n from cars!! |
| WWW PYRXX | | 00 D | . \A/ - : - i- | 1-999 | Pounds | 2000+ Pounds |
| | MICHIGAN FIELDSTONE | 36" Boulders Appoximately 15 | • | N/A | N/A | \$199.99 |
| | BOULDERS | 48" Boulders | s Weigh | - | | , , , , , , , |
| | (36" - 48") | Approximately 3000# - 5000# | | Great for garden monuments & focal-poin | | |

6/15/2022

BOULDER POLICIES:

- * Boulders are difficult to estimate. All sizes, weights, and sales quotes are approximate.
- * Customers may be required to put a credit card on file for billing after boulders are selected and weighed.
- * Customers buying "You-Pick" boulders are doing so at their own risk. To prevent injuries, please wear appropriate gloves & shoes.
- * To prevent mistakes, customers may be required to visit our Southfield store to select boulders for your specific project.
- * Please be patient when picking up boulders and scheduling deliveries. Boulders take longer to select and load than other products.
- * Boulders take time to select. Please arrive at our yard AT LEAST 1 HOUR before Closing Time if you'd like to pickup boulders.
- * Dumping boulders WILL CAUSE DAMAGE. We recommend dumping in a "soft" area rather than on hard pavement.
- * To prevent damage during dumping, larger boulders may REQUIRE a forklift delivery.
- * For safety & insurance reasons, **WE DO NOT INSTALL BOULDERS**. If we deliver boulders with a Forklift, we will gladly place them as close to the area as our machine can fit, however, we are a delivery service, not an installation service.

21355 TELEGRAPH ROAD SOUTHFIELD, MI 48033 P: 248-356-8660 F: 248-356-7653 www.mainslandscapesupply.com



WALLSTONE & FLAGSTONE

** ALL FLAGSTONE ORDERS UNDER 1000# WILL BE CHARGED BY THE POUND **

| Wallstone | | Desci | ription | Pound | Sold by the Ton (2000#) |
|-----------|--------------------------|---------------------|----------------------|--------------|-------------------------|
| | | Weight per Pallet | 3000# (1.5 Tons) | | |
| | COLONIAL | Thickness | 1/2" - 6" | \$0.37 | \$369.00 |
| | WALLSTONE | Face Ft per Ton | 20 Face Feet | ψ0.57 | φ309.00 |
| | (AVAILABLE 1-3" or 3-6") | Color / Description | Blue, Green or Lilac | \$738 /Ton | |
| | WESTERN | Weight per Pallet | 3000# (1.5 Tons) | | |
| | MOUNTAIN | Thickness | 1/2" - 6" | \$0.37 | \$369.00 |
| | WALLSTONE | Face Ft per Ton | 20 Face Feet | φυ.51 | \$303.00 |
| | WALLSTONE | Color / Description | Brown/Tan/Rose | \$738 /Ton | |
| | | Weight per Pallet | 3000# (1.5 Tons) | | |
| | TUMBLED WESTERN | Thickness | 1 1/2" | \$0.63 | \$629.00 |
| | MOUNTAIN | Face Ft per Ton | 20 Face Feet | φυ.υσ | ⊅029.00 |
| | (SELECT) | Color / Description | Tumbled Brown/Tan | \$1,258 /Ton | |
| | | Weight per Pallet | 3000# (1.5 Tons) | | |
| | TUMBLED BLUE | Thickness | 1 1/2" | \$0.41 | \$409.00 |
| | STONE | Face Ft per Ton | 20 Face Feet | φυ.41 | Ψ403.00 |
| | (SELECT, FULL COLOR) | Color / Description | Tumbled Blue/Full | \$818 /Ton | |

** FACE FEET COVERAGE BASED ON 12" THICK WALL...FULL PALLETS WILL HAVE CRUMBS **

| Irregular | Flagstone | Descr | iption | Pound | Sold by the Ton (2000#) |
|-----------|---|--|--|-------------------------------|-------------------------------|
| X | OHIO BLUE FLAGSTONE | Weight per Pallet Thickness Square Ft per Ton Color / Description | 3000# (1.5 Tons) 1" - 1.5" 100 SqFt Blue/Grey | \$0.54 \$1,078 /Ton | \$539.00 |
| | CANADIEN FLAGSTONE (PREMIUWSMOOTH) | Weight per Pallet Thickness Square Ft per Ton Color / Description | 5000# (2.5 Tons) 1 1/2" - 2" 75 - 100 SqFt Grey/Charcoal/Buff | \$0.58 \$1,158 /Ton | \$579.00 LIMITED AVAILABILITY |
| | PENNSYLVANIA FLAGSTONE (FULL COLOR) | Weight per Pallet Thickness Square Ft per Ton Color / Description | 3000# (1.5 Tons) 1 1/4" - 2" 75 - 100 SqFt Green/Full Color | \$0.55 \$1,098 /Ton | \$549.00 |
| | PENNSYLVANIA FLAGSTONE (LILAC COLOR) | Weight per Pallet Thickness Square Ft per Ton Color / Description | 3000# (1.5 Tons) 1 1/4" - 2" 75 - 100 SqFt Lilac | \$0.56 \$1,118 /Ton | \$559.00 |

| Dimensional Flagstone | | Description | | Sold by the Square Foot | |
|-----------------------|------------------|---------------------|--------------------------|-------------------------|--------------|
| | | Weight per Pallet | Weight per Pallet Varies | | Full Pallets |
| | PENNSYLVANIA CUT | Thickness | 1 1/2" Nominal | \$12.99 | \$11.99 |
| | FULL COLOR | Available Sizes | 1'x1' 1'x2' 2'x2' | Ţ12.99 | פפ.ווק ן |
| | (NATURAL CLEFT) | Color / Description | Green/Full Color | | |
| | | Weight per Pallet | Varies | Loose | Full Pallets |
| | PENNSYLVANIA CUT | Thickness | 1 1/2" Nominal | \$13.99 | \$12.99 |
| N. L. L. | TRUE BLUE | Available Sizes | 1'x1' 1'x2' 2'x2' | Φ13.33 | \$12.99 |
| | (NATURAL CLEFT) | Color / Description | Blue | | |

** THERMAL FINISH CUT STONE AVAILABLE FOR SPECIAL ORDER...CALL FOR PRICING **

| Belgium Blocks | | Description | | Sold by the Blocks | |
|--|----------------------|-------------------|--------------------------|--------------------|-------------|
| | | Stones per Pallet | Varies | Each | 100+ Blocks |
| Section 1 | BELGIUM BLOCKS | Size | 4" x 5" x 9" | \$13.99 | \$12.99 |
| STATE OF THE PARTY | (WHITE, PINK, BLACK) | Description | Granite Blocks for Curbs | φ13.33 | φ12.99 |
| | | Colors | White, Pink, Black | | |

21355 TELEGRAPH ROAD SOUTHFIELD, MI 48033 P: 248-356-8660 F: 248-356-7653 www.mainslandscapesupply.com



LEDGEROCK

CANADIEN CARAMEL LEDGEROCK

| Product | Description | Specifications | Sold by the Ton | 45 Ton Direct Shipment |
|-----------------------------------|---|---|-----------------|------------------------|
| WALL MATERIAL (9-12" THICK) | These beautiful limestone outcroppings are fantastic for retaining walls, seawalls, steps, and hillside accent pieces. They have a variety of earthtones that | Weighs 165 Pounds per Cubic FtMost | \$189.00 | \$159.00 |
| STEP MATERIAL (6-8" THICK) | include greys, tans, creams & chocolates. We offer this stone for pickup, delivery, or direct-shipment throughout the entire State of Michigan. | OIZEU SIADS | \$259.00 | \$219.00 |











- ** This is a naturally quarried product...Color & Texture variations will occur in natural stone
- ** Direct Shipment prices based on delivery to Macomb, Oakland & Wayne Counties. Call for pricing on delivery to other regions
- ** Customer must unload truck within 2 hours...Anything over 2 Hours will be charged at \$200/hour
- ** Direct Shipments must be pre-paid before dispatching...please allow 3-5 business days for delivery

6/15/2022

21355 TELEGRAPH ROAD SOUTHFIELD, MI 48033 P: 248-356-8660 F: 248-356-7653 www.mainslandscapesupply.com



PAVER ACCESSORIES

| Picture | Product | Description | | 1 Gallon | 5 Gallon |
|--|--------------------------|--|---|---------------|------------------|
| | PAVER SEALER | protects against stains, and protects pave crumbling. Please read instructions b Available Sizes | A Semi-Gloss, Oil-Based sealer that enhances the color of brick, protects against stains, and protects pavers from chipping & crumbling. Please read instructions before applying. Available Sizes | | |
| | (SEAL KING) | Coverage per GallonApproximal | | | |
| Xyloi Xylene | XYLENE STRIPPER | Xylene is used strip previous layers of seal concrete. Please read instructions be | | 1 G | allon |
| | | Available Sizes1 Gallon | | \$31 | .99 |
| Appeal and the second s | | Coverage per GallonApproximat | tely 125 sqft | | |
| Picture | Product | Description | | Each | Case (12) |
| III CONTRACTOR OF THE PARTY OF | CONSTRUCTION ADHESIVE | Use this construction adhesive to lock brick ar product has amazing strength, is weather-p | \$8.39 | \$89.99 | |
| V | (SRW10.5 OZ) | Coverage per 10.5 oz Tube15 lineal ft | at a 3/8" wide bead | | |
| E Cillian | CONSTRUCTION ADHESIVE | Use this construction adhesive to lock brick ar product has amazing strength, is weather-p | U | \$12.99 | \$136.99 |
| 4 | (SRW29 OZ) | Coverage per 29 ozTube 42 lineal ft | at a 3/8" wide bead | | |
| | | 1ONESAND polymeric sand is a specially formulated, high-performance mix of calibrated | Colors | Bag | Pallet (63 Bags) |
| 10NESAND | ONE-SAND | sands, polymers, and binding agents designed to fill and firmly bind paver joints. 10neSand's superior | Canvas Beige | \$32.99 | \$31.99 |
| ELECTION OF THE PARTY OF THE PA | Polysand, Heavy | performance and durability is ideal for all newly installed pavers or slabs, as well as paver joint | Granite Grey | \$34.99 | \$33.99 |
| Principle Control of C | | replacement on existing walkways, patios or even sloped driveways. 1OneSand remains stable and just | Absolute Black | \$39.99 | \$38.99 |
| | (OAKS50#) | flexible enough, maintaining its durability and flexibility in the most extreme weather conditions | Urban White | \$39.99 | \$38.99 |
| Picture | Product | Description | Each | Case (10 Pcs) | |
| AAAAA | DIAMOND PAVER EDGE | Descrption | | \$23.99 | \$22.99 |
| | | Extra Stakes & Connec \$1.49 per SpikeCo | onnectors N/A | Includes | 4 Spikes |

Prices subject to change without notice

6/15/2022



MSI ARTERRA PORCELAIN PAVERS



















Low Maintenance

High Wear Rating

Freeze/Thaw Resistant

Slip Resistant

UV Resistant

Strong

Stain Resistant

Limited Warranty

| | Rating Resista | iii Nesistant Resistant | Resistai | nt warranty |
|-----------------------|----------------------------|---|------------------------|---------------------------|
| P | avers | Description | Full Crate | 3+ Crates |
| | BENTON ANTHRACITE | Benton Anthracite Arterra Pavers feature deep charcoal hues in a subtle, elegant pattern. Offered with a matte finish, these porcelain pavers are perfect for projects both indoors and outdoors, and they are suitable for commercial and residential properties. | \$9.99 per SqFt | \$8.99 per SqFt |
| | PAVERS | Size 24" x 24" x 2cm | | |
| THE PARTY | | SqFt per Crate 256 SqFt | \$2,557.44 /crate | \$2,301.44 /crate |
| | BLUESTONE ASSORTED | Bluestone Arterra Pavers offer an elegant deep blue-grey palette & flattering matte finish. This paver looks & feels like natural bluestone but has the easy care & durability of porcelain - making it perfect for busy commercial spaces and homes, indoors and outdoors. | \$11.49 per SqFt | \$10.49 per SqFt |
| | PAVERS | Size Assorted Sizes2cm SqFt per Crate 240 SqFt | \$2,757.60 /crate | \$2,517.60 /crate |
| | GOLDEN WHITE | Golden White Arterra Pavers feature soothing tones of grays, greige, beige, cream & hints of blue in a matte finush. They are suitable for both interior and exterior design projects including patios, walkways, entry ways, showers, and other features. | \$9.99 per SqFt | \$8.99 per SqFt |
| | PAVERS | Size 24" x 24" x 2cm SqFt per Crate 320 SqFt | \$3,196.80 /crate | \$2,876.80 /crate |
| | PRAIA CARRARA PAVERS | Praia Carrara Arterra Pavers feature an authentic white marble look with subtle grey veining for a modern take on a timeless classic. Offered in an 24x24" oversized format with an elegant matte finish, this durable and low-maintenance porcelain paver is perfect for residential & light commercial projects including patios, walkways, floors & pools. Size 24" x 24" x 2cm | \$9.99 per SqFt | \$8.99 per SqFt |
| Control of the second | | SqFt per Crate 256 SqFt | \$2,557.44 /crate | \$2,301.44 /crate |
| | QUARZO GRAY PAVERS | Ouarzo Gray Arterra Pavers feature tonal variations reminiscent of natural quartz. These pavers offer the beauty of natural looking stone with the benefits of porcelain. Install these beautiful pavers in busy kitchens and baths, around the pool and outdoor kitchen, common areas when you want a continuous flow of flooring from indoors to out. Size 24" x 24" x 2cm | \$10.49 per SqFt | \$9.49 per SqFt |
| | | SqFt per Crate 256 SqFt | \$2,685.44 /crate | \$2,429.44 /crate |

SPECIAL ORDER PORCELAIN PAVERS



Beton Blanco \$9.99/SqFt 256 SqFt/Crate



Mystic Multicolor \$9.99/SqFt 224 SqFt/Crate



Praia Crema \$9.99/SqFt 256 SqFt/Crate



Tiera Ivory \$11.49/SqFt 240 SqFt/Crate

21355 TELEGRAPH ROAD SOUTHFIELD, MI 48033 P: 248-356-8660 F: 248-356-7653 www.mainslandscapesupply.com 6/15/2022



MSI NATURAL STONE PAVERS

THESE NATURAL STONE PAVERS ARE SAW-CUT FOR A FORMAL APPEARANCE AND HAVE A UNIFORM THICKNESS FOR EASY INSTALLATION.

| Cut Natura | I Stone Pavers | Des | cription | Full Crate | 5+ Crates |
|-----------------------|--------------------------------|---|--|---------------------|---------------------|
| | WHITE MIST GRANITE | White Mist Granite Pavers boast a white-cool color palette with a pattern of grey mist that works to add both depth and dimension into your space, making it the ideal paver for a variety of applications. | | \$15.99 per SqFt | \$14.99 per SqFt |
| | PAVERS | Size SqFt per Crate | Assorted Sizes2cm 160 SqFt | \$2,558.40 /crate | \$2,398.40 /crate |
| | CARRIBEAN BLUE LIMESTONE | color tones with soften edges a classic, yet eye-catching | ure an assortment of ocean-blue and corners. These pavers offer look that is ideal for walkways, id pool areas. | \$12.49 per SqFt | \$11.49 per SqFt |
| | PAVERS | Size SqFt per Crate | Assorted Sizes2cm 160 SqFt | \$1,998.40 /crate | \$1,838.40 /crate |
| | COSMIC BLACK | greys, the veining is eye-cato pattern. Cosmic Black Pave | varying dark tones of black and hing without creating too bold of a ers are ideal for front entryways, is, and a variety of applications. | \$13.99 per SqFt | \$12.99 per SqFt |
| | PAVERS | Size SqFt per Crate | Assorted Sizes2cm 160 SqFt | \$2,238.40 /crate | \$2,078.40 /crate |
| MOUNTAIN BLUESTONE | | tones. Sandstone pavers are with exposure to harsh weath | s feature mid-tone blueish gray tough, and remain beautiful even her conditions. Suitable for patios, all cladding, and retaining walls. | \$13.29 per SqFt | \$12.29 per SqFt |
| | PAVERS | Size SqFt per Crate | Assorted Sizes2cm 160 SqFt | \$2,126.40 /crate | \$1,966.40 /crate |

SPECIAL ORDER NATURAL CUT PAVERS



Gray Mist Granite \$15.99/SqFt 160 SqFt/Crate



Mayra White Limestone \$13.99/SqFt 160 SqFt/Crate



Silver Travertine \$15.99/SqFt 126 SqFt/Crate



Cosmic Gray Marble \$14.29/SqFt 160 SqFt/Crate



Cosmic White Marble \$14.29/SqFt 160 SqFt/Crate

THESE NATURAL FLAGSTONE STEPPING STONES ARE PRE-SHAPED IN AN IRREGULAR PATTERN FOR A RUSTIC APPEARANCE AND PERFECT FOR STEPPING STONES.

| Flagstone Stepping Stones | | Descr | Description | | Full Crate (56+) |
|---------------------------------|----------------------------------|--------------------------|--------------------------------|-----------------|------------------|
| | | Size Pieces per Crate | 12" x 18" Nominal 56 Stones | \$10.99 | \$10.49 |
| VENETIAN GRAY STEPPING STONE | RUSTIC CANYON STEPPING STONES | | | \$615.44 /crate | \$587.44 /crate |

21355 TELEGRAPH RUAD SOUTHFIELD, MI 48033 P: 248-356-8660 F: 248-356-7653 www.mainslandscapesupply.com



COLONNADE PAVERS (60mm)











Greyfield

Sandalwood

Timberwood

Onyx (6x9 Only)

SPECIAL ORDER COLORS



Silversand

4/1/2022

| Product | Sizes | Packaging | Layer | Full Pallets | 6+ Pallets |
|------------|-----------------|---------------------------------------|----------------|------------------|------------------|
| | Square | SqFt/Pallet104 sqft (360 Sq, 144 Sml) | | ¢ E 00 | ¢4 Ο 4 |
| | 6" x 6" | SqFt/Strap 11.56 sqft (40 Sq, 16 Sml) | \$6.77 | \$5.09 | \$4.84 |
| | Small Rect | Layers/Pallet 9 Layers per pallet | per SqFt | per SqFt | per SqFt |
| | 3" x 6" | Pallet Weight 2925 Pounds | \$78.26 /layer | \$529.36 /pallet | \$502.89 /pallet |
| | | SqFt/Pallet105 sqft (288 Bricks) | | ¢E 00 | ¢ 4 O 4 |
| | Lrg Rect | SqFt/Strap 11.67 sqft (32 Bricks) | \$6.77 | \$5.09 | \$4.84 |
| | 6" x 9" | Layers/Pallet 9 Layers per pallet | per SqFt | per SqFt | per SqFt |
| | | Pallet Weight 2826 Pounds | \$79.00 /layer | \$534.45 /pallet | \$507.73 /pallet |
| | Jumbo Sq | SqFt/Pallet98 sqft (180 Bricks) | | ¢ E 00 | ¢4 Ο 4 |
| | 9" x 9" | SqFt/Strap 10.9 sqft (20 Bricks) | NA | \$5.09 | \$4.84 |
| | 9 1 9 | Layers/Pallet 9 Layers per pallet | per SqFt | per SqFt | per SqFt |
| | (Special Order) | Pallet Weight 2750 Pounds | Pallets Only | \$498.82 /pallet | \$543.99 /pallet |
| | Jumbo Rect | SqFt/Pallet104 sqft (144 Bricks) | | ¢ E 00 | ¢ 4 0 4 |
| | 9" x 12" | SqFt/Strap 11.56 sqft (16 Bricks) | NA | \$5.09 | \$4.84 |
| | 9 X 12 | Layers/Pallet 9 Layers per pallet | per SqFt | per SqFt | per SqFt |
| 60mm Thick | (Special Order) | Pallet Weight 2936 Pounds | Pallets Only | \$529.36 /pallet | \$502.89 /pallet |

21355 TELEGRAPH ROAD SOUTHFIELD, MI 48033 P: 248-356-8660 F: 248-356-7653 www.mainslandscapesupply.com

1-888-89-MAINS

Special order colors: Full pallets only, delivery only, pre-paid only, allow 3-5 business days

**No returns Prices subject to change without notice

**Measurements are approximate, not actual



NUEVA SLAB (50mm)



STOCKED COLORS









Champagne

Marble Grey

Milano

Onyx (8x16 Only)

SPECIAL ORDER COLORS





Chestnut (8x16 Only)

Greyfield

4/1/2022

| Product | Sizes | Packaging | Layer | Full Pallets | 8+ Pallets |
|--------------------|----------------------------|---|-----------------|------------------|------------------|
| | Lrg Rect | SqFt/Pallet129.2 sqft (20 Lrg, 30 Sq, 30 Sml) | | | |
| 16" x 24 Square | | SqFt/Layer12.9 sqft (2 Lrg, 3 Sq, 3 Sml) | \$8.50 | \$6.39 | \$6.07 |
| 16" x 16" | 16" x 16" Small Rect | Layers/Pallet10 Layers per pallet | per SqFt | per SqFt | per SqFt |
| | 8" x 16" | Pallet Weight3036 Pounds | \$109.63 /layer | \$825.59 /pallet | \$784.31 /pallet |
| | | SqFt/Pallet129.2 sqft (150 Sml Rect) | | | |
| | Small Rect 8" x 16" | SqFt/Layer12.9 sqft (15 Sml) | \$8.50 | \$6.39 | \$6.07 |
| | | Layers/Pallet10 Layers per pallet | per SqFt | per SqFt | per SqFt |
| 50mm Thick | | Pallet Weight3025 Pounds | \$109.63 /layer | \$825.59 /pallet | \$784.31 /pallet |

21355 TELEGRAPH ROAD SOUTHFIELD, MI 48033 P: 248-356-8660 F: 248-356-7653 www.mainslandscapesupply.com



RIALTO SLAB (50mm)













Champagne

Marble Grey

Milano

Onyx (8x16 Only)

SPECIAL ORDER COLORS







Mackinaw

Greyfield

Chestnut (8x16 Only)

4/1/2022

| Product | Sizes | Packaging | Layer | Full Pallets | 8+ Pallets |
|------------|----------------------------|---|-----------------|------------------|------------------|
| | Lrg Rect | SqFt/Pallet129.2 sqft (20 Lrg, 30 Sq, 30 Sml) | | | |
| | 16" x 24" Square | SqFt/Layer12.9 sqft (2 Lrg, 3 Sq, 3 Sml) | \$8.50 | \$6.39 | \$6.07 |
| | 16" x 16" Small Rect | Layers/Pallet 10 Layers per pallet | per SqFt | per SqFt | per SqFt |
| | 8" x 16" | Pallet Weight3063 Pounds | \$109.63 /layer | \$825.59 /pallet | \$784.31 /pallet |
| | | SqFt/Pallet129.2 sqft (150 Sml Rect) | | | |
| | Small Rect 8" x 16" | SqFt/Layer12.9 sqft (15 Sml) | \$8.50 | \$6.39 | \$6.07 |
| | 0 1 10 | Layers/Pallet10 Layers per pallet | per SqFt | per SqFt | per SqFt |
| | | Pallet Weight 3025 Pounds | \$109.63 /layer | \$825.59 /pallet | \$784.31 /pallet |
| | Lrg Rect | SqFt/Pallet129.2 sqft (50 Lrg) | | _ | _ |
| | 16" x 24" | SqFt/Layer12.9 sqft (5 Lrg) | NA | \$6.39 | \$6.07 |
| | | Layers/Pallet 10 Layers per pallet | per SqFt | per SqFt | per SqFt |
| 50mm Thick | (Special Order) | Pallet Weight3076 Pounds | | \$825.59 /pallet | \$784.31 /pallet |

21355 TELEGRAPH ROAD SOUTHFIELD, MI 48033
P: 248-356-8660 F: 248-356-7653
www.mainslandscapesupply.com

Special order colors: Full pallets only, delivery only, pre-paid only, allow 3-5 business days
No returns Prices subject to change without notice

**No returns

**Measurements are approximate, not actual

MAIN'S OAKS PAVERS...SPECIAL ORDEMADE IN USA. LANDSCAPE SUPPLY ON 1-1-OW 3-7 DAYS.

NUEVA PAVER (60mm)



\$6.69 /sqft Sml Rect: 103.4 SqFt/Pallet 103.4 SqFt/Pallet 103.4 SqFt/Pallet

NUEVA PAVER (80mm)



NUEVA XL SLAB (60mm)



\$6.79 /sqft 24x36: 116.3 SqFt/Pallet

RIALTO (80mm)



\$6.99 /sqft Rect: 77.5 SqFt/Pallet 77.5 SqFt/Pallet

RIDGEFIELD SMOOTH (70mm)



\$5.99 /sqft 3-Piece: 93 SqFt/Pallet 8x12: 104 SqFt/Pallet





THESE PAVERS ARE AVAILABLE FOR DELIVERY ONLY.
ALL SPECIAL ORDERS MUST BE PRE-PAID, ARE NONREFUNDABLE, COME IN FULL-PALLETS ONLY, AND ARE
GENERALLY DELIVERED IN 5-10 BUSINESS DAYS.

21355 TELEGRAPH ROAD SOUTHFIELD, MI 48033 : 248-356-8660 F: 248-356-765 ww.mainslandscapesupply.co

MAIN'S OAKS PAVERS...SPECIAL ORDEMADE IN CANADA-

MOLINA SLAB (60mm)



\$6.79 /sqft 3-Piece: 93 SqFt/Pallet 6x12: 93 SqFt/Pallet

MONTEREY SLAB (60mm)



\$6.99 /sqft | Sml Rect: 103.4 SqFt/Pallet 103.4 SqFt/Pallet 103.4 SqFt/Pallet 103.4 SqFt/Pallet

ETERNA (100mm)



100X300: 64 SqFt/Pallet 100X400: 57 SqFt/Pallet 57 SqFt/Pallet 200X600: 62 SqFt/Pallet 400X600: 64.6 SqFt/Pallet

CASSINA COPING (70mm)



MOLINA (80mm)



\$9.49 /sqft | 69.8 SqFt/Pallet | 12x24: 69.8 SqFt/Pallet | 69.8 SqFt/P

RIDGEFIELD PLUS (70mm)



\$5.99 /sqft 3-Piece: 93 SqFt/Pallet

MARKET (80mm)



\$9.69 /sqft 1-Piece: 69.8 SqFt/Pallet

OASIS COPING



21355 TELEGRAPH ROAD SOUTHFIELD, MI 48033 : 248-356-8660 F: 248-356-765 ww.mainslandscapesupply.co



LAREDO WALL









STOCKED COLORS









Chartan

Greystone

Sandalwood

Onyx

SPECIAL ORDER COLORS



Champagne

4/1/2022

| Product | Size | Packaging | Each | Full Pallet | 6+ Pallet |
|---------|-------------|-----------------------------|---------------------|--|--|
| | | Units/ Pallet | \$4.39 per piece | \$4.29 per piece \$411.84 /pallet | \$4.14 per piece \$397.44 /pallet |
| | Wyevale | 24"x24"x3"150#Natural Color | | NA | |
| | Pillar Caps | 28"x28"x3"210#Natural Color | NA | | |

Prices subject to change without notice
21355 TELEGRAPH ROAD SOUTHFIELD, MI 48033
P: 248-356-8660 F: 248-356-7653
www.mainslandscapesupply.com



ORTANA WALL



STOCKED COLORS







Desert

Greyfield

Sandalwood

SPECIAL ORDER COLORS







Mountain

Timberwood

Onyx

4/1/2022

| Product | Size | Packaging | Each | Full Pallet | 6+ Pallets |
|--|--|---------------|-------------------------|--|--------------------------------|
| | Tapered Unit 8"Wx6"Tx12"D | Units/ Pallet | \$6.39 per piece | \$6.29 per piece \$0.00 /pallet | \$6.14 \$377.40 /pallet |
| | Standard Unit 8"Wx6"Tx12"D Special Order | Units/ Pallet | \$6.39 per piece | \$6.29 per piece \$0.00 /pallet | \$6.14 \$377.40 /pallet |
| | 90* Corner 12"Wx6"Tx8"D | Units/ Pallet | \$7.19 per piece | \$7.09 per piece \$0.00 /pallet | \$6.94 \$170.16 /pallet |
| | 2ft Coping 24"Wx3"Tx12"D Special Order | Units/ Pallet | \$9.49 per piece | \$9.39 per piece \$0.00 /pallet | \$9.24 \$450.72 /pallet |
| A STATE OF THE PARTY OF THE PAR | 1ft Coping 12"Wx3"Tx12"D | Units/ Pallet | \$5.29 per piece | \$5.19 per piece \$0.00 /pallet | \$5.04 |

21355 TELEGRAPH ROAD SOUTHFIELD, MI 48033 P: 248-356-8660 F: 248-356-7653
www.mainslandscapesupply.com
special order colors: Full paliets only, delivery only, pre-paid only, allow



NUEVA 75 WALL



SPECIAL ORDER COLORS







Marble Grey



Onyx (Coping Only)

4/1/2022

| Product | Size | Pack | aging | Full Pallet | 4/1/2022 6+ Pallets |
|---|---|---|--|---|--|
| 16" Unit 20" Unit 20" End Unit 24" Unit | 15.75"Wx2.95"Tx11.8"D 36 Pounds 19.7"Wx2.95"Tx11.8"D 42.5 Pounds 19.7"Wx2.95"Tx11.8"D 48.5 Pounds 23.6"Wx2.95"Tx11.8"D 50 Pounds | | Pallet Packaging SqFt per Pallet 19.5 SqFt Linear Ft per Pallet 78 LinFt Pieces per Pallet 12 of Each Size Weight per Pallet 2589 Pounds | \$18.39 per SqFt \$358.61 /pallet | \$16.55 per SqFt \$322.74 /pallet |
| Coping Unit Coping End | 23.6"Wx3"Tx13.4"D 78 Pounds | Layer Packaging SqFt per Layer1.5 SqFt Linear Ft per Layer5.9 LinFt Pieces per Layer2 Unit / 1 End Weight per Layer234 Pounds Layers per Pallet8 Layers | Pallet Packaging SqFt per Pallet 12 SqFt Linear Ft per Pallet47.2 LinFt Pieces per Pallet16 Unit / 8 End Weight per Pallet 1872 Pounds | \$10.89 Each \$261.36 /pallet | \$9.80 Each \$235.22 /pallet |

21355 TELEGRAPH ROAD SOUTHFIELD, MI 48033 P: 248-356-8660 F: 248-356-7653 www.mainslandscapesupply.com

1-888-89-MAINS

Special order colors: Full pallets only, delivery only, pre-paid only, allow 3-5 business days

"Ivleasurements are approximate, not actua



NUEVA 150 WALL



SPECIAL ORDER COLORS







Champagne

Marble Grey

Onyx (Coping Only)

4/1/2022

| | | | - | | 4/1/2022 |
|---|----------------------|--|---|-------------------------------------|---|
| Product 16" Unit 20" Unit 20" End Unit | 19.7"Wx5.91"Tx11.8"D | | Pallet Packaging SqFt per Pallet 26 SqFt Linear Ft per Pallet 52.5 LinFt Pieces per Pallet 8 of Each Size Weight per Pallet 2832 Pounds | \$18.39 per SqFt \$478.14 /pallet | \$16.55 per SqFt \$430.33 /pallet |
| Coping Unit Coping End | 23 6"Wx3"Tx13 4"D | Layer Packaging SqFt per Layer 1.5 SqFt Linear Ft per Layer 5.9 LinFt Pieces per Layer 2 Unit / 1 End Weight per Layer 234 Pounds Layers per Pallet 8 Layers | Pallet Packaging SqFt per Pallet 12 SqFt Linear Ft per Pallet47.2 LinFt Pieces per Pallet16 Unit / 8 End Weight per Pallet 1872 Pounds | \$10.89 Each \$261.36 /pallet | \$9.80 Each \$235.22 /pallet |

21355 TELEGRAPH ROAD SOUTHFIELD, MI 48033 P: 248-356-8660 F: 248-356-7653
www.mainslandscapesupply.com
"Special order colors: Full pallets only, delivery only, pre-paid only, allow 3-5 busines

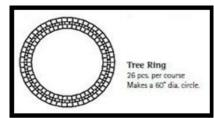


MODECO ONE WALL









SPECIAL ORDER COLORS









Sandstone Chartan Greystone Onyx

4/1/2022

| Product | Size | Packaging | Each | Full Pallet | 6+ Pallet |
|-------------|---------------|--------------------------------------|-----------|------------------|------------------|
| | | Units/ Pallet180 pieces per pallet | | | |
| San Control | Standard Unit | Weight/ PieceApprox 12.2 pounds each | \$3.39 | \$3.29 | \$3.14 |
| | 7.25"Wx3.5"Tx | Pallet Weight2196 Pounds | per piece | per piece | per piece |
| | 7.25"D | Exposed Face Area1/6 Sq Face Ft | | \$592.20 /pallet | \$565.20 /pallet |

Prices subject to change without notice
21355 TELEGRAPH ROAD SOUTHFIELD, MI 48033 P: 248-356-8660 F: 248-356-7653 www.mainslandscapesupply.com



MODAN WALL



SPECIAL ORDER COLORS



Champagne



Marble Grev



Cloudburst




Twilight 4/1/2022

| | IVIAID | ie drey | iwiligiit | | 4/1/2022 |
|-------------|---|---|--|-------------------------------------|-------------------------------------|
| Product | Size | Pack | caging | Full Pallet | 6+ Pallets |
| 660 Unit | 26"Wx4.3"Tx8.6"D 80 Pounds | | | | |
| 550 Unit | 21.6"Wx4.3"Tx8.6"D 67 Pounds 17.3"Wx4.3"Tx8.6"D | Layer Packaging SqFt per Layer9.4 SqFt Linear Ft per Layer26 LinFt Pieces per Layer4 of Each Size | Pallet Packaging SqFt per Pallet 28.1 SqFt Linear Ft per Pallet 78 LinFt Pieces per Pallet 12 of Each Size | \$17.79 per SqFt | \$16.01 per SqFt |
| 440 Unit | 53 Pounds | Weight per Layer 961 Pounds Layers per Pallet 3 Layers | Weight per Pallet 2884 Pounds | \$499.90 /pallet | \$449.91 /pallet |
| 330 Unit | 13"Wx4.3"Tx8.6"D 40 Pounds | | | | |
| | 17.3"Wx4.3"Tx8.6"D 53 Pounds | Layer Packaging SqFt per Layer8.3 SqFt Linear Ft per Layer23 LinFt Pieces per Layer16 Pieces Weight per Layer848 Pounds | Pallet Packaging SqFt per Pallet 25 SqFt Linear Ft per Pallet 69.3 LinFt Pieces per Pallet 48 Pieces Weight per Pallet 2544 Pounds | \$8.39 Each \$402.72 /pallet | \$7.55 Each \$362.45 /pallet |
| Linear Unit | | Layers per Pallet3 Layers | | | |

Prices subject to change without notice
21355 TELEGRAPH ROAD **SOUTHFIELD, MI 48033** P: 248-356-8660 F: 248-356-7653 www.mainslandscapesupply.com



NUEVA STEP



STOCKED COLORS



Champagne



Marble Grey



Cloudburst



Onyx

4/1/2022

| Product | Size | Packaging | Each |
|---------|----------------------|-------------------------------------|-----------|
| | | Units/ Pallet 4 pieces per pallet | _ |
| | | Weight/ PieceApprox 360 pounds each | \$89.99 |
| | Tx 15.75D Nominal | Pallet Weight1440 Pounds | Ψ = 0 = 0 |
| | | Exposed Face AreaModular (Varies) | per piece |

21355 TELEGRAPH ROAD
SOUTHFIELD, MI 48033
P: 248-356-8660 F: 248-356-7653
www.mainslandscapesupply.com
Special order colors: Full pallets only, delivery only, pre-paid only, allow 3-5



FRONTERRA CURB







SPECIAL ORDER COLORS



Chartan





Greystone Onyx 4/1/2022

| Product | Size | Packaging | Each | Full Pallet | 6+ Pallets | |
|--|----------------------|--------------------------------------|------------------|------------------|------------------|--|
| | | Units/ Pallet 108 pieces per pallet | | | | |
| No. of the last of | 15L" x 4"W" x 6"T | Weight/ PieceApprox 27.3 pounds each | \$6.49 \$6.39 | \$6.39 | \$6.24 | |
| | Nominal | Pallet Weight2946 Pounds | per piece | per piece | per piece | |
| | | Exposed Face Area1.22 Linear Ft | | \$690.12 /pallet | \$673.92 /pallet | |

Prices subject to change without notice 21355 TELEGRAPH ROAD SOUTHFIELD, MI 48033 P: 248-356-8660 F: 248-356-7653 www.mainslandscapesupply.com



ARIA STEP



STOCKED COLORS



Champagne (Textured)



Greyfield (Textured)



Milano (Textured)

SPECIAL ORDER COLORS



Champagne (Smooth)



Greyfield (Smooth)



Milano (Smooth)

| 1/1 | Inc | 2 |
|-----|-----|------|
| 4/1 | /ZU |) Z. |

| Product | Size | Packaging | E | ach |
|---------------------------|-------------------|-------------------------------------|-----------|----------------|
| | | Units/ Pallet 8 pieces per pallet | was | NOW!! |
| | 48"Lx6.5"Tx | Weight/ PieceApprox 400 pounds each | | ¢ E0.00 |
| Toytured | 15.75D Nominal | Pallet Weight3200 Pounds | \$89.99 | \$59.99 |
| Textured | | Exposed Face AreaModular (Varies) | per piece | |
| | | Units/ Pallet 8 pieces per pallet | was | NOW!! |
| | 48"Lx6.5"Tx | Weight/ PieceApprox 400 pounds each | | # |
| | 15.75D Nominal | Pallet Weight3200 Pounds | \$99.99 | \$69.99 |
| Smooth (Special Order) | | Exposed Face AreaModular (Varies) | per piece | |

21355 TELEGRAPH ROAD
SOUTHFIELD, MI 48033
P: 248-356-8660 F: 248-356-7653
www.mainslandscapesupply.com
Special order colors: Full pallets only, delivery only, pre-paid only, allow 3-5 business days



WALLS & STEPS



| Picture | Wall Product | Description | Per Block | Full Pallet |
|--|----------------------------|---|-----------|--------------------------------|
| WINDSOR GARDEN WALL Gray, Gray/Char, Tan, Tan/Char, Red, Red/Char | | Size | N/A 2022 | |
| | CINDER BLOCK (LARGE) | Size8"W x 8"H x 16"L Units per Pallet72 Units | \$2.99 | \$2.84 \$204.52 /pallet |



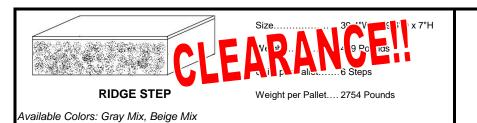
| Picture | Product | Description | Price |
|---------|-----------------|--------------------------|---------------------|
| | 3 FOOT STEP | Size | \$69.99 |
| | 4 FOOT STEP | Size | \$89.99 |
| | 2-STEP RISER | Used to build-up 2 steps | \$19.99 per Pair |
| | 3-STEP RISER | Used to build-up 3 steps | \$29.99 per Pair |
| | SPLASH BLOCK | Size3"H x 11"W x 30"L | \$18.99 |

6/15/2022



BESTWAY PATIO STONES

| Picture | Product | Description | Per Piece | Full Pallet |
|-----------------------------|------------------------|-------------------------------|-----------|------------------|
| 187 W 2016 | | Size 24"W x 24"L x 1.75"H | | |
| At free property | FLAGSTONE | SqFt per Stone 4 SqFt | | |
| I Suit Sig | PATTERN | Weight75 Pounds | \$13.99 | \$12.99 |
| 1100 118 | 24" x 24" | Units per Pallet25 Stones | | |
| Contract of the second | | Weight per Pallet 1875 Pounds | | |
| Available Colors: Natural G | ray, Nightfall, Sahara | Blend (Discontinued) | | \$349.75 /pallet |
| | | Size 24"W x 24"L x 1.75"H | | |
| | BASKETWEAV | E SqFt per Stone4 SqFt | | |
| | PATTERN | Weight75 Pounds | \$13.99 | \$12.99 |
| | 24" x 24" | Units per Pallet25 Stones | | |
| | | Weight per Pallet 1875 Pounds | | |
| Available Colors: White | | | | \$349.75 /pallet |
| | | Size 24"W x 24"L x 1.75"H | | |
| | STANDARD | SqFt per Stone4 SqFt | | |
| | PRESS | Weight75 Pounds | \$13.99 | \$12.99 |
| | 24" x 24" | Units per Pallet23 Stones | | |
| | | Weight per Pallet 1725 Pounds | | |
| Available Colors: Natural G | ray, Charcoal, Red | | | \$321.77 /pallet |



WAS... \$69.99 NOW!! \$49.99



21355 TELEGRAPH ROAD SOUTHFIELD, MI 48033 P: 248-356-8660 F: 248-356-7653 www.mainslandscapesupply.com

MAIN'S LANDSCAPE SUPPLY

CEMENT PRODUCTS

| Picture | Product | Description | | Bag | Pallet (40 Bag) |
|--|---|--|---|---------|-----------------|
| Portland But and a second sec | Portland Cement Type 1 (Lafarge94#) | Portland Cement is an all-purpose material used in virtually all forms of construction. Type 1-A has an additive that makes it perform better in freezing conditions. Mixture: 1:2:3 Cement to Sand to Gravel | | \$21.99 | \$20.99 |
| | , | Type N mortar is a general-purpo | ose mortar that | Bag | Pallet (45 Bag) |
| Type N | Mortar Type N | provides good workability and set commonly used in interior walls, above walls under normal loading condition | rviceability. It is ove-grade exterior | \$20.99 | \$19.99 |
| Marie Common Pro-Alan | (Lafarge70#) | Mixture: 1:3 Mortar to | Sand | | |
| | | Type Mis a high strength morts | ype M is a high-strength mortar that may be | | Pallet (45 Bag) |
| Type M motor own BB | Mortar Type M | considered for load bearing or dema applications. | \$21.99 | \$20.99 | |
| GANGAL PRIMARY CONTROL OF THE PRIMARY CONTROL | (Lafarge70#) | Mixture: 1:3 Mortar to | | | |
| CONCRETE MIX STATE OF THE PROPERTY OF THE PRO | Ready Mix Concrete (Quikrete80#) | The original 4000 psi average comblend of portland cement, sand, and Just add water. Use for any general | d gravel or stone. | \$9.99 | \$8.99 |
| | , | | | Bag | Pallet (63 Bag) |
| BLASK TOP PAYCH | Asphalt Patch Heavy-Comm | Commercial GradeNo heating or mixing requiredUsed to repair potholes | | \$26.99 | \$25.99 |
| | (Quikrete50#) | | Colors | Bag | Pallet (63 Bag) |
| ONESAND | 10ne Poly Sand | Heavy CommercialFor Paver Joints up to 4"Mist with water after product has | Canvas Beige | \$32.99 | \$31.99 |
| Section Control to the Control of | Heavy-Comm | been thoroughly swept into paver jointscovers approximately 60-120sqft | Granite Grey | \$34.99 | \$33.99 |
| | | per bag depending on the width and | Absolute Black | \$39.99 | \$38.99 |
| di file di la company de la co | (Oaks50#) | depth of joints | Urban White | \$39.99 | \$38.99 |

WE DELIVER FULL PALLETS TO JOBSITES!

6/15/2022

21355 TELEGRAPH ROAD SOUTHFIELD, MI 48033 P: 248-356-8660 F: 248-356-7653 www.mainslandscapesupply.com



EDGING

| Picture | Description | Colors | Each | Case (5 Pc) |
|---------------------|---|--------|------------------|-----------------|
| BLACK DIAMOND | Descrption | | | |
| CONTRACTOR EDGING | Length & Thickness 20' Long x 5 1/2" Tall | | | |
| | Available ColorsBlack | Black | \$23.99 | \$22.99 |
| | Stakes & Connectors per Piece 4 Stakes1 Connector | | Ψ25.55 | ΨΖΖ.33 |
| | Extra Stakes & Connectors\$2.79/Stake\$2.79/Connector | | | |
| , | 60, 90, 120 & Kits (4 Stakes+Tube) \$7.99/Stake Kit\$7.99/Corners | | | |
| | | | Includes 4 Stake | s & 1 Connector |
| DIAMOND PAVER EDGE | Descrption PVC, L-Shaped, Commercial Grade | Colors | Each | Case (10 Pc) |
| | Length & Thickness | | | |
| | Available ColorsBlack | Black | \$23.99 | \$22.99 |
| BBBBB | Stakes & Connectors per Piece 4 Spikes (10")Connectors N/A | | Ψ20.00 | Ψσσ |
| | Extra Stakes & Connectors\$2.79 per SpikeConnectors N/A | | | |
| | | | Includes | 4 Spikes |
| PERMALOC PRO-LINE | Descrption Aluminum, Light Commercial Grade | Colors | Each | Case (15 Pc) |
| f | Length & Thickness | Silver | \$24.99 | \$23.99 |
| | Available ColorsSilver (mill), Black, Bronze, Green | Black | \$31.99 | \$30.99 |
| | Stakes & Connectors per Piece 3 StakesConnectors N/A | Bronze | \$31.99 | \$30.99 |
| ¥ | Extra Stakes & Connectors\$2.99 per StakeConnectors N/A | Green | \$31.99 | \$30.99 |
| | | | Includes | 3 Stakes |
| PERMALOC CLEAN-LINE | Descrption Aluminum, Commercial Grade | Colors | Each | Case (15 Pc) |
| | Length & Thickness 8' Long x 4" Tall x 1/8" Thick | Silver | \$26.99 | \$25.99 |
| | Available ColorsSilver (mill), Black, Bronze, Green | Black | \$33.99 | \$32.99 |
| | Stakes & Connectors per Piece 3 StakesConnectors N/A | Bronze | \$33.99 | \$32.99 |
| | Extra Stakes & Connectors\$2.99 per StakeConnectors N/A | Green | \$33.99 | \$32.99 |
| | | | Includes | 3 Stakes |
| DURA EDGE STEEL | Descrption Steel, Commercial Grade | Colors | Each | Case (10 Pc) |
| 1 | Length & Thickness 10' Long4" Tall14 guage | Green | \$46.99 | \$45.99 |
| CC | Available Colors Green, Black, Brown (special order) | Black | \$46.99 | \$45.99 |
| | Stakes & Connectors per Piece 4 StakesConnectors N/A | Brown | \$46.99 | \$45.99 |
| | Extra Stakes & Connectors\$3.99 per StakeConnectors N/A | | | |
| | | | Includes | 4 Stakes |

WE ONLY CARRY COMMERCIAL GRADE EDGING!

21355 TELEGRAPH ROAD SOUTHFIELD, MI 48033 P: 248-356-8660 F: 248-356-7653 www.mainslandscapesupply.com

MAIN'S

GRASS SEED & SOD

| Product | Blend | Description | Pound | 25# Bag | 50# Bag |
|------------------------|--|---|-----------------------------------|------------------------|------------------------|
| SUN & SHADE MIX | 50% Kentucky Bluegrass 30% Creeping Red Fescue 10% Lustrious Creeping Red Fescue 10% Perennial Rye | Blended for Sunny & Sha areasGrows a dense turf reduces weeds Germination: 6-30 Di Life Span: Indefini Coverage per #: 150 st | \$6.09 sitely | \$129.99 \$5.20 /Lb | \$249.99 |
| SHADY MIX | 30% Lustrious Creeping Red Fescue 30% Perennial Rye 20% Boreal Creeping Red Fescue 20% Poatrivialis | Premium blend that offers experformance in Shady are Germination: 6-30 Di Life Span: Indefinit Coverage per #: 150 st | \$6.09 ays itely | \$129.99 \$5.20 /Lb | \$249.99 \$5.00 /Lb |
| SUNNY MIX | 50% Kentucky Bluegrass 20% Shining Star Perennial Rye 20% Jet Perennial Rye 10% Boreal Creeping Red Fescue | Fine blade promotes a the lawntreated to protect ag above-ground bugs Germination: 6-30 D. Life Span: Indefinit Coverage per #: 150 st | ick painst ays ttely | \$129.99 \$5.20 /Lb | \$249.99 \$5.00 /Lb |
| OLD ENGLISH MIX | 30% Forte Tall Fescue 20% Morningstar Perennial Rye 20% Annual Rye 15% Boreal Red Fescue 15% Kentucky Blue Grass | Sun-ShadeDeep-Rooted, Dr ResistentLow-maintenand high-traffic areas Germination: 6-30 Di Life Span: Indefinit Coverage per #: 150 st | rought- ce for ays ttely | \$119.99 \$4.80 /Lb | \$229.99 |
| KENTUCKY BLUEGRASS | 100% Kentucky Bluegrass | Full Sun Germination: 6-30 D. Life Span: Indefini Coverage per #: 150 sc | ays \$7.29 | NA | \$309.99 \$6.20 /Lb |
| CREEPING RED FESCUE | 100% Creeping Red Fescue | Shade Germination: 5-10 Diameter Life Span: 3 Yea Coverage per #: 150 sc | ars | NA | \$199.99 \$4.00 /Lb |
| PERENNIAL RYE | 100% Perennial Rye | Partial Sun Germination: 3-7 Da Life Span: 2 Yea Coverage per #: 150 sc | ars | NA | \$199.99 \$4.00 /Lb |
| ANNUAL RYE | 100% Annual Rye | Partial Sun Germination: 3-7 Da Life Span: 1 Yea Coverage per #: 150 so | ar | NA | \$139.99 \$2.80 /Lb |
| POATRIVIALIS | 100% Poatrivialis | Deep Shade Germination: 20-30 D Life Span: Varie Coverage per #: 150 se | es | NA | \$339.99 \$6.80 /Lb |

| Product | Size | Per Piece | Full Pallet (80 Pcs) |
|---|------|-----------|----------------------|
| SOD (Ken. Blue Blend for Sunny Areas) | | \$7.49 | \$6.74 |

CHECK OUT OUR STRAW PRODUCTS & FERTILIZERS!











Prices subject to change without notice
21355 TELEGRAPH ROAD

SOUTHFIELD, MI 48033
': 248-356-8660 F: 248-356-765;
www.mainslandscapesupply.com



STRAW & FERTILIZER PRODUCTS

| Picture | Product | Description | Specifications | Each | 10+ |
|--|-------------------|---|---|---------------|----------------|
| | STRAW BALE | Covering your grass seed with straw will help retain moisture, prevent erosion & washout, and protect your seed from birds. | 1ft x 2ft x 3ft Bale covers 400 sqft | \$10.99 | \$9.99 |
| | EZ STRAW MULCH | An Easy-To-Use alternative to traditional straw bales. This Shredded Straw w/Tack has all the benefits of traditional Straw with less-mess. | 2.5 cubic Bale covers 500 sqft | \$15.99 | \$13.99 |
| COMBINATION Law Repair Mix Software Manual Law Repair Mix | EZ STRAW | A 4-Part Mixture of SUN/SHADE Grass Seed, Shredded Straw Mulch, Fertilizer | 11# Bale covers 200 sqft | \$24.99 | \$22.99 |
| Jah. Some State St | LAWN REPAIR | & Tackifier that is used to repair lawn patches. | 28# Bale covers 600 sqft \$50.99 | \$48.99 | |
| 0.00 | STRAW | Straw that is woven into a mess blanket | EZ STRAW 4ft x 50ft (200 sqft)lnc. 15 pegs | \$33.99 | \$31.99 |
| | BLANKET | to cover grass seed. | SMB-8 COMMERCIAL 8 ft x 112.5 (900 sqft) | \$48.99 | \$46.99 |
| Allorgaments A DELTY | MILORGANITE | An All-Purpose, Slow-Release, Non- Burning Fertilizer that can be applied 4 times a year. Popular because it is "Goof-Proof." | 32# Bag covers 2500 sqft | \$19.99 | \$18.99 |
| F | | A granular weed-preventer that can be sprinkled into your flower beds to help | 5.62# Can covers 900 sqft | \$17.99 | \$16.99 |
| Preen WED PREVENTER | PREEN | | 5.62# Can "Bloom" covers 900 sqft | \$19.99 | \$18.99 |
| or for an extra of the control of th | | prevent weed seeds from germinating. | 16# Bag covers 2560 sqft | \$35.99 | \$34.99 |
| Programme | | | 31# Bag covers 5000 sqft | \$57.99 | \$56.99 |
| | | Capital Brand All-Purpose Fertilizer that | 50# Bag covers 10,000 sqft | | |
| ALL PURPOSE | ALL PURPOSE | can be applied throughout the | 12% Nitrogen Healthy Green Foliage | \$34.99 | \$33.99 |
| 12 - 12 - 12 | 12-12-12 | yearprimarily used for Trees, Shrubs, and Gardens. | 12% Phosphorous Strong Roots & Blooms | Ψυ4.33 | φ υυ.33 |
| | | and Salucits. | 12% Potassium Healthy Plant Growth | | |
| CRABGRASS | | Capital Brand Pre-Emergent to be | 50# Bag covers 5,000 sqft | | |
| PREVENTER | CRABGRASS | applied to lawns in EARLY SPRING for | 19% Nitrogen Healthy Green Foliage | \$34.99 | \$33.99 |
| 19 - 0 - 4 w/dithiopyr | PREVENTER | the prevention of crabgrass. Active Ingredient is Dithiopyr. | 0% Phosphorous Strong Roots & Blooms | Ψυ-1.55 | ψυυ.υυ |
| W/DITHIOPYR | 19-0-4 | | 4% Potassium Healthy Plant Growth | | |
| man 2 mm | | Capital Brand Weed & Feed to be | 40# Bag covers 10,000 sqft | | |
| WEED & FEED | WEED & FEED | applied in SPRING to eliminate | 22% Nitrogen Healthy Green Foliage | \$34.99 | \$33.99 |
| 22 - 0 - 6 | 22-0-6 | broadleaf weeds like dandelions. Active Ingredient is Trimec. | 0% Phosphorous Strong Roots & Blooms | Ψ0-1.00 | ψυυ.υυ |
| <i>y</i> 3000000 | | | 6% Potassium Healthy Plant Growth | | |

WHAT DO THOSE FERTILIZER NUMBER MEAN?

| PHOSPHOROUS % | POTASSIUM % |
|--|--|
| PHOSPHOROUS CREATES STRONG ROOT SYSTEMS & VIBRANT BLOOMS | POTASSIUM IS A VITAL NUTRIENT FOR OVERALL HEALTHY PLANT GROWTH |
| P | |

21355 TELEGRAPH ROAD SOUTHFIELD, MI 48033 P: 248-356-8660 F: 248-356-7653 www.mainslandscapesupply.com



FABRICS, FENCING & STAKES

| WEED FABR | RIC | Description | Sold | Each |
|------------------|------------------------|--|-----------------|---------------|
| | | 3' x 50'Heavy Commercial | \$24 | .99 |
| A | | 3' x 100'Heavy Commercial | \$39 | .99 |
| | Weed Fabric | 3' x 300'Heavy Commercial | \$99 | .99 |
| | | 4' x 300'Heavy Commercial | \$129 | 9.99 |
| | | 6' x 300'Heavy Commercial | \$179 | 9.99 |
| | | 12' x 300'Heavy Commercial | \$379 | 9.99 |
| GEO-GRID | | Description | Sold | Each |
| | Strata-Grid (#150) | 6.25' x 288' | \$299 |) .99 |
| CONSTRUC | TION FENCE | Description | Sold | Each |
| | Silt Fence | 2'(T) x 100'(L)6' Spacing Stakes Meets Oakland County Specs | \$59 |).99 |
| | Guardian Safety Fence | 4'(W) x 100'(L)Orange Plastic Orange Color | \$69 |).99 |
| PINS, PEGS | , & NAILS | Description | Each | Case |
| Steel StakesUs | ed for Edging | 8" Length200 Stakes per Case | \$2.79 | \$229.99 |
| Steel StaplesUs | sed for Fabric | 6" Length1000 Staples per Case | \$0.25 | \$99.99 |
| WOODEN S | TAKES | Description | Each | Bundle |
| Hardwood Tree S | takes-4 Ft(20/Bundle) | 2"(W) x 2"(D) x 4'(L)20 per Bundle | \$5.99 | \$69.99 |
| Hardwood Tree S | takes-5 Ft(30/Bundle) | 2"(W) x 2"(D) x 5'(L)30 per Bundle | \$6.19 | SPECIAL ORDER |
| Hardwood Tree S | takes-6 Ft(30/Bundle) | 2"(W) x 2"(D) x 6'(L)30 per Bundle | \$7.49 | SPECIAL ORDER |
| Hardwood Tree S | takes-7 Ft(30 /Bundle) | 2"(W) x 2"(D) x 7'(L)30 per Bundle | SPECIAL ORDER | SPECIAL ORDER |
| BURLAP | | Description | Per Linear Yd | Per Roll |
| | | 40"(W) X 100'(L) | Full Rolls Only | \$72.99 |
| () | Burlap Rolls | 40"(W) X 300'(L) | \$2.99 | \$199.99 |
| ALC: NO. | Untreated | 60"(W) X 300'(L) | Full Rolls Only | \$289.99 |
| | | 72"(W) X 300'(L) | Full Rolls Only | \$319.99 |

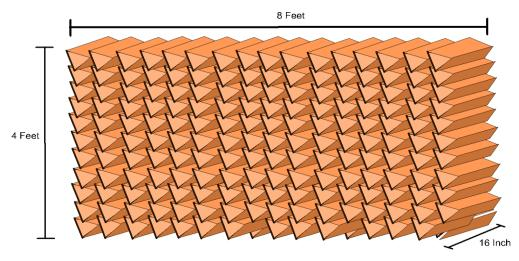
Prices subject to change without notice
21355 TELEGRAPH ROAD SOUTHFIELD, MI 48033
P: 248-356-8660 F: 248-356-7653
www.mainslandscapesupply.com

6/15/2022

FIREWOOD

WHAT IS A FACE CORD?

A Face Cord consists of 16" Logs that are stacked 4' High x 8' Wide.



ALL MEASUREMENTS ARE APPROXIMATE & MAY VARY DEPENDING ON THE LOG SPLITS

| Picture | Product | Description | 1/8 FC | 1/4 FC | 1/2 FC | Face Cord |
|---------|----------|--|----------------|-----------|-----------|-----------|
| | FIREWOOD | Our Firewood is a mixture of hardwoods that is seasoned for 1 year. All logs are cut to approximately 16" lengths. | Ф 30.33 | \$57.49 | \$96.99 | \$179.00 |
| | | | 2ft x 2ft | 4ft x 2ft | 4ft x 4ft | 4ft x 8ft |





DUMP DELIVERY AVAILABLE 1 CORD MINIMUM...NO STACKING

6/15/2022

21355 TELEGRAPH ROAD SOUTHFIELD, MI 48033 P: 248-356-8660 F: 248-356-7653 www.mainslandscapesupply.com



MOON VALLEY FURNITURE

| | Number | Outdoor Furniture Description | Dimensions & Weight | Price |
|----------|--------|------------------------------------|-----------------------------|---------|
| | M-1000 | 56" Round Table (w/ attached) | 88"L, 88"W, 30"H / 207 lbs. | \$1,739 |
| ES | M-600 | 6' Picnic Table | 72"L, 55"W, 31"H / 129 lbs. | \$949 |
| BLI | M-700 | 7' Picnic Table | 84"L, 55"W, 31"H / 158 lbs. | \$999 |
| ΤAI | M-800 | 8' Picnic Table | 96"L, 55"W, 31"H / 170 lbs. | \$1,069 |
| | M-1800 | 28" End Table | 28"L, 18"W, 19"H / 23 lbs. | \$189 |
| | | | | |
| | M-1500 | Lawn Chair | 28"L, 31"W, 40"H / 36 lbs. | \$269 |
| SS | M-1400 | Tete-a-Tete | 66"L, 25"W, 40"H / 75 lbs. | \$479 |
| CHAIRS | M-1600 | Settee | 52"L, 28"W, 43"H / 51 lbs. | \$359 |
| Ċ | M-1601 | Settee Rocker | 52"L, 36"W, 43"H / 53 lbs. | \$429 |
| | M-1700 | Lawn Chair Rocker | 28"L, 36"W, 40"H / 40 lbs. | \$339 |
| \equiv | | | | |
| | M-100 | 5' Lawn Swing | 89"L, 76"W, 69"H / 150 lbs. | \$729 |
| S | M-101 | 5' Swing (seat only) | 64"L, 26"W, 48"H / 64 lbs. | \$399 |
| NG | M-102 | 5' Swing (frame only) | 94"L, 74"W, 70"H / 48 lbs. | \$399 |
| SWINGS | M-120 | Tete-a-Tete Swing | 89"L, 76"W, 69"H / 148 lbs. | \$749 |
| 0) | M-200 | Double Glider | 96"L, 96"W, 78"H / 307 lbs. | \$1,599 |
| | M-300 | Porch Swing (3-Person) | 64"L, 26"W, 31"H / 64 lbs. | \$519 |
| | | | | |
| ES | M-103 | 5' Swing Canopy (w/hrdwr) | 80"L, 50"W, 12"H / 16 lbs. | \$289 |
| OPI | SP-22 | 5' Swing Canopy Only | 00 2, 00 11, 12 117 10 1001 | \$249 |
| CANOPIES | M-123 | Tete-a-Tete Swing Canopy (w/hrdwr) | 84"L, 50"W, 15"H / 17 lbs. | \$329 |
| | TT-25 | Tete-a-Tete Swing Canopy Only | 07 L, 00 W, 10 11/11/105. | \$279 |
| SWING | M-201 | Glider Canopy (w/hrdwr) | 88"L, 64"W, 15"H / 20 lbs. | \$429 |
| SV | GP-18 | Glider Canopy Only | 00 L, 04 W, 13 H/ 20 IDS. | \$379 |



Picnic Table



56" Round Table



Settee



Lawn Chair



Tete-a-Tete



Lawn Swing



Tete-a-Tete Swing (w/Cnpy)



Prices subject to change without notice

4/1/2022



MATERIAL DISPOSAL



(SOUTHFIELD LOCATION ONLY)

CUSTOMERS MAY DUMP THE FOLLOWING ITEMS

IN OUR FILL-DIRT PILE

\$25/YARD

CLEAN FILL DIRT
LEAVES
WOODCHIPS

SMALL ORGANIC MATERIALS
GRASS CLIPPINGS
GRAVEL

ALL DUMPING CUSTOMERS MUST SCALE IN AND OUT...THERE IS A \$20 MINIMUM FOR ALL DUMPS...ALL DUMPS ARE SUBJECT TO INSPECTION...IT IS THE CUSTOMER'S RESPONSIBILITY TO SORT AND UNLOAD WASTE

CUSTOMERS MAY DUMP THE FOLLOWING ITEMS

IN OUR DUMPSTER

\$65/YARD

DEMOLITION MATERIALS
LARGE ROCKS & STONE
LOGS, STUMPS & STICKS
SOD & BRUSH & STRAW

TRASH, PLASTIC & DEBRIS
DIRT MIXED WITH DEBRIS
BRICK & BLOCK REMNANTS
SCRAP METAL

PLASTIC

PALLETS

ALL DUMPING CUSTOMERS MUST SCALE IN AND OUT...THERE IS A \$50 MINIMUM FOR ALL DUMPS...ALL DUMPS ARE SUBJECT TO INSPECTION...IT IS THE CUSTOMER'S RESPONSIBILITY TO SORT AND UNLOAD WASTE

THE FOLLOWNG ITEM WILL NOT BE ACCEPTED!!

CONCRETE CHUNKS
TIRES
CHEMICALS

ASPHALT CHUNKS PAINT

OILS & SOLVENTS

Prices subject to change without notice

TERMS:

^{**1} YARD MINIMUM CHARGE ON ALL DUMPED MATERIALS

^{**}NO CHECKS...CASH OR CREDIT CARD ONLY

^{**}MAIN'S RESERVES THE RIGHT TO REFUSE ANY LOADS



COUPONS & SPECIALS

All Coupons are for Retail Transactions Only. Coupons may not be combined with other offers, quantity discounts, or clearance pricing.

SOUTHFIELD COUPONS





















ROCHESTER COUPONS





DELIVERY CHARGES



SOUTHFIELD LOCATION

| DUMP DELIVERY | | FORKLIFT DELIVERY | | | |
|---------------|----------------|-------------------|----------|--|--|
| LOCAL | \$54.99 | LOCAL | \$104.99 | | |
| ZONE 1 | \$64.99 | ZONE 1 | \$114.99 | | |
| ZONE 2 | \$74.99 | ZONE 2 | \$124.99 | | |
| ZONE 3 | \$94.99 | ZONE 3 | \$144.99 | | |
| ZONE 4 | \$114.99 | ZONE 4 | \$164.99 | | |
| ZONE 5 | \$144.99 | ZONE 5 | \$194.99 | | |

\$25.00 CHARGE FOR DELIVERIES UNDER 3YDS (ZONES L-2) OR 5YDS (ZONES 3-5)...SUBJECT TO DISPATCHER APPROVAL

\$25.00 CHARGE FOR HAND-UNLOADS & SPLIT DELIVERIES...SUBJECT TO DISPATCHER APPROVAL

SAME DAY DELIVERY: ORDER BEFORE 10AM...ZONES L & 1 ONLY...SUBJECT TO DISPATCHER APPROVAL

PLEASE READ "TRUCK SAMPLES & DELIVERY GUIDELINES" FOR FURTHER POLICIES REGARDING DELIVERIES

| PLEASE READ "TRI | JCK SAMPLES | & DELIVERY GUIDELINES" FOR | R FURTHER PO | LICIES REGARDING DELIVER | ES |
|----------------------------|-------------|----------------------------|--------------|--------------------------|-------------|
| ALLEN PARK | Zone 3 | FLATROCK | Zone 5 | PONTIAC | Zone 3 |
| ANN ARBOR | Plz Call | FRANKLIN | Zone L | REDFORD | Zone L |
| AUBURN HILLS | Zone 4 | FRASER | Zone 4 | REDFORD TOWNSHIP | Zone L |
| BELLEVILLE | Zone 4 | GARDEN CITY | Zone 1 | RIVER ROUGE | Zone 4 |
| BERKLEY | Zone 1 | GIBRALTER | Zone 5 | RIVERVIEW | Zone 5 |
| BEVERLY HILLS | Zone L | GREEN OAK TOWNSHIP | Zone 4 | ROCHESTER | Zone 3 |
| BINGHAM FARMS | Zone L | GROSSE POINTE | Zone 4 | ROCHESTER HILLS | Zone 3 |
| BIRMINGHAM | Zone 1 | HAMBURG | Zone 5 | ROCKWOOD | Zone 5 |
| BLOOMFIELD TWP & HILLS | Zone 1 | HAMTRAMCK | Zone 3 | ROMULUS | Zone 3 |
| BRIGHTON | Zone 4 | HARPER WOODS | Zone 4 | ROSEVILLE | Zone 4 |
| BROWNSTOWN | Zone 4 | HARTLAND | Zone 5 | ROYAL OAK | Zone 1 |
| CANTON | | HAZEL PARK | Zone 2 | SALEM TOWNSHIP | Zone 3 |
| E of Canton Cen | ter Zone 3 | HIGHLAND | Zone 5 | SHELBY TWP | Zone 4 |
| W of Canton Cen | ter Zone 4 | HIGHLAND PARK | Zone 2 | SOUTH LYON | Zone 4 |
| CENTERLINE | Zone 3 | HOWELL | Zone 5 | SOUTHFIELD | Zone L |
| CLARKSTON | Zone 4 | HUNTINGTON WOODS | Zone 1 | SOUTHGATE | Zone 4 |
| CLAWSON | Zone 2 | INKSTER | Zone 2 | ST CLAIR SHORES | Zone 4 |
| CLINTONVILLE | Zone 4 | KEEGO HARBOR | Zone 2 | STERLING HEIGHTS | Zone 4 |
| COMMERCE | | LAKE ANGELUS | Zone 4 | SYLVAN LAKE | Zone 2 |
| SE Oakley Prk & Sth Commer | rce Zone 2 | LAKE ORION | Zone 5 | TAYLOR | Zone 3 |
| NW Oakley Prk & Sth Commer | rce Zone 3 | LATHRUP VILLAGE | Zone L | TRENTON | Zone 5 |
| DEARBORN | Zone 1 | LINCOLN PARK | Zone 3 | TROY | Zone 2 |
| DEARBORN HEIGHTS | | LIVONIA | Zone 1 | UTICA | Zone 4 |
| NW Southfield & Mich A | ve Zone 1 | MADISON HEIGHTS | Zone 2 | WALLED LAKE | Zone 2 |
| SE Southfield & Mich A | ve Zone 2 | MELVINDALE | Zone 3 | WARREN | Zone 3 |
| DETROIT | | MILFORD | Zone 4 | WATERFORD | Zone 3 |
| NW Evergreen & 6 N | file Zone L | MT CLEMENS | Zone 4 | WAYNE | Zone 2 |
| NW Woodward & Davison / I- | ·96 Zone 1 | NEW HUDSON | Zone 3 | WEST BLOOMFIELD | |
| SW I-75 & Davison / I- | -96 Zone 2 | NORTHVILLE | | S of Pontiac Trl/Lon | g Lk Zone 1 |
| E of I- | -75 Zone 3 | E of Novi Rd | Zone 1 | N of Pontiac Trl/Lon | g Lk Zone 2 |
| DRAYTON PLAINS | Zone 4 | W of Novi Rd | Zone 2 | WESTLAND | Zone 2 |
| EASTPOINTE | Zone 4 | NOVI | | WHITE LAKE | Zone 4 |
| ECORSE | Zone 4 | E of Novi Rd | Zone 1 | WHITMORE LAKE | Zone 5 |
| FARMINGTON (CITY) | Zone L | W of Novi Rd | Zone 2 | WIXOM | Zone 3 |
| FARMINGTON HILLS | | OAK PARK | Zone 1 | WOLVERINE LAKE | Zone 3 |
| SE Orchard Lake & 12 M | lile Zone L | ORCHARD LAKE | Zone 2 | WOODHAVEN | Zone 5 |
| NW Orchard Lake & 12 M | lile Zone 1 | PLEASANT RIDGE | Zone 1 | WYANDOTTE | Zone 5 |
| FERNDALE | Zone 1 | PLYMOUTH | Zone 2 | YPSILANTI | Zone 5 |
| | | | | | |

OUR FLEET IS DESIGNED TO FIT AT YOUR JOBSITE!









Small Truck

Medium Truck

Large Truck

Extra Large Truck



TRUCK SAMPLES & DELIVERY GUIDELINES

OUR FLEET IS DEISNGED TO FIT AT YOUR JOBSITE!! HERE ARE A FEW SAMPLES...



SMALL TRUCK (MULCH BODY)

Wheel Width: 7 1/2 Feet
Mirror/Tarp Width: 10 Feet
Bumper to Bumper Length: 24 Feet
Truck Height: 8 Feet
Dumping Height: 15 1/2 Feet



MEDIUM TRUCK (GRAVEL BODY)

Wheel Width: 7 1/2 Feet
Mirror/Tarp Width: 10 1/2 Feet
Bumper to Bumper Length: 20 Feet
Truck Height: 10 Feet
Dumping Height: 14 1/2 Feet



LARGE TRUCK (LOW-SIDE BODY)

Wheel Width: 8 Feet
Mirror/Tarp Width: 10 Feet
Bumper to Bumper Length: 25 Feet
Truck Height: 10 Feet
Dumping Height: 18 1/2 Feet



LARGE TRUCK (MULCH BODY)

Wheel Width: 8 Feet
Mirror/Tarp Width: 10 1/2 Feet
Bumper to Bumper Length: 25 1/2 Feet
Truck Height: 11 1/2 Feet
Dumping Height: 21 Feet



EXTRA LARGE TRUCK (GRAVEL TRAIN)

Wheel Width: 8 1/2 Feet
Mirror/Tarp Width: 10 1/2 Feet
Bumper to Bumper Length: 70-80 Feet
Truck Height: 12-13 Feet
Dumping Height: 25-30 Feet

DUE TO OUR EXTREMELY HEAVY TRUCKS AND MATERIALS, THERE ARE INHERENT RISKS AND LIMITATIONS WHEN DELIVERING MATERIALS TO YOUR PROPERTY. PLEASE READ THE FOLLOWING TO PLAN FOR YOUR DELIVERY:

<u>DAMAGE & LIABILITY:</u> MAIN'S IS NOT RESPONSIBLE FOR DAMAGE TO SIDEWALKS, DRIVEWAYS, SEPTICS, SPRINKLERS, GUTTERS, TREES, LAWNS, UNDERGROUND UTILITIES, AWNINGS, ETC.

<u>DELIVERY TIMELINE:</u> MAIN'S TRIES VERY HARD TO DELIVER MATERIALS WITHIN A SCHEDULED 2 HOUR WINDOW, HOWEVER WE DO NOT GUARANTEE DELIVERY TIMES. SAME DAY DELIVERY IS AVAILABLE IN MANY CASES, HOWEVER, WE HIGHLY RECOMMEND THAT YOU PLAN AHEAD AND HAVE YOUR ITEMS DELIVERED THE DAY BEFORE YOU PLAN TO INSTALL THEM.

<u>LEAVING PAVEMENT:</u> MAIN'S TRUCKS ARE NOT PERMITTED TO LEAVE PAVED AREAS. IN THE EVENT THAT A CUSTOMER REQUESTS THAT A PILE BE DUMPED OFF PAVEMENT, IT WILL BE AT THE DRIVER'S DISCRETION. IF THE DRIVER IS NOT ABLE TO MEET THE REQUEST, THE PRODUCT WILL BE DUMPED AS CLOSE TO THE REQUESTED AREA AS POSSIBLE OR RETURNED WITHOUT REFUND.

TRUCK LIMITATIONS, MULTIPLE PRODUCTS AND MULTIPLE DELIVERIES: MAIN'S CHARGES A DELIVERY FEE EVERY TIME THE TRUCK LEAVES OUR YARD. DUMP TRUCKS HAVE LIMITS ON HOW MUCH WEIGHT & VOLUME THEY CAN CARRY AND HOW MANY PRODUCTS THEY CAN CARRY WITHOUT EVERYTHING MIXING TOGETHER. MAIN'S EMPLOYEES HAVE DECADES OF EXPERTISE IN THIS INDUSTRY AND WILL DO EVERYTHING IN THEIR POWER TO KEEP YOUR DELIVERY COSTS TO A MINIMUM. WE UNDERSTAND THAT NOBODY LIKES PAYING DELIVERY CHARGES, HOWEVER, WE RECOMMEND BUDGETING FOR MULTIPLE DELIVERIES IF YOU HAVE SPACE CONSTRAINTS AT THE JOBSITE OR IF YOU ARE ORDERING LARGE VOLUMES AND/OR MULTIPLE PRODUCTS. WE WIL DO OUR BEST TO CONSOLIDATE YOUR ORDER INTO THE FEWEST AMOUNT OF LOADS AS POSSIBLE.



ROCHESTER MULCH & SOIL PRICES

ALL OF OUR PREMIUM MULCHES ARE TRIPLE-SHREDDED FOR A BEAUTIFUL TEXTURE. WE SOURCE OUR MULCHES FROM NORTHERN MICHIGAN LUMBER MILLS, SO THEY HAVE THE HIGHEST BARK CONTENT IN THE INDUSTRY, THE RICHEST COLORS AVAILABLE, AND DO NOT CONTAIN ANY CONSTRUCTION DEBRIS!

| Picture Product | Description | Half-Yard | Sold by the Cubic Yard |
|--|--|-----------|------------------------|
| PREMIUM HARDWOOD BARK (Dark Nat. Brown) | DETROIT'S BEST SELLING MULCH! This dark brown mulch is 95% hardwood bark (not pulp)and is triple shredded & composted. It is the darkest, non-dyed mulch on the market. It's rich texture will be great for your flowerbeds! | \$21.49 | \$32.99 |
| PURE CEDAR MULCH (Golden Blonde) | This golden-blonde 100% cedar has a pleasant aroma and is used for decorative landscape applications. Cedar bark contains oils that help repel insects. | \$23.49 | \$36.99 |
| BROWN DECORATIVE MULCH (Dark Walnut) | TOP SELLER!! This WALNUT BROWN mulch is sourced from Northern Michigan Lumber Mills, so it doesn't contain any waste or construction debris. It is color-enhanced with a vibrant, long-lasting, eco-friendly dye. | \$23.49 | \$36.99 |
| BLACK DECORATIVE MULCH (Dark Black) | This DARK BLACK mulch is sourced from Northern Michigan Lumber Mills, so it doesn't contain any waste or construction debris. It is color-enhanced with a vibrant, long-lasting, ecofriendly dye. | \$23.49 | \$36.99 |
| RED DECORATIVE MULCH (Bright Red) | This BRIGHT RED mulch is sourced from Northern Michigan Lumber Mills, so it doesn't contain any waste or construction debris. It is color-enhanced with a vibrant, long-lasting, eco- friendly dye. | \$23.49 | \$36.99 |
| GARDEN MIX SOIL (Black) | BEST SELLER!! This black, rich soil contains Peat, Compost & Topsoil and is best for flower beds, decorative planting beds, and vegetable gardens. Don't be fooled by imitatorsour Garden Mix is the Richest soil in Detroit! | \$31.49 | \$52.99 |

DELIVERY CHARGES

| Pri | ces | | D | elivery 2 | | | |
|--|---------------------------------|-----------------------------------|----------|---------------------|---------------------|------|---|
| LOCAL | \$44.99 | AUBURN HILLS | | | ROCHESTER HILLS | | |
| LUCAL | Ф44.33 | South of Walton | Zone | 1 | Within 3 Miles | Zone | L |
| ZONE 1 | \$49.99 | North of Walton | Zone | 2 | Everywhere Else | Zone | 1 |
| ZUNE I | \$49.99 | BLOOMFIELD HILLS | Zone | 3 | SHELBY TOWNSHIP | | |
| ZONE 2 \$54.99 | CLINTON TOWNSHIP | Zone | 4 | West of Van Dyke Rd | Zone | 1 | |
| ZUNE Z | \$54.33 | LAKE ORION | Zone | 4 | East of Van Dyke Rd | Zone | 2 |
| ZONE 3 \$64.99 | MACOMB TOWNSHIP | Zone | 4 | STERLING HEIGHTS | | | |
| | OAKLAND TOWNSHIP | | | North of 18 | Zone | 2 | |
| ZONE 4 | \$69.99 | South of Silver Bell | Zone | 1 | South of 18 | Zone | 3 |
| ZUNE 4 | ф 03.33 | North of Silver Bell | Zone | 2 | TROY | | |
| (3 Yd Min for | r Zones L-3) | ROCHESTER (CITY LIMITS) | Zone | L | North of Long Lake | Zone | 1 |
| (5 Yd Min fo | or Zones 4) | | | | South of Long Lake | Zone | 2 |
| | | 1 | | | UTICA | Zone | 2 |
| COUPON | FOR 🚴 📙 | Main's delivers throughout all o | f South | -East N | lichigan. | | |
| ROCHESTER | YARD 🐔 | Please ask for delivery pricing t | for othe | r areas | !! | | |
| \$5 OFF Orde \$10 OFF Ord | r of 10-14 yds er of 15+ yds | | | | | | |

LOCATED AT BORDINE NURSERY
NE CORNER OF ROCHESTER & HAMLIN
1835 N. ROCHESTER RD, ROCHESTER HILLS, MI 4
TOLL FREE: 1-888-89-MAINS TEL: 248-895-6701

\$5 OFF DELIVERY (tue/wed/thur)

248-895-6701

www.mainslandscapesupply.com