

RETAIL PRICE LIST

SPRING 2024

ALL PRICES ARE SUBJECT TO CHANGE WITHOUT NOTICE THROUGHOUT THE SEASON

2 LOCATIONS TO SERVE YOU!

SOUTHFIELD

OPEN YEAR-ROUND

21355 Telegraph Road

Southfield, MI 48033

Phone: 248-356-8660

Email: office@mainslandscapesupply.com

WEST SIDE OF TELEGRAPH, N OF 8 MILE (NEXT TO LEAR CORPORATION)

ROCHESTER HILLS

2024 SEASON: OPEN APRIL 5th THRU JULY 19th

1835 Rochester Road

Rochester Hills, MI 48307

Phone: 248-895-6701

Email: office@mainslandscapesupply.com

NORTH-EAST CORNER OF ROCHESTER & HAMLIN (IN BORDINE NURSERY'S PARKING LOT)

VISIT OUR WEBSITE!!

www.mainslandscapesupply.com



CONDITIONS OF SALE

RETURN POLICY

- A SALES RECEIPT MUST ACCOMPANY ALL RETURNED ITEMS
- ALL RETURNS MUST BE MADE WITHIN 30 DAYS OF PURCHASE
- THERE IS A 20% RESTOCKING FEE ON ALL RETURNED ITEMS
- ALL RETURNS MUST BE APPROVED BY A MANAGER
- ABSOLUTELY NO RETURNS ON SPECIAL ORDER ITEMS, CLEARANCE ITEMS, BULK MATERIALS, SEED, SOD, & ICE MELT
- ALL PALLET MATERIAL RETURNS MUST BE RETURNED IN ITS ORIGINAL PACKAGING...IF YOU OPEN IT, YOU OWN IT
- ALL BRICK RETURNS MUST BE IN FULL STRAPS ONLY...YOU BREAK THE STRAP. YOU OWN IT

PAYMENT TRANSACTIONS

- WE ACCEPT CASH, CREDIT & DEBIT. DUE TO FRAUD, WE NO LONGER ACCEPT CHECKS.
- ALL PRICES ARE SUBJECT TO CHANGE WITHOUT NOTICE, AND FUEL SURCHARGES MAY BE APPLIED UNDER CERTAIN
- CIRCUMSTANCES.
- WE NO LONGER ACCEPT CODs. ALL DELIVERY ORDERS MUST BE PREPAID.
- THERE IS A \$35 PALLET DEPOSIT THAT IS REFUNDABLE WHEN PALLETS ARE RETURNED WITH A RECEIPT WITHIN 60 DAYS
- OF PURCHASE. IT IS THE CUSTOMER'S RESPONSIBILITY TO RETURN THE PALLETS. MAIN'S CAN PICKUP PALLETS FROM JOBSITES FOR A DELIVERY FEE.

SPECIAL ORDERS & NON-STOCKED ITEMS & SOD

- ALL SPECIAL ORDER AND NON-STOCKED ITEMS MUST BE PRE-PAID IN-FULL.
- ALL SOD ORDERS MUST BE PRE-PAID IN-FULL.
- SPECIAL ORDER ITEM, NON-STOCKED ITEMS & SOD ARE NON REFUNDABLE AND NON-RETURNABLE.

PICKUP & DELIVERY

- THERE WILL BE A \$5 CHARGE FOR ALL 1/2 YARD BULK LOADS PICKED UP AT OUR YARDS
 WHEN DELIVERING, MAIN'S IS NOT RESPONSIBLE FOR DAMAGE TO SIDEWALKS, DRIVEWAYS, SEPTICS FIELDS.
- SPRINKLERS, GUTTERS, OVERHANGS, TREES, ETC. IF THE TRUCK DOES NOT FIT OR MAY CAUSE DAMAGE, THE PRODUCT WILL BE DUMPED IN THE CLOSEST SPOT POSSIBLE.
- WHEN LOADING. MAIN'S IS NOT RESPONSIBLE FOR DAMAGE DONE TO THE INSIDE OF TRUCK/TRAILER BEDS. TAILGATES.
- OR VEHICLE AXLES. IT IS THE VEHICLE OWNER'S RESPONSIBILITY TO PROTECT THEIR BEDS, REMOVE THEIR TAILGATES, AND KNOW THEIR WEIGHT CAPACITIES.
- ALL LOADS LEAVING MAIN'S YARDS MUST BE TARPED...IT'S THE LAW
 - MAIN'S IS NOT RESPONSIBLE FOR OVERAGES OR SHORTAGES OF MATERIAL. THE CUSTOMER IS RESPONSIBLE FOR
- TAKING CORRECT MEASUREMENTS AND CERTAIN PRODUCT COVERAGES MAY BE IMPACTED BY COMPACTION.
 - MAIN'S TRIES VERY HARD TO DELIVER MATERIALS WITHIN A SCHEDULED 2 HOUR WINDOW, HOWEVER WE DO NOT
- GUARANTEE DELIVERY TIMES...PLEASE PLAN AHEAD & HAVE YOUR ITEMS DELIVERED THE DAY BEFORE YOU NEED
 THEM
 MAIN'S TRUCKS DO NOT LEAVE PAVED AREAS. ANY REQUESTS TO HAVE A TRUCK LEAVE A PAVED AREA WILL BE DRIVER
- DISCRETION AND AT THE RISK OF THE PROPERTY OWNER. DAMAGE & TOWING FEES WILL BE THE RESPONSIBLITY OF THE PROPERTY OWNER.
- MANY OF OUR MATERIALS ARE NATURAL PRODUCTS THAT CAN VARY FROM LOAD TO LOAD. MAIN'S IS NOT RESPONSIBLE FOR PRODUCT VARIATIONS. WE RECOMMEND THAT CUSTOMERS BUY THEIR PRODUCTS FROM THE SAME "BATCH" OR VISUALLY INSPECT/TAG ALL LOADS BEFORE DELIVERY.

CONTRACTOR PRE-PAY DISCOUNT TRANSACTIONS

- "OPEN CHECKS" & "ORDERS ON ACCOUNT" DO NOT CONSTITUTE PREPAYMENT...THERE IS A 3% CHARGE FOR CARDS PRE-PAYING FOR MATERIAL DOES NOT NECESSARILY GUARANTEE AVAILABILITY. TO GUARANTEE AVAILABILITY,
- CUSTOMER MUST TAKE POSESSION OF THEIR OWN INVENTORY.

NO STORE CREDITS OR REFUNDS ARE ALLOWED FOR UN-USED PRE-PAY MATERIAL...FOR INSTANCE, IF YOU PRE-PAY

■ FOR SALT OR MULCH AND DO NOT USE ALL OF IT BY THE END OF THE SEASON, YOU WILL NOT RECEIVE A REFUND OR STORE CREDIT...HOWEVER, YOUR UN-USED MATERIAL BALANCE WILL REMAIN AVAILABLE FOR THE FOLLOWING SEASON.

4/1/2024

21355 TELEGRAPH ROAD SOUTHFIELD, MI 48033 P: 248-356-8660 www.mainslandscapesupply.com





PREMIUM MULCHES



ALL OF OUR PREMIUM MULCHES ARE TRIPLE-SHREDDED FOR A BEAUTIFUL TEXTURE. WE SOURCE OUR MULCHES
FROM NORTHERN MICHIGAN LUMBER MILLS, SO THEY HAVE THE HIGHEST BARK CONTENT IN THE INDUSTRY,
THE RICHEST COLORS AVAILABLE. AND DO NOT CONTAIN ANY CONSTRUCTION DEBRIS!

Picture Product	ORS AVAILABLE, AND DO NOT Description	CONTAIL	V ANY CON Half-Yard	Sold by the Cul	
PREMIUM HARDWOOD BARK	DETROIT'S BEST SELLING MULC medium- brown mulch is 95% hardw (not pulp)and is triple shredded & com is one of the darkest, non-dyed mulc market. It's rich texture will be great	ood bark posted. It h on the	# 22.40	\$36.9	135-160yd Train
	flowerbeds!			2 Cubic Ft Bags\$3.99 E	ach\$3.79 for 10+
PURE CEDAR MULCH	This golden-blonde 100% cedar has a aroma and is used for decorative lar applications. Cedar bark contains na that help repel insects.	\$25.99	\$41.9	135-160yd Train \$30.99 65-80yd Semi \$32.99	
				2 Cubic Ft Bags\$4.49 E	Each\$4.29 for 10+
NORTHERN PINE MULCH	This beautifully blended Pine Mulch will ent gardens and do wonders for your acid-loving Rhodies & Azaleas. It is a finely shredded to a peachy-brown color. It will decompose q the soil which will help add nutrients, preve	g plants like flake & has uickly into ent weeds,	\$29.99	\$49.9	135-160yd Train \$40.99 65-80yd Semi \$42.99
	and retain moisture for your landscape	beds.		2 Cubic Ft Bags\$4.99 E	ach\$4.79 for 10+
BARK FINES MULCH	NEW PRODUCT!! This dark-brown natura 100% hardwood bark sourced from Norther milles. It is very finely shredded and will br quicklyadding nutrients and textrue to the	n Michigan reak-down	\$19.99	\$29.9	135-160yd Train \$20.99 65-80yd Semi \$22.99
				2 Cubic Ft Bags\$3.99 E	ach\$3.79 for 10+
DECO COLORED MULCH	Our Deco Mulches are 100% hardwood bark that is sourced directly from Not Michigan Lumber Mills, so it will not convert waste or construction debris. It is column an eco-friendly dye to give it a vibrar	orthern ontain any ored with	\$24.99	\$39.9	135-160yd Train \$28.99 65-80yd Semi \$30.99
Walnut Brown, Bright Red, Black	lasting color.			Each\$4.29 for 10+	
CERTIFIED PLAYGROUND MULCH	This tan-color mulch has been shree provide a "spongy" base for under pla structures & wheelchair paths. This certified by the State of Michigan and	ayground mulch is	\$23.99	\$37.9	135-160yd Train \$25.99 65-80yd Semi \$27.99
				2 Cubic Ft Bags\$3.99 E	
PINE NEEDLE STRAW (SLASH) 2.5 CuFt Compressed Bales	This long-lasting mulch brings an elegant touch of the South (think Augusta National Golf Club). Pine Straw does wonders for acid-loving plants like Rhodies & Azaleas!	60 sc 45 sc	AGE PER (approx) offt @ 2" offt @ 3" offt @ 4"		sale48 Bales per Pallet essed Bales! \$19.99 Per Pallet (48 Bales)
	This recycled-tire mulch is 99.9% wire		kaging	Each	Full Pallet
NU-PLAY RUBBER MULCH Black, Earthtone, Redwood, Blue	free and has a 10 year color-loss guarantee. It comes in 3/4" Nuggets and complies with ASTM & ADA standards for safety & wheelchair accessibility		uFt Bag Pallet	\$24.99	\$22.99
21355 TELEGRAPH ROAD SOUTHFIELD, MI 48033 P: 248-356-8660 www.mainslandscapesupply.com	1-88	88	8-8	9-M/	AINS

Prices subject to change without notice

All measurements are approximate

Direct Ship pricing may vary depending on delivery location and accessibility for large trucks...Please call for a specific quote



SOILS



IMPORTANT: ** TEXTURE, CLUMPING, MOISTURE CONTENT & SOIL AVAILABILITY MAY BE IMPACTED BY WEATHER CONDITIONS. ALL SOILS ARE PROCESSED THROUGH 1/2" SCREENS TO MINIMIZE DEBRIS & PROVIDE SUPERIOR TEXTURE. THE SCREENING PROCESS, HOWEVER, DOES NOT ELIMINATE WEED SEEDS. WE HAVE NO CONTROL OVER WEEDS THAT MAY GROW FROM THE SOILS.**

Picture	Product	Description Description	Half-Yard		Direct	
	COMMERCIAL TOPSOIL (Brown)	This brown construction-grade soil is best for building up foundations, filling in holes, grading slopes, building berms & general construction projects. It is sand-clay based.	\$22.49	\$34.99	45yd Train \$25.99	
				GREAT FOR CONSTRUCTION PROJECTS & FILL!!	1	
	LAWN MIX SOIL (Medium Brown)	This medium-brown soil is a popular "Golf Course Blend" of Topsoil, Compost & Sand. It's perfect for grading & seeding lawnsfirm enough to hold up to erosion and rich enough to add nutrients to new grass	\$27.99	\$45.99	50yd Train \$34.99	
		seed.	DON	I'T FORGET YOUR GRASS SEED, STRAW & FERTIL	.IZER!	
÷	COMPOST SOIL (Dark Brown)	This dark-brown soil is a nutrient-rich amendment for planting beds. It contains recycled organic materials that have been composted for 1-2 years. ATTN: Compost WILLcontain small pieces of plastic, glass, paper &	\$25.99	\$41.99	<i>60yd Train</i> \$31.99	
		organics.		ORGANIC GARDNERS LOVE OUR COMPOST!!		
	GARDEN MIX SOIL (Black)	BEST SELLER!! This black, rich soil contains Peat, Compost & Topsoil and is best for flower beds, decorative planting beds, and vegetable gardens. Don't be fooled by imitatorsour Garden Mix is the Richest soil in	\$34.49	\$58.99	<i>60yd Train</i> \$46.99	
		Detroit!	THIS IS DETROIT'S RICHEST GARDEN SOIL!!			
	UNSCREENED FILL DIRT (DEEP FILL)	This is an unscreened blend of scraps from our yard. This product contains sticks, stones, mulch, etc., and should only be used for filling deep holes. CUSTOMER MUST INSPECT before purchase.	NA	\$9.99	50yd Train NA	
Unscr	reened	paronaso.	FILI	L FOR DEEP HOLES5 YARD MINIMUM FOR DELIV	/ERY	

CALL FOR DISCOUNTS ON GRAVEL TRAINS LOADS THROUGHOUT METRO-DETROIT!

	Time Concer in 21th Carrier							
"MAIN'S" BAGGED SOILS		"ALL-AMERICAN" BAGGED SOILS		"CANADIEN PREMIER" SPHAGNUM PEAT MOSS				
	.5 CuFt (54 Bag	gs = 1Yd)		40 pounds7	70/Pallet		3.8 cubic ft30/Pallet	
	Commercial Topsoi	\$2.99/Bag	AMERICAN TOP SOIL	CL	EARANCE!!	PROMOSS WHORT		
MAINS	Lawn Mix	\$3.49/Bag	- 3	All-Purpose Soil	\$2.49/Bag	TOURRE	\$36.99/Bale	
	Compost Soil	\$3.49/Bag	EXCELLANT DIA MANAGEMENT DE LA CONTROL DE LA	Peat Mix Soil	\$3.49/Bag	n 222 52	"Compressed"	
	Garden Mix	\$4.49/Bag	40 LBS, NET NT (13,14 Ng)	Cow Manure Soil	\$4.49/Bag	= 0 =		
\$0.20/Ba	g Off Full Pallets (56	Bags)	\$0.20/Bag	g Off Full Pallets (7	0 Bags)	\$3/Bale Off	Full Pallets (30 Bales)	
SOUTHFI P: 248	EGRAPH ROAD ELD, MI 48033 8-356-8660 ndscapesupply.com		1-8	88-	39 -	·MA	INS	

Prices subject to change without notice

All measurements are approximate



SAND



Picture	Product		Description	Half-Yard	Per Cubic Yard	Direct/Ton
Company of the San State of the San		Description	Dry Screened			50 Ton Train
Entrance of the Control of the Contr	MASON	Weight	2600#	\$23.99	¢27 00	\$22.50
	SAND	Coverage @ 3"	100 sqft	φ23.99	\$37.99	φ22.30
		Color	Tan			
The Control of the Co		Popular Usage	Grout / Sand Boxes/ Beaches		\$29.22 /ton	
		Description	Gritty / Compactable			50 Ton Train
	SLAG	Weight	2600#	\$39.99	\$69.99	\$41.46
	SAND	Coverage @ 3"	100 sqft	ψ00.00	φυ σ. σσ	ψ+1.+0
	(30A)	Color	Grey			
		Popular Usage	Paver Base / Walkways		\$53.84 /ton	
		Description	Heavy Grit			50 Ton Train
	SHARP	Weight	2600#	\$29.99	\$49.99	\$29.61
	SAND	Coverage @ 3"	100 sqft	Ψ20.00	φ 4 3.33	Ψ20.01
	(2NS)	Color	Tan w/ Pebbles			
		Popular Usage	Paver Base /Grout / Beach / Drains		\$38.45 /ton	
		Description	Sand w/ some Stone			50 Ton Train
对对他为了1000	FILL SAND	Weight	2600#	\$19.99	\$29.99	\$18.92
是不到,对	(CLASS II)	Coverage @ 3"	100 sqft	Ţ:3.00	Ψ Z 3.33	Ţ:3 :0 2
十、物"主义物"		Color	Tan			
THE AREA OF THE STATE OF THE ST		Popular Usage	Under Concrete/ Filling Holes		\$23.07 /ton	

.5 CUBIC FT (50#) BAGS OF CONSTRUCTION SAND: \$6.49 per Bag...\$5.99 for Full Pallet (60 Bags)

SPECIALTY SAND

Picture	Product		Description	5-10 TonsSingle Axle	Direct/Ton
		Description	Fine / Soft / Round Grains		50 Ton Train
	SIGNATURE	Weight	2600#	\$157.99	\$121.65
	BUNKER	Coverage @ 3"	100 sqft	φ137.33	Ψ121.03
	SAND	Color	Off-White		
	(#500)	Popular Usage	Golf Courses/ Sand Boxes/ Beaches	SPECIAL ORDER5 TON MINIMUM	
		Description	Fine / Soft / Angular Grains		50 Ton Train
	SIGNATURE	Weight	2600#	\$189.99	\$146.29
	BUNKER	Coverage @ 3"	100 sqft	φιο σ. σσ	φ140.29
	SAND	Color	Off-White		
	(#900)	Popular Usage	Golf Courses/ Sand Boxes/ Beaches	SPECIAL ORDER5 TON MINIMUM	

CALL FOR DISCOUNTS ON 50 TON GRAVEL TRAIN LOADS THROUGHOUT METRO-DETROIT!

21355 TELEGRAPH ROAD SOUTHFIELD, MI 48033 P: 248-356-8660 www.mainslandscapesupply.com

1-888-89-MAINS

Prices subject to change without notice

All measurements are approximate



CONSTRUCTION GRAVEL



Round	Stones		Description	Half-Yard	Sold by the Cubic Yard	Direct
Round	Otonics -	Description	1/8" - 1/4"Round	Tran-Tara	Join by the Oubic Talu	50 Ton Train
	PEA	Weight	2800#	C44 40	¢ 72 00	
	PEBBLE	Coverage @ 3"	100 sqft	\$41.49	\$72.99	\$40.14
		Color	Gray/Blue/Tan		•	1
		Popular Usage	Drainage / Paths		\$52.14 /ton	
		Description	1/4" - 3/4"Round		<u> </u>	50 Ton Train
からるを介	ROUND	Weight	2800#	\$42.49	\$74.99	\$41.24
TEN STATE	STONE	Coverage @ 3"	100 sqft	V	Ψ1-3-3	*
とはいりはい	(6A)	Color	Gray/Blue/Tan		\$53.56 /ton	1
		Popular Usage Description	Drainage / Septics 1" - 3"Round	 	φυσ.συ /tσπ	50 Ton Train
		Weight	2700#	040.40	ተດ2 00	
	EGGROCK	Coverage @ 3"	70 sqft	\$46.49	\$82.99	\$47.34
		Color	Gray/Blue/Tan		•	1
		Popular Usage	Decorative		\$61.47 /ton	
Crushed	Granites		Description	Half-Yard	Sold by the Cubic Yard	Direct
		Description	0"-1/4"Crushed			50 Ton Train
	DECOMPOSED	_	2800#	\$47.99	\$85.99	\$47.29
	GRANITE	Coverage @ 3"	100 sqft	Ųoo	Ψυ J.33	¶
	(#DS1, Mfg Sand)	Color	Gray/Blue/Tan		CC4 40 #===	1
		Popular Usage	Walkways	 	\$61.42 /ton	50 Top Train
4次是19月3日共	CRUSHED	Description Weight	1/4"-3/8"Crushed 2800#		#05.00	50 Ton Train
	GRANITE	Coverage @ 3"	2800# 100 sqft	\$47.99	\$85.99	\$47.29
22.3	(#4, Walkway)	Coverage @ 3	Gray/Blue/Tan		~~~.~	1
	(m-r, vvainvvay)	Popular Usage	Walkways		\$61.42 /ton	1
A THE PERSON		Description	1/2"-3/4"Crushed	1		50 Ton Train
	CRUSHED	Weight	2800#	\$47.99	495 00	\$47.29
第二次	GRANITE	Coverage @ 3"	100 sqft	ф47.99	\$85.99	φ41.29
	(#3, Driveway)	Color	Gray/Blue/Tan		-	1
阿托尼亚 水梁、扩大型巴巴亚国		Popular Usage	Driveways		\$61.42 /ton	
Cruehod	imestones		Deceriation	Half-Yard	Sold by the Cubic Yard	Direch
Crusneu L		Description	Description Class	naii-Taru	Cold by the Cubic Taru	Direct
Crusiled		Description	3/4" CrushedClean	Hall-Talu		50 Ton Train
Crusiled L	CRUSHED	Weight	3/4" Crushed…Clean 2600#	\$36.49		
Crusiled L	CRUSHED LIMESTONE	Weight Coverage @ 3"	3/4" CrushedClean 2600# 100 sqft		\$62.99	50 Ton Train
Ordisied E	CRUSHED	Weight	3/4" Crushed…Clean 2600#			50 Ton Train
Grusiled L	CRUSHED LIMESTONE	Weight Coverage @ 3" Color	3/4" Crushed…Clean 2600# 100 sqft Gray		\$62.99	50 Ton Train
Grusifed L	CRUSHED LIMESTONE	Weight Coverage @ 3" Color Popular Usage	3/4" CrushedClean 2600# 100 sqft Gray Driveways / Paths	\$36.49	\$62.99 \$48.45 /ton	50 Ton Train\$37.3150 Ton Train
Grusifed L	CRUSHED LIMESTONE (6A/AG)	Weight Coverage @ 3" Color Popular Usage Description	3/4" CrushedClean 2600# 100 sqft Gray Driveways / Paths 0" - 3/4" Crushed		\$62.99	\$37.31
Grusifed L	CRUSHED LIMESTONE (6A/AG)	Weight Coverage @ 3" Color Popular Usage Description Weight Coverage @ 3" Color	3/4" CrushedClean 2600# 100 sqft Gray Driveways / Paths 0" - 3/4" Crushed 2600# 100 sqft Gray	\$36.49	\$62.99 \$48.45 /ton \$57.99	50 Ton Train\$37.3150 Ton Train
Grusiled L	CRUSHED LIMESTONE (6A/AG) LIMESTONE W/ FINES	Weight Coverage @ 3" Color Popular Usage Description Weight Coverage @ 3" Color Popular Usage	3/4" CrushedClean 2600# 100 sqft Gray Driveways / Paths 0" - 3/4" Crushed 2600# 100 sqft Gray Driveways/Paver Base	\$36.49	\$62.99 \$48.45 /ton	\$37.31 \$37.31 \$50 Ton Train \$34.35
Crusiled E	CRUSHED LIMESTONE (6A/AG) LIMESTONE W/ FINES (21AA-Com)	Weight Coverage @ 3" Color Popular Usage Description Weight Coverage @ 3" Color Popular Usage Description	3/4" CrushedClean 2600# 100 sqft Gray Driveways / Paths 0" - 3/4" Crushed 2600# 100 sqft Gray Driveways/Paver Base 3/8" Crushed	\$36.49	\$62.99 \$48.45 /ton \$57.99 \$44.61 /ton	50 Ton Train\$37.3150 Ton Train
Crusiled E	CRUSHED LIMESTONE (6A/AG) LIMESTONE W/ FINES (21AA-Com)	Weight Coverage @ 3" Color Popular Usage Description Weight Coverage @ 3" Color Popular Usage Description Weight	3/4" CrushedClean 2600# 100 sqft Gray Driveways / Paths 0" - 3/4" Crushed 2600# 100 sqft Gray Driveways/Paver Base 3/8" Crushed 2600#	\$36.49	\$62.99 \$48.45 /ton \$57.99 \$44.61 /ton	\$37.31 \$37.31 \$50 Ton Train \$34.35
Crusiled L	CRUSHED LIMESTONE (6A/AG) LIMESTONE W/ FINES (21AA-Com) OHIO #9 WASHED	Weight Coverage @ 3" Color Popular Usage Description Weight Coverage @ 3" Color Popular Usage Description Weight Coverage @ 3"	3/4" CrushedClean 2600# 100 sqft Gray Driveways / Paths 0" - 3/4" Crushed 2600# 100 sqft Gray Driveways/Paver Base 3/8" Crushed 2600# 100 sqft	\$36.49 \$33.99	\$62.99 \$48.45 /ton \$57.99	\$37.31 \$37.31 \$0 Ton Train \$34.35
Crusiled E	CRUSHED LIMESTONE (6A/AG) LIMESTONE W/ FINES (21AA-Com) OHIO #9 WASHED LIMESTONE	Weight Coverage @ 3" Color Popular Usage Description Weight Coverage @ 3" Color Popular Usage Description Weight Coverage @ 3" Color	3/4" CrushedClean 2600# 100 sqft Gray Driveways / Paths 0" - 3/4" Crushed 2600# 100 sqft Gray Driveways/Paver Base 3/8" Crushed 2600# 100 sqft Gray Gray Oriveways/Payer Base	\$36.49 \$33.99	\$62.99 \$48.45 /ton \$57.99 \$44.61 /ton \$69.99	\$37.31 \$37.31 \$0 Ton Train \$34.35
	CRUSHED LIMESTONE (6A/AG) LIMESTONE W/ FINES (21AA-Com) OHIO #9 WASHED LIMESTONE (#9)	Weight Coverage @ 3" Color Popular Usage Description Weight Coverage @ 3" Color Popular Usage Description Weight Coverage @ 3"	3/4" CrushedClean 2600# 100 sqft Gray Driveways / Paths 0" - 3/4" Crushed 2600# 100 sqft Gray Driveways/Paver Base 3/8" Crushed 2600# 100 sqft Gray Driveways/Paver Base	\$36.49 \$33.99 \$39.99	\$62.99 \$48.45 /ton \$57.99 \$44.61 /ton \$69.99 \$53.84 /ton	50 Ton Train \$37.31 50 Ton Train \$34.35 50 Ton Train \$41.46
	CRUSHED LIMESTONE (6A/AG) LIMESTONE W/ FINES (21AA-Com) OHIO #9 WASHED LIMESTONE	Weight Coverage @ 3" Color Popular Usage Description Weight Coverage @ 3" Color Popular Usage Description Weight Coverage @ 3" Color Popular Usage	3/4" CrushedClean 2600# 100 sqft Gray Driveways / Paths 0" - 3/4" Crushed 2600# 100 sqft Gray Driveways/Paver Base 3/8" Crushed 2600# 100 sqft Gray Driveways/Paver Base 3/8" Crushed 2600# 100 sqft Gray Drives/Walkways/Paver Base	\$36.49 \$33.99	\$62.99 \$48.45 /ton \$57.99 \$44.61 /ton \$69.99	\$37.31 \$37.31 \$50 Ton Train \$34.35
	CRUSHED LIMESTONE (6A/AG) LIMESTONE W/ FINES (21AA-Com) OHIO #9 WASHED LIMESTONE (#9) Concretes	Weight Coverage @ 3" Color Popular Usage Description Weight Coverage @ 3" Color Popular Usage Description Weight Coverage @ 3" Color Popular Usage Description Weight Coverage @ 3" Color Popular Usage	3/4" CrushedClean 2600# 100 sqft Gray Driveways / Paths 0" - 3/4" Crushed 2600# 100 sqft Gray Driveways/Paver Base 3/8" Crushed 2600# 100 sqft Gray Drives/Walkways/Paver Base Description 0" - 1 1/2" Crushed	\$36.49 \$33.99 \$39.99 Half-Yard	\$62.99 \$48.45 /ton \$57.99 \$44.61 /ton \$69.99 \$53.84 /ton Sold by the Cubic Yard	50 Ton Train \$37.31 50 Ton Train \$34.35 50 Ton Train \$41.46 Direct 50 Ton Train
	CRUSHED LIMESTONE (6A/AG) LIMESTONE W/ FINES (21AA-Com) OHIO #9 WASHED LIMESTONE (#9) Concretes CRUSHED	Weight Coverage @ 3" Color Popular Usage Description Weight Coverage @ 3" Color Popular Usage Description Weight Coverage @ 3" Color Popular Usage	3/4" CrushedClean 2600# 100 sqft Gray Driveways / Paths 0" - 3/4" Crushed 2600# 100 sqft Gray Driveways/Paver Base 3/8" Crushed 2600# 100 sqft Gray Driveways/Paver Base 3/8" Crushed 2600# 100 sqft Gray Drives/Walkways/Paver Base	\$36.49 \$33.99 \$39.99	\$62.99 \$48.45 /ton \$57.99 \$44.61 /ton \$69.99 \$53.84 /ton	\$37.31 \$37.31 \$50 Ton Train \$34.35 \$50 Ton Train \$41.46
	CRUSHED LIMESTONE (6A/AG) LIMESTONE W/ FINES (21AA-Com) OHIO #9 WASHED LIMESTONE (#9) Concretes	Weight Coverage @ 3" Color Popular Usage Description Weight Coverage @ 3" Color Popular Usage Description Weight Coverage @ 3" Color Popular Usage Description Weight Coverage @ 3" Color Popular Usage	3/4" CrushedClean 2600# 100 sqft Gray Driveways / Paths 0" - 3/4" Crushed 2600# 100 sqft Gray Driveways/Paver Base 3/8" Crushed 2600# 100 sqft Gray Drives/Walkways/Paver Base Description 0" - 1 1/2" Crushed 2600#	\$36.49 \$33.99 \$39.99 Half-Yard	\$62.99 \$48.45 /ton \$57.99 \$44.61 /ton \$69.99 \$53.84 /ton Sold by the Cubic Yard	50 Ton Train \$37.31 50 Ton Train \$34.35 50 Ton Train \$41.46 Direct 50 Ton Train
	CRUSHED LIMESTONE (6A/AG) LIMESTONE W/ FINES (21AA-Com) OHIO #9 WASHED LIMESTONE (#9) Concretes CRUSHED CONCRETE	Weight Coverage @ 3" Color Popular Usage Description Weight Coverage @ 3" Color Popular Usage Description Weight Coverage @ 3" Color Popular Usage Description Weight Coverage @ 3" Color Popular Usage	3/4" CrushedClean 2600# 100 sqft Gray Driveways / Paths 0" - 3/4" Crushed 2600# 100 sqft Gray Driveways/Paver Base 3/8" Crushed 2600# 100 sqft Gray Drives/Walkways/Paver Base Description 0" - 1 1/2" Crushed 2600# 100 sqft Gray/Multi Driveways/Paver Base	\$36.49 \$33.99 \$39.99 Half-Yard	\$62.99 \$48.45 /ton \$57.99 \$44.61 /ton \$69.99 \$53.84 /ton Sold by the Cubic Yard	50 Ton Train \$37.31 50 Ton Train \$34.35 50 Ton Train \$41.46 Direct 50 Ton Train \$22.70
	CRUSHED LIMESTONE (6A/AG) LIMESTONE W/ FINES (21AA-Com) OHIO #9 WASHED LIMESTONE (#9) Concretes CRUSHED CONCRETE W/ FINES (21AA-CC)	Weight Coverage @ 3" Color Popular Usage Description Weight Coverage @ 3" Color Popular Usage Description Weight Coverage @ 3" Color Popular Usage Description Weight Coverage @ 3" Color Popular Usage	3/4" CrushedClean 2600# 100 sqft Gray Driveways / Paths 0" - 3/4" Crushed 2600# 100 sqft Gray Driveways/Paver Base 3/8" Crushed 2600# 100 sqft Gray Drives/Walkways/Paver Base Description 0" - 1 1/2" Crushed 2600# 100 sqft Gray/Multi Driveways/Paver Base	\$36.49 \$33.99 \$39.99 Half-Yard	\$62.99 \$48.45 /ton \$57.99 \$44.61 /ton \$69.99 \$53.84 /ton Sold by the Cubic Yard \$35.99 \$27.68 /ton	50 Ton Train \$37.31 50 Ton Train \$34.35 50 Ton Train \$41.46 Direct 50 Ton Train
	CRUSHED LIMESTONE (6A/AG) LIMESTONE W/ FINES (21AA-Com) OHIO #9 WASHED LIMESTONE (#9) Concretes CRUSHED CONCRETE W/ FINES (21AA-CC) CONCRETE	Weight Coverage @ 3" Color Popular Usage Description Weight Weight Coverage @ 3" Color Popular Usage	3/4" CrushedClean 2600# 100 sqft Gray Driveways / Paths 0" - 3/4" Crushed 2600# 100 sqft Gray Driveways/Paver Base 3/8" Crushed 2600# 100 sqft Gray Drives/Walkways/Paver Base Description 0" - 1 1/2" Crushed 2600# 100 sqft Gray/Multi Driveways/Paver Base 60% Stone/40% Sand 3000#	\$36.49 \$33.99 \$39.99 Half-Yard \$22.99	\$62.99 \$48.45 /ton \$57.99 \$44.61 /ton \$69.99 \$53.84 /ton Sold by the Cubic Yard \$35.99 \$27.68 /ton	50 Ton Train \$37.31 50 Ton Train \$34.35 50 Ton Train \$41.46 Direct 50 Ton Train \$22.70
	CRUSHED LIMESTONE (6A/AG) LIMESTONE W/ FINES (21AA-Com) OHIO #9 WASHED LIMESTONE (#9) Concretes CRUSHED CONCRETE W/ FINES (21AA-CC) CONCRETE MIX	Weight Coverage @ 3" Color Popular Usage Description Weight Coverage @ 3" Color Popular Usage Description Weight Coverage @ 3" Color Popular Usage Description Weight Coverage @ 3" Color Popular Usage Description Weight Coverage @ 3" Color Popular Usage Description Weight Coverage @ 3" Color	3/4" CrushedClean 2600# 100 sqft Gray Driveways / Paths 0" - 3/4" Crushed 2600# 100 sqft Gray Driveways/Paver Base 3/8" Crushed 2600# 100 sqft Gray Drives/Walkways/Paver Base Description 0" - 1 1/2" Crushed 2600# 100 sqft Gray/Multi Driveways/Paver Base 60% Stone/40% Sand 3000# NA	\$36.49 \$33.99 \$39.99 Half-Yard	\$62.99 \$48.45 /ton \$57.99 \$44.61 /ton \$69.99 \$53.84 /ton Sold by the Cubic Yard \$35.99	50 Ton Train \$37.31 50 Ton Train \$34.35 50 Ton Train \$41.46 Direct 50 Ton Train \$22.70
	CRUSHED LIMESTONE (6A/AG) LIMESTONE W/ FINES (21AA-Com) OHIO #9 WASHED LIMESTONE (#9) Concretes CRUSHED CONCRETE W/ FINES (21AA-CC) CONCRETE	Weight Coverage @ 3" Color Popular Usage Description Weight Coverage @ 3" Color Popular Usage Description Weight Coverage @ 3" Color Popular Usage Description Weight Coverage @ 3" Color Popular Usage Description Weight Coverage @ 3" Color Popular Usage Description Weight Coverage @ 3" Color Coverage @ 3" Color Coverage @ 3" Color	3/4" CrushedClean 2600# 100 sqft Gray Driveways / Paths 0" - 3/4" Crushed 2600# 100 sqft Gray Driveways/Paver Base 3/8" Crushed 2600# 100 sqft Gray Drives/Walkways/Paver Base Description 0" - 1 1/2" Crushed 2600# 100 sqft Gray/Multi Driveways/Paver Base 60% Stone/40% Sand 3000# NA Tan w/ Gravel	\$36.49 \$33.99 \$39.99 Half-Yard \$22.99	\$62.99 \$48.45 /ton \$57.99 \$44.61 /ton \$69.99 \$53.84 /ton Sold by the Cubic Yard \$35.99 \$27.68 /ton \$89.99	50 Ton Train \$37.31 50 Ton Train \$34.35 50 Ton Train \$41.46 Direct 50 Ton Train \$22.70
	CRUSHED LIMESTONE (6A/AG) LIMESTONE W/ FINES (21AA-Com) OHIO #9 WASHED LIMESTONE (#9) Concretes CRUSHED CONCRETE W/ FINES (21AA-CC) CONCRETE MIX	Weight Coverage @ 3" Color Popular Usage Description Weight Coverage @ 3" Color Popular Usage Description Weight Coverage @ 3" Color Popular Usage Description Weight Coverage @ 3" Color Popular Usage Description Weight Coverage @ 3" Color Popular Usage Description Weight Coverage @ 3" Color Popular Usage	3/4" CrushedClean 2600# 100 sqft Gray Driveways / Paths 0" - 3/4" Crushed 2600# 100 sqft Gray Driveways/Paver Base 3/8" Crushed 2600# 100 sqft Gray Drives/Walkways/Paver Base Description 0" - 1 1/2" Crushed 2600# 100 sqft Gray/Multi Driveways/Paver Base 60% Stone/40% Sand 3000# NA Tan w/ Gravel Mix for Concrete	\$36.49 \$33.99 \$39.99 Half-Yard \$22.99	\$62.99 \$48.45 /ton \$57.99 \$44.61 /ton \$69.99 \$53.84 /ton Sold by the Cubic Yard \$35.99 \$27.68 /ton	50 Ton Train \$37.31 50 Ton Train \$34.35 50 Ton Train \$41.46 Direct 50 Ton Train \$22.70 50 Ton Train \$46.19
	CRUSHED LIMESTONE (6A/AG) LIMESTONE W/ FINES (21AA-Com) OHIO #9 WASHED LIMESTONE (#9) Concretes CRUSHED CONCRETE W/ FINES (21AA-CC) CONCRETE MIX (60/40)	Weight Coverage @ 3" Color Popular Usage Description Weight Coverage @ 3" Color Popular Usage Description Weight Coverage @ 3" Color Popular Usage Description Weight Coverage @ 3" Color Popular Usage Description Weight Coverage @ 3" Color Popular Usage Description Weight Coverage @ 3" Color Popular Usage Description Weight Coverage @ 3" Color Popular Usage Description	3/4" CrushedClean 2600# 100 sqft Gray Driveways / Paths 0" - 3/4" Crushed 2600# 100 sqft Gray Driveways/Paver Base 3/8" Crushed 2600# 100 sqft Gray Drives/Walkways/Paver Base Description 0" - 1 1/2" Crushed 2600# 100 sqft Gray/Multi Driveways/Paver Base 60% Stone/40% Sand 3000# NA Tan w/ Gravel Mix for Concrete 1" - 3" Clean	\$36.49 \$33.99 \$39.99 Half-Yard \$22.99	\$62.99 \$48.45 /ton \$57.99 \$44.61 /ton \$69.99 \$53.84 /ton Sold by the Cubic Yard \$35.99 \$27.68 /ton \$89.99 \$59.99 /ton	\$37.31 \$37.31 \$50 Ton Train \$34.35 \$50 Ton Train \$41.46 Direct \$50 Ton Train \$22.70 \$50 Ton Train \$46.19
	CRUSHED LIMESTONE (6A/AG) LIMESTONE W/ FINES (21AA-Com) OHIO #9 WASHED LIMESTONE (#9) Concretes CRUSHED CONCRETE W/ FINES (21AA-CC) CONCRETE MIX (60/40) CRUSHED	Weight Coverage @ 3" Color Popular Usage Description Weight Coverage @ 3" Color Popular Usage Description Weight Coverage @ 3" Color Popular Usage Description Weight Coverage @ 3" Color Popular Usage Description Weight Coverage @ 3" Color Popular Usage Description Weight Coverage @ 3" Color Popular Usage Description Weight Coverage @ 3" Color Popular Usage Description Weight Coverage @ 3" Color Popular Usage	3/4" CrushedClean 2600# 100 sqft Gray Driveways / Paths 0" - 3/4" Crushed 2600# 100 sqft Gray Driveways/Paver Base 3/8" Crushed 2600# 100 sqft Gray Drives/Walkways/Paver Base Description 0" - 1 1/2" Crushed 2600# 100 sqft Gray/Multi Driveways/Paver Base 60% Stone/40% Sand 3000# NA Tan w/ Gravel Mix for Concrete 1 " - 3" Clean 2200#	\$36.49 \$33.99 \$39.99 Half-Yard \$22.99 \$49.99	\$62.99 \$48.45 /ton \$57.99 \$44.61 /ton \$69.99 \$53.84 /ton Sold by the Cubic Yard \$35.99 \$27.68 /ton \$89.99 \$59.99 /ton	50 Ton Train \$37.31 50 Ton Train \$34.35 50 Ton Train \$41.46 Direct 50 Ton Train \$22.70 50 Ton Train \$46.19
	CRUSHED LIMESTONE (6A/AG) LIMESTONE W/ FINES (21AA-Com) OHIO #9 WASHED LIMESTONE (#9) Concretes CRUSHED CONCRETE W/ FINES (21AA-CC) CONCRETE MIX (60/40) CRUSHED CONCRETE	Weight Coverage @ 3" Color Popular Usage Description Weight Coverage @ 3" Color	3/4" CrushedClean 2600# 100 sqft Gray Driveways / Paths 0" - 3/4" Crushed 2600# 100 sqft Gray Driveways/Paver Base 3/8" Crushed 2600# 100 sqft Gray Drives/Walkways/Paver Base Description 0" - 1 1/2" Crushed 2600# 100 sqft Gray/Multi Driveways/Paver Base 60% Stone/40% Sand 3000# NA Tan w/ Gravel Mix for Concrete 1 " - 3" Clean 2200# 70 sqft	\$36.49 \$33.99 \$39.99 Half-Yard \$22.99 \$49.99 DELIVERY ONLY5 YARD	\$62.99 \$48.45 /ton \$57.99 \$44.61 /ton \$69.99 \$53.84 /ton Sold by the Cubic Yard \$35.99 \$27.68 /ton \$89.99	\$37.31 \$37.31 \$50 Ton Train \$34.35 \$50 Ton Train \$41.46 Direct \$50 Ton Train \$22.70 \$50 Ton Train \$46.19
	CRUSHED LIMESTONE (6A/AG) LIMESTONE W/ FINES (21AA-Com) OHIO #9 WASHED LIMESTONE (#9) Concretes CRUSHED CONCRETE W/ FINES (21AA-CC) CONCRETE MIX (60/40) CRUSHED	Weight Coverage @ 3" Color Popular Usage Description Weight Coverage @ 3" Color Popular Usage Description Weight Coverage @ 3" Color Popular Usage Description Weight Coverage @ 3" Color Popular Usage Description Weight Coverage @ 3" Color Popular Usage Description Weight Coverage @ 3" Color Popular Usage Description Weight Coverage @ 3" Color Popular Usage Description Weight Coverage @ 3" Color Popular Usage	3/4" CrushedClean 2600# 100 sqft Gray Driveways / Paths 0" - 3/4" Crushed 2600# 100 sqft Gray Driveways/Paver Base 3/8" Crushed 2600# 100 sqft Gray Drives/Walkways/Paver Base Description 0" - 1 1/2" Crushed 2600# 100 sqft Gray/Multi Driveways/Paver Base 60% Stone/40% Sand 3000# NA Tan w/ Gravel Mix for Concrete 1 " - 3" Clean 2200#	\$36.49 \$33.99 \$39.99 Half-Yard \$22.99 \$49.99	\$62.99 \$48.45 /ton \$57.99 \$44.61 /ton \$69.99 \$53.84 /ton Sold by the Cubic Yard \$35.99 \$27.68 /ton \$89.99 \$59.99 /ton	\$37.31 \$37.31 \$50 Ton Train \$34.35 \$50 Ton Train \$41.46 Direct \$50 Ton Train \$22.70 \$50 Ton Train \$46.19

.5 CUBIC FT (50#) BAGS OF CONSTRUCTION GRAVEL: \$6.49 per Bag...\$5.99 for Full Pallet (60 Bags)

21355 TELEGRAPH ROAD SOUTHFIELD, MI 48033 P: 248-356-8660 www.mainslandscapesupply.com

1-888-89-MAINS

Prices subject to change without notice

All measurements are approximate



DECORATIVE STONE (pg 1)



Picture	Product	Description	Bag	Full Pallet
	PEBBLES	Hand-picked from the beaches of the Baja Region, these Charcoal color stones have been naturally tumbled by the ocean Bag Details	\$23.99	\$21.99
	(1-2" or 2-3")	Coverage per Bag @ 2" 1.5 SqFt	60 Bags equals appr	roximately 1 CuYd

Picture	Product	Description Sold by the Cubic Yard		50 Ton Train
	EGGROCK	Round Natural Stone (1" - 3")Blend of Blue, Grey, Tan & Pinknaturally rounded by glaciers	\$82.99	Direct Ship \$47.34
	EGGROCK	Bag Details	\$61.47 /ton	
		Coverage per Ton @ 2" 100 SqFt	.5 CuFt Bags\$6.49 Each\$5	.99 for 10+
	Crushed Gravel (Available in 3 sizes)Blend of B Grey, Tan & PinkPopular for Driveways and Walkways Small (Decomposed)0" - 1/4"(MfgSand)		\$05.00	
	CRUSHED	Medium (Walkway)1/4" - 1/2"(#4)	\$85.99	\$47.29
	GRANITE	Large (Driveway) 1/2" - 3/4"(#3)		
经济的		Bag Details5cuft (50#)60/Pallet		
	(Sml/Med/Lrg)	Weight per Yard 2800 Pounds	\$61.42 /ton	
		Coverage per Ton @ 2" 100 sqft	.5 CuFt Bags\$6.49 Each\$5	.99 for 10+

Picture	Product	Description	1-2 Tons	3-10 Tons	50 Ton Train
		Crushed Stone (1" - 2")Blend of White and Purple	Super Sacks	Delivery Only	Direct Ship
	ARCTIC	stonesCreamy texture with Matte finish	\$339.00	\$319.00	\$267.96
	RAINBOW	Bag Details5cuft (50#)60/Pallet Weight per Yard2400 Pounds	\$406.80 /yard	\$382.80 /yard	\$321.55 /yard
はは、自然の		Coverage per Ton @ 2" 105 SqFt	.5 CuFt Bags	\$12.49 Each…\$11.99	for 10+ Bags
	ARCTIC WHITE	Crushed Stone (3/4-1")Whitish/Grey color with a hint of Icy-BlueMatte finish with tiny speckles	\$400.00	¢00.00	¢70.24
	DOLOMITE	Bag Details5cuft (50#)60/Pallet	\$109.00	\$89.00	\$70.31
	DOLOMITE	Weight per Yard 2400 Pounds	\$130.80 /yard	\$106.80 /yard	\$84.37 /yard
		Coverage per Ton @ 2" 100 SqFt	.5 CuFt Bags	.\$7.79 Each\$7.29 fo	or 10+ Bags
	BEECHWOOD PEBBLE	Porous Crushed Stone (3/4" - 1")Blend of Tan, Brown & Rusty earthtonesLightweight with a Matte	¢294.00	\$264.00	¢246.49
(4)	PEDDLE	Bag Details5cuft (20#)60/Pallet	\$284.00	\$264.00	\$216.48
经验证	(Stone Bark)	Weight per Yard 1200 Pounds	\$170.40 /yard	\$158.40 /yard	\$129.89 /yard
他是我们的		Coverage per Ton @ 2" 250 SqFt	.5 CuFt Bags	.\$8.79 Each…\$8.29 fe	or 10+ Bags
8 7	BLACK	Crushed Stone (3/4" - 2")the Blackest stone on the marketwet or dryhas a nice shine and is	\$610.00	\$599.00	\$503.16
	CHESTNUT	Bag Details5cuft (25#)60/Pallet	\$619.00	\$399.00 	φουσ. 16
		Weight per Yard 1400 Pounds	\$433.30 /yard	\$419.30 /yard	\$352.21 /yard
		Coverage per Ton @ 2" 200 SqFt	.5 CuFt Bags	\$12.99 Each…\$12.49	for 10+ Bags

Prices subject to change without notice

5/15/2024



DECORATIVE STONE (pg 2)



Picture	Product	Description	1-2 Tons	3-10 Tons	50 Ton Train
		Crushed Stone (3/4" - 1 1/2")Shiny & Matte Black	Super Sacks	Delivery Only	Direct Ship
	BLACK	color with accents of Charcoal, Copper & Burgundy	\$359.00	\$339.00	\$277.98
L. L. S. S.	RAVEN	Bag Details5cuft (50#)60/Pallet	φ339.00	φ339.00	φ211.90
		Weight per Yard 2450 Pounds	\$441.57 /yard	\$416.97 /yard	\$341.92 /yard
		Coverage per Ton @ 2" 100 SqFt	.5 CuFt Bags	\$12.99 Each\$12.4	19 for 10+ Bags
		Crushed Lava Rock (1 - 3")Uniform Charcoal color			
	BLACK LAVA	(Black when wet)Lightweight porous stone with a Matte finish	\$449.00	\$429.00	\$351.78
		Bag Details5cuft (22#)60/Pallet	ψ-1-3.00	Ψ+25.00	4001110
	(Black Mesita)	Weight per Yard 1200 Pounds	\$269.40 /yard	\$257.40 /yard	\$211.07 /yard
		Coverage per Ton @ 2" 250 SqFt	.5 CuFt Bags.	\$9.99 Each\$9.49	for 10+ Bags
		Crushed Marble Chips (1" - 2")Uniform White color			
	CANADIEN	with a Shiny texture	\$244.00	\$224.00	\$183.68
Wax a	MARBLE	Bag Details5cuft (50#)60/Pallet	Ψ2-1-1.00	Ψ22-1.00	V 100100
		Weight per Yard 2400 Pounds	\$292.80 /yard	\$268.80 /yard	\$220.42 /yard
2121110027522-V-121V-101021-211		Coverage per Ton @ 2" 100 SqFt	.5 CuFt Bags.	\$8.99 Each\$8.49	for 10+ Bags
		Crushed Stone (1" - 2")Blend of Pink, Purple &			
77-77-77	FIREFIELD	GreyMatte finish	\$269.00	\$249.00	\$204.18
经工作。		Bag Details5cuft (50#)60/Pallet	V	V =10100	·
子 《为人代》		Weight per Yard 2500 Pounds	\$336.25 /yard	\$311.25 /yard	\$255.23 /yard
		Coverage per Ton @ 2" 100 SqFt	.5 CuFt Bags	\$10.89 Each\$10.3	9 for 10+ Bags
		Crushed Granite (3/4"- 2 1/2")Dark Gray color (Black when wet) with glittery specklescontains			
	MIDNIGHT	some Pink & White waw stripes	\$209.00	\$189.00	\$154.98
	GRANITE	Bag Details5cuft (50#)60/Pallet	•	,	
《 1040年》		Weight per Yard 2700 Pounds	\$282.15 /yard	\$255.15 /yard	\$209.22 /yard
		Coverage per Ton @ 2" 100 SqFt	.5 CuFt Bags.	\$8.99 Each\$8.49	for 10+ Bags
		Crushed GravelCharcoal Grey (Black when wet)			
		with tiny white speckles3-SizesPopular for Landscapes, Driveways & Paths			
	1	, ,			
	ONTARIO	Small (Decomposed) 0" - 1/4"(MfgSand)	\$139.00	\$119.00	¢06.30
	TRAP ROCK	Medium (Walk/Driveway)1/4" - 3/4"(HL1)	\$139.00	\$119.00	\$96.39
The same of the sa		Large (Landscape) 2" - 4"(Rail Ballast) Bag DetailsNA			
		Weight per Yard 2400 Pounds	040000 / /	0.40.00 / 1	A445.07 / 1
		Coverage per Ton @ 2" 100 SqFt	\$166.80 /yard	\$142.80 /yard \$9.49 Each\$8.99	\$115.67 /yard
			.o cur i Bugo.		701 70 · Bags
4 7 1 2 1 1 1		Crushed Quartz (3/4" - 1 1/2")Glossy Pink color with a nice shine	_		
	PINK QUARTZ	Bag Details5cuft (50#)60/Pallet	\$239.00	\$219.00	\$179.58
		Weight per Yard 2400 Pounds	\$286.80 /yard	\$262.80 /yard	\$215.50 /yard
以外外		Coverage per Ton @ 2" 100 SqFt		\$8.99 Each\$8.49	
		Crushed Lava Rock (1 - 3")Uniform Red	: : :: : = 390 :		
	RED LAVA	colorLightweight porous stone with a Matte finish	*		
45. 沙门市。3		Bag Details5cuft (17#)60/Pallet	\$394.00	\$374.00	\$310.42
的可是不同	(Red Mesita)	Weight per Yard 940 Pounds	\$185.18 /yard	\$175.78 /yard	\$145.90 /yard
はなる。	()	Coverage per Ton @ 2" 300 SqFt		\$8.99 Each\$8.49	
			.c Jan t Bago.		ago

Prices subject to change without notice

4/1/2024



DECORATIVE STONE (pg 3)



Picture	Product	Description	1-2 Tons	3-10 Tons	50 Ton Train
ROWLL CONTROL TO TO		Crush Granite (1/2" - 1")Pink color with Black	Super Sacks	Delivery Only	Direct Ship
经 证据	ROSE	speckles and a small shimmer	\$219.00	\$199.00	\$161.19
是是在这种	GRANITE	Bag Details5cuft (50#)60/Pallet	φ 2 19.00	\$199.00	\$101.19
第25年		Weight per Yard 2400 Pounds	\$262.80 /yard	\$238.80 /yard	\$193.43 /yard
		Coverage per Ton @ 2" 100 SqFt	.5 CuFt Bags	\$9.79 Each\$9.29	for 10+ Bags
		Crushed Stone (3/4" - 1 1/2")Blend of Pink & Peach			
10000 1 KK	ROYAL	stones with a Flaky texture	\$409.00	\$389.00	\$322.87
	GORGE	Bag Details5cuft (50#)60/Pallet	φ-100.00	ψοσο.σσ	4022.0 1
这种有限的。		Weight per Yard 2560 Pounds	\$523.52 /yard	\$497.92 /yard	\$413.27 /yard
		Coverage per Ton @ 2" 100 SqFt	.5 CuFt Bags	.\$13.99 Each…\$13.4	19 for 10+ Bags
的国际,在国家和政策		Round Pebbles (1")Blend of Cream/Tan/White			
	SILICA	coloring with a slight shine	\$359.00	\$339.00	\$277.98
	PEBBLES	Bag Details			
经 要提供经验		Weight per Yard 2560 Pounds	\$459.52 /yard	\$433.92 /yard	\$355.81 /yard
		Coverage per Ton @ 2" 100 SqFt	.5 CuFt Bags	.\$11.79 Each…\$11.2	29 for 10+ Bags
TO A LOCAL	SLATE RED	Crushed Stone (3/4" - 1")Uniform Maroon color with a waxy texture			
	SLATE KED	Bag Details5cuft (50#)60/Pallet	\$249.00	\$229.00	\$185.49
	(Barn Red)	Weight per Yard	\$0.70.00 formal	\$054.00 forms	\$204.04 formal
SERVICE AND SERVICE	(barri Keu)	Coverage per Ton @ 2" 100 SqFt	\$273.90 /yard	\$251.90 /yard \$9.49 Each\$8.99	\$204.04 /yard
		Crushed Slate (1/2" - 2 1/2")Silvery-Gray colorFlat	.o cui i bags	ψ9.49 Laciiψ0.99	To To Days
	SLATE	pieces with a smooth, shiny texture	_		
	SCAPE	Bag Details5cuft (50#)60/Pallet	\$274.00	\$254.00	\$208.28
SON STANK	337 =	Weight per Yard 2400 Pounds	\$328.80 /yard	\$304.80 /yard	\$249.94 /yard
		Coverage per Ton @ 2" 100 SqFt	•	.\$10.99 Each…\$10.4	
TALK LAND		Crushed Baked Clay (1/2-2")Terra Cotta Orange			1
任气人公司	SPANISH	color with a Matte Finish	#	0400.00	
	TILE	Bag Details5cuft (50#)60/Pallet	\$209.00	\$189.00	\$153.09
是一个一个		Weight per Yard 1800 Pounds	\$188.10 /yard	\$170.10 /yard	\$137.78 /yard
アトトリア		Coverage per Ton @ 2" 150 SqFt	.5 CuFt Bags	\$8.99 Each\$8.49	for 10+ Bags
		Crushed Gravel (3/4" - 1")Uniform Charcoal color			
	STAR BLACK	(Black when wet) with a slight shimmer	\$249.00	\$229.00	\$187.78
	STAR BLACK	Bag Details5cuft (50#)60/Pallet	Φ249.00	φ229.00	\$107.76
		Weight per Yard 2500 Pounds	\$311.25 /yard	\$286.25 /yard	\$234.73 /yard
		Coverage per Ton @ 2" 100 SqFt	.5 CuFt Bags	\$9.49 Each\$8.99	for 10+ Bags
SAFE SAFE	WALNUT	Soft-Edged Crushed StoneEarthy blend of Tans & YellowsWaxy texture that may have small fossils &			
	PEBBLE	shells	\$269.00	\$249.00	\$204.18
表现在 第二位		Bag Details5cuft (50#)60/Pallet	Ψ200.00	Ψ2-10.00	420 0
	(Merimac)	Weight per Yard 2250 Pounds	\$303.97 /yard	\$281.37 /yard	\$230.72 /yard
		Coverage per Ton @ 2" 100 SqFt	.5 CuFt Bags	.\$10.99 Each…\$10.4	19 for 10+ Bags
10000000000000000000000000000000000000		Crush Stone (3/4"-1 1/2")Blend of Pink, Purple &			
ALCOHOLD STATE	WESTERN	PeachMatte finish	\$404.00	\$384.00	\$318.72
	SUNRISE	Bag Details5cuft (50#)60/Pallet	-		
元 便并在2000年		Weight per Yard 1800 Pounds	\$363.60 /yard	\$345.60 /yard	\$286.85 /yard
		Coverage per Ton @ 2" 140 SqFt	.5 CuFt Bags	.\$12.99 Each\$12.4	19 for 10+ Bags

Prices subject to change without notice

4/1/2024



BASEBALL TURF PRODUCTS

Picture	Product	Description	1-3 Tons	3-39 Tons	40+ Tons
		Baked Red Clay best for "Non-Slide"	Super Sacks	Single-Axle	Direct Ship
	SPORT	Baseball Fields	\$229.00	\$209.00	\$171.38
	CLAY	Bag Details5cuft (50#)60/Pallet	Ψ223.00	Ψ203.00	ψ171.50
14.5		Weight per Yard 2200 Pounds	\$251.90 /yard	\$229.90 /yard	\$188.52 /yard
		Coverage per Ton @ 1" 225 sqft	.5 CuFt Bags	\$12.99 Each…\$12.4	19 for 10+ Bags
		Coarse (3/8") Baked Red Clay used along			
	WARNING	warning tracks	\$229.00	\$209.00	\$171.38
	TRACK CLAY	Bag Details5cuft (50#)60/Pallet			
		Weight per Yard 2200 Pounds	\$251.90 /yard	\$229.90 /yard	\$188.52 /yard
		Coverage per Ton @ 1" 225 sqft	.5 CuFt Bags	\$12.99 Each…\$12.4	19 for 10+ Bags
		Mix of Baked Clay, Raw Clay, & SandBest			
at -	WASHINGTON	for "Slide" Fields	\$219.00	\$199.00	\$163.18
	FIELD MIX	Bag Details5cuft (50#)60/Pallet			
		Weight per Yard 2600 Pounds	\$284.70 /yard	\$258.70 /yard	\$212.13 /yard
		Coverage per Ton @ 1" 210 sqft	.5 CuFt Bags	\$12.99 Each…\$12.4	19 for 10+ Bags
4 2 557		Grey/Tan Limestone Slurry used for			
	DIAMOND DUST	Baseball Fields	\$119.00	\$99.00	\$81.18
	ATHELTIC MEAL	Bag Details5cuft (50#)60/Pallet			
		Weight per Yard 2600 Pounds	\$154.70 /yard	\$128.70 /yard	\$105.53 /yard
		Coverage per Ton @ 1" 210 sqft	.5 CuFt Bags	\$11.99 Each…\$11.4	19 for 10+ Bags

Picture	Product	Description	Bag	Full Pallet
RAPID DRY		Orange Clay conditioner used to absorb moisture around wet areas	·	
		Bag Details50#40/Skid		\$1,239.60 /skid
ATHLETIC ALD MARKE	FIELD MARKER	#1 White Marking Chalk used for striping baseball, soccer & football fields	\$12.99	\$10.99
		Bag Details50#60/Skid		\$659.40 /skid
	MOUND CLAY	Finishing Clay applied over Field Bricks	\$21.99	\$19.99
		Bag Details40#54/Skid		\$1,079.46 /skid
The state of the s	FIELD BRICKS	Red Clay Bricks (4"x8"x2") used around the pitcher's mound & batter's box	\$32.99	\$30.99
AND DESCRIPTION OF THE PERSON		Bag Details8 Bricks/Bag40/Skid		\$1,239.60 /skid

CHECK OUT OUR SELECTION OF TURF SEEDS, PLAYGROUND MULCHES, GOLF SANDS &

4/1/2024

SOUTHFIELD, MI 48033 P: 248-356-8660 www.mainslandscapesupply.com



BOULDERS & COBBLESTONE

MICHIGAN BOULDERS:

These rocks are glacially rounded Michgan fieldstones that range from 4 Inches to 4 Feet in Size. Most stones are tans, blues, creams, and greys. Customers can hand-pick specific sizes or buy them by the ton. Please review our boulder policies below.

Picture	Product	Descrip	tion	Ind. Selected	Bulk Per Ton	Bulk Per Ton	Direct Ship	
		Size	4 - 8"	1-999 Pounds	1/2 Ton - 10 Tons	10+ Tons	50 Tons	
	MICHIGAN OVESIZED	Avg Weight per Rock	8 Pounds	\$0.19	\$134.99	\$124.99	\$93.74	
	COBBLESTONE	Avg Rocks per Ton	250 Rocks	U-PickPer Visit	Scooped	Scooped		
"Grapefruit to	(4 - 8")	Avg Rocks per 10 Lineal Ft	20 Rocks	P	opular for lining f	lowerbeds!!		
Graperiuit to	Coconat		0" 40"	1-999 Pounds	1/2 Ton - 10 Tons	10+ Tons	Direct	
	MICHIGAN	Size Avg Weight per	8" - 12" 30 Lbs	\$0.19	\$144.99	\$134.99	\$101.24	
	FIELDSTONE BOULDERS	Rock Avg Rocks per Ton	65 Rocks	U-PickPer Visit	Scooped	Scooped		
"Bowling Ball to	(8" - 12") o Volleyball"	Avg Rocks per 10 Lineal Ft	12 Rocks	Gre	at for low-profile	garden walls!!	·	
		Size	12" - 18"	1-1999 Pounds	1/2 Ton - 10 Tons	10+ Tons	Direct	
	MICHIGAN FIELDSTONE	Avg Weight per Rock	160 Lbs	\$0.24	\$149.99	\$139.99	\$104.99	
	BOULDERS	Avg Rocks per Ton	12 Rocks	We PickPer Visit	Scooped	Scooped		
"Basketball to	(12" - 18")	12" Weighs Approx. 75# 18" Weighs Approx. 175#		Great for small retaining walls!!				
Baskeldali lo	Беасп Бан			1-1999 Pounds	1/2 Ton - 10 Tons	10+ Tons	Direct	
	MICHIGAN FIELDSTONE	Size Avg Weight per Rock	18" - 24" 300 Lbs	\$0.24	\$159.99	\$149.99	\$112.49	
	BOULDERS	Avg Rocks per Ton	7 Rocks	We PickPer Visit	Scooped	Scooped		
"D 11 "11	(18" - 24")	18" Weighs Ap		Great for protecting your lawn from cars!!			y.	
"Beachball to	Yoga Bali"	24" Weighs Ap	prox. 400#	1-999 Pounds	1/2 Ton - 10 Tons	10+ Tons	Direct	
	MICHIGAN FIELDSTONE	36" Boulders Weigh Appoxin 1500# - 3000#	,	N/A	\$199.99	\$189.99	\$142.49	
	BOULDERS	48" Boulders	s Weigh					
	(36" - 48")	Approximately 3000# - 5000#		Great for	garden monume	nts & focal-point	ts!!	

CANADIEN BOULDERS: These rocks are glacially rounded boulders from Northern Ontario that are scrubbed clean and sorted by size (9-12" or 5-8"). Most stones are white, pink & black with a slight sparkle. Customers can hand-pick specific stones or buy them by the ton.

Picture	Product	Descrip	tion	Ind. Selected	Bulk Per Ton	Bulk Per Ton	Direct Ship
		Size	5 - 8"	1-999 Pounds	1/2 Ton - 5 Tons	5+ Tons	
	CANADIEN BOULDERS (5" - 9")	Avg Stones/Ton Avg Stones/Crate Weight per Basket	200 Stones 450 Stones 4500 Lbs (2.25 Tons)	\$0.39	\$399.99 Weighed Baskets	\$379.99 Weighed Baskets	N/A
"Grapefruit to C	oconut"	Avg Weight per Stone	10 Lbs	Popular for lining flowerbeds!!			
		Size	9 - 12"				
	CANADIEN BOULDERS	Avg Stones/Ton Avg Stones/Crate	80 Stones 200 Stones	\$0.39	\$399.99	\$379.99	N/A
	(9" - 12")	Weight per Basket	4500 Lbs (2.25 Tons)	U-PickPer Visit	Weighed Baskets	Weighed Baskets	
"Bowling Ball to Volleyball"		Avg Weight per Stone	25 Lbs	F	Popular for lining f	lowerbeds!!	

BOULDER POLICIES:

4/1/2024

- * Boulders are difficult to estimate. All sizes, weights, and sales quotes are approximate.
- * Customers may be required to put a credit card on file for billing after boulders are selected and weighed.
- * Customers buying "You-Pick" boulders are doing so at their own risk. To prevent injuries, please wear appropriate gloves & shoes.
- * To prevent mistakes, customers may be required to visit our Southfield store to select boulders for your specific project.
- * Boulders take time to select. Please arrive at our yard AT LEAST 1 HOUR before Closing Time if you'd like to pickup boulders, and please be patient when selecting.'
- * Dumping boulders WILL CAUSE DAMAGE. We recommend dumping in a "soft" area rather than on hard pavement. Larger boulders may REQUIRE a forklift delivery.
- * For safety & insurance reasons, **WE DO NOT INSTALL BOULDERS**. If we deliver boulders with a Forklift, we will gladly place them as close to the area as our machine can fit without risking property damage, however, we are a delivery service, not an installation service.



WALLSTONE & FLAGSTONE

** ALL FLAGSTONE ORDERS UNDER 1000# WILL BE CHARGED BY THE POUND **

Wa	llstone	Description		Pound	Sold by the Ton (2000#)
	COLONIAL WALLSTONE (AVAILABLE 1-3" or 3-6")	Weight per Pallet Thickness Face Ft per Ton Color / Description	3000# (1.5 Tons) 1/2" - 6" 20 Face Feet Blue, Green or Lilac	\$0.33 \$658 /Ton	\$329.00
	WESTERN MOUNTAIN WALLSTONE	Weight per Pallet Thickness Face Ft per Ton Color / Description	3000# (1.5 Tons) 1/2" - 6" 20 Face Feet Brown/Tan/Rose	\$0.34 \$678 /Ton	\$339.00
	TUMBLED WESTERN MOUNTAIN (SELECT)	Weight per Pallet Thickness Face Ft per Ton Color / Description	3000# (1.5 Tons) 1 1/2" 20 Face Feet Tumbled Brown/Tan	\$0.70 \$1,398 /Ton	\$699.00
	TUMBLED BLUE STONE (SELECT, FULL COLOR)	Weight per Pallet Thickness Face Ft per Ton Color / Description	3000# (1.5 Tons) 1 1/2" 20 Face Feet Tumbled Blue/Full	\$0.44 \$878 /Ton	\$439.00
	CANADIEN CARAMEL GUILLOTINED DRYWALL	Weight per Pallet Thickness Face Ft per Ton Color / Description	4000# (2 Tons) 7" 20 Face Feet Tan/Cream/Grey	\$0.47 \$940 /Ton	\$479.00

** FACE FEET COVERAGE BASED ON 12" THICK WALL...FULL PALLETS WILL HAVE CRUMBS **

Irregular	Flagstone	Description		Pound	Sold by the Ton (2000#)
W.	OHIO BLUE FLAGSTONE	Weight per Pallet Thickness Square Ft per Ton Color / Description	3000# (1.5 Tons) 1" - 1.5" 100 SqFt Blue/Grey	\$0.52 \$1,038 /Ton	\$519.00
	CANADIEN FLAGSTONE (PREMIUM/SMOOTH)	Weight per Pallet Thickness Square Ft per Ton Color / Description	5000# (2.5 Tons) 2" 75 SqFt Grey/Charcoal/Buff	\$0.56 \$1,118 /Ton	\$559.00
	PENNSYLVANIA FLAGSTONE (FULL COLOR)	Weight per Pallet Thickness Square Ft per Ton Color / Description	3000# (1.5 Tons) 1 1/4" - 2" 75 - 100 SqFt Green/Full Color	\$0.55 \$1,098 /Ton	\$549.00
	PENNSYLVANIA FLAGSTONE (LILAC COLOR)	Weight per Pallet Thickness Square Ft per Ton Color / Description	3000# (1.5 Tons) 1 1/4" - 2" 75 - 100 SqFt Lilac	\$0.59 \$1,178 /Ton	\$589.00

Dimensional Flagstone		onal Flagstone Description		Sold by the Square Foot	
		Weight per Pallet	Varies	Loose	Full Pallets
	PENNSYLVANIA CUT	Thickness	1 1/2" Nominal	ሲፈ በ በ በ	\$9.99
	FULL COLOR	Available Sizes	1'x1' 1'x2' 2'x2'	\$10.99	\$9.99
The state of the s	(NATURAL CLEFT)	Color / Description	Green/Full Color		
		Weight per Pallet	Varies	Loose	Full Pallets
	PENNSYLVANIA CUT	Thickness	1 1/2" Nominal	\$11.99	\$10.99
	TRUE BLUE	Available Sizes	1'x1' 1'x2' 2'x2'	का।.उठ	פפיטוע ן
	(NATURAL CLEFT)	Color / Description	Blue		

** THERMAL FINISH CUT STONE AVAILABLE FOR SPECIAL ORDER...CALL FOR PRICING **

Belgium Blocks		Description		Sold by the Blocks	
30000		Stones per Pallet	Varies	Each	100+ Blocks
W. S. S. A. Land	BELGIUM BLOCKS	Size	4" x 5" x 9"	\$10.99	\$9.99
	(WHITE, PINK, BLACK)	Description	Granite Blocks for Curbs	φιυ.33	φ ઝ. ઝઝ
		Colors	White, Pink, Black		

21355 TELEGRAPH ROAD SOUTHFIELD, MI 48033 P: 248-356-8660 www.mainslandscapesupply.com



LEDGEROCK

CANADIEN CARAMEL LEDGEROCK

Product	Description	Specifications	Sold by the Ton	45 Ton Direct Shipment
WALL MATERIAL (9-12" THICK)	These beautiful limestone outcroppings are fantastic for retaining walls, seawalls, steps, and hillside accent pieces. They have a variety of earthtones that	Weighs 165 Pounds per Cubic FtMost	\$199.00	\$159.00
STEP MATERIAL (6-8" THICK)	include greys, tans, creams & chocolates. We offer this stone for pickup, delivery, or direct-shipment throughout the entire State of Michigan.	OIZCU SIADS	\$279.00	\$239.00











- ** This is a naturally quarried product...Color & Texture variations will occur in natural stone
- ** Direct Shipment prices based on delivery to Macomb, Oakland & Wayne Counties. Call for pricing on delivery to other regions
- ** Customer must unload truck within 2 hours...Anything over 2 Hours will be charged at \$200/hour
- ** Direct Shipments must be pre-paid before dispatching...please allow 3-5 business days for delivery

4/1/2024

21355 TELEGRAPH ROAD SOUTHFIELD, MI 48033 P: 248-356-8660 www.mainslandscapesupply.com



PAVER ACCESSORIES

Picture	Product	Description		1 Gallon	5 Gallon
SRW.	BRICK PAVER SEALER	Water-Based sealer for CONCRETE PAVERS that enhances the color of brick, protects against stains, and protects pavers from chipping & crumbling. Please read instructions before applying.	Close	\$54.99	\$165.99
Paver Seal	Water Based (SRW)	Available Sizes	High- Gloss	\$62.99	\$214.99
STW.	BRICK & STONE SEALER	Oil-Based sealer for CONCRETE PAVERS & NATURAL STONE that enhances the color of brick, protects against stains, and protects pavers from chipping & crumbling. Please read instructions before applying.	Low- Gloss Xtreme	\$65.99	\$295.99
LCV Premium Sea	Oil Based (SRW)	Available Sizes	High- Gloss Xtreme	\$84.99	\$334.99
	· · · · · · · · · · · · · · · · · · ·	General-purpose paver wash. It is a MUST-USE product to pre	pare pavers	1 Gallon	Case (4)
SKW	PAVER WASH CLEANER	for sealing. This multi-purpose wash can tackle polyhaze, efflore ground-in dirt	escence and		
Pare Clean See See See See See See See See See Se	All-Purpose Cleaner	Available Sizes1 Gallon4 per Cas	е	\$28.99	\$26.99
	(SRW)	Coverage per Gallon200 sqft			
		Xylene is used strip previous layers of sealant from almo	1 Gallon	Case (4)	
SRW-	XYLENE SOLVENT	surfaces. Please read instructions before applying			
SOLVENT	Aggressive Cleaner	Available Sizes 1 Gallon4 per Cas	\$49.99	\$45.99	
	(SRW)	Coverage per Gallon200 sqft			
	CONSTRUCTION		Size	Each	Case (12)
E Co.	ADHESIVE	Use this construction adhesive to lock brick and block together in HORIZONTAL applications. This product has amazing strength		\$6.99	\$6.49
	Superior Strength (SRW)	is weather-proof, & sets quickly.	28 Oz	\$11.99	\$11.49
. /	CONSTRUCTION		Size	Each	Case (12)
Stratical #	ADHESIVE	Use this construction adhesive to lock brick and block together in VERTICAL applications. It has the fastest setup time on the market5 SECONDS!! This product has amazing strength, is	10 Oz	\$9.29	\$8.79
Me diceste	<i>Rapid Set</i> (SRW)	weather-proof, & sets quickly.	28 Oz	\$17.29	\$16.79
		10NESAND polymeric sand is a specially formulated, high-performance mix of calibrated	olors	Bag	Pallet (63 Bags)
10NESAND	ONE-SAND		s Beige	\$35.99	\$34.99
STATE OF THE STATE	Polysand, Heavy	performance and durability is ideal for all newly Grani	te Grey	\$35.99	\$34.99
ATTORNA CHILDREN A CANDON COME.		installed pavers or slabs, as well as paver joint replacement on existing walkways, patios or even Absolu	ıte Black	\$48.99	\$47.99
22.Pag (884)	(OAKS50#)	sloped driveways. 10neSand remains stable and just flexible enough, maintaining its durability and	n White	\$48.99	\$47.99
an action and a		, , <u>, , , , , , , , , , , , , , , , , </u>		Bag	Pallet (63 Bag)
SALES TOP PAYER CONTROL OF THE PAYER CONTR	ASPHALT PATCH Heavy-Commercial	Commercial GradeNo heating or mixin requiredUsed to repair potholes	g	\$26.99	\$25.99
	(Quikrete50#)				



CAULK GUN
Standard...\$7.99 each
Large...\$14.99 each



SLIT FOAM ROLLER...\$15.99 each

21355 TELEGRAPH ROAD SOUTHFIELD, MI 48033 P: 248-356-8660 www.mainslandscapesupply.com

ARTERRA PORCELAIN PAVERS





WHAT MAKES

















Low Maintenance

High Wear Rating

Freeze/Thaw Resistant

Slip Resistant

UV Resistant

Strong

Stain Resistant

Limited Warranty

					•
Porcelain Pavers	Descri	ption	Box (Pair)	Full Crate	3+ Crates
BETON ANTHRACITE PAVERS	Beton Anthracite Arterra Pav hues in a subtle, elegant pat finish, these porcelain pave both indoors and outdoors, commercial and resid	ttern. Offered with a matte rs are perfect for projects and they are suitable for	\$9.49 per SqFt	\$8.49 per SqFt	\$7.49 per SqFt
	Size	24" x 24" x 2cm			
	SqFt per Crate	224 SqFt	\$75.92 /box	\$1,901.76 /crate	\$1,677.76 /crate
QUARZO GRAY PAVERS	Quarzo Gray Arterra Pavers reminiscent of natural quartz beauty of natural-looking s porcelain. Install these be kitchens and baths, aroun kitchen, common areas whe flow of flooring from	z. These pavers offer the tone with the benefits of eautiful pavers in busy and the pool and outdoor en you want a continuous	\$9.99 per SqFt	\$8.99 per SqFt	\$7.99 per SqFt
	Size	24" x 24" x 2cm			
	SqFt per Crate	256 SqFt	\$79.92 /box	\$2,301.44 /crate	\$2,045.44 /crate
QUARTZ WHITE PAVER	Quartz White Arterra Pave whites & greys. Available quartz-like appearance of the to the overall aesthetic, whil finish provide a contempora perfect for indoor & outdo commercial	in 24"x24", the elegant ese porcelain pavers adds le a low sheen and matte ry look. These pavers are por use in residential &	\$11.99 per SqFt	\$10.99 per SqFt	\$9.99 per SqFt
	Size	24" x 24" x 2cm			
	SqFt per Crate	256 SqFt	\$95.92 /box	\$2,813.44 /crate	\$2,557.44 /crate
PRAIA CARRARA PAVERS	Praia Carrara Arterra Pave white marble look with subtle take on a timeless classic oversized format with an e durable and low-maintena perfect for residential & lig including patios, walkw	grey veining for a modern c. Offered in an 24x24" elegant matte finish, this ance porcelain paver is ght commercial projects	WAS \$10.99 per SqFt	\$7.	
	Size SqFt per Crate	24" x 24" x 2cm 256 SqFt	\$2,813.44 /crate	CLEARA \$2,045.44	

DELIVERY ONLY...FULL-CRATES...PLEASE ALLOW 2-4 BUSINESS DAYS



Beton Blanco \$8.49/SqFt...Crate \$7.49/SqFt...3+ Crates 224 SqFt/Crate



Beton Grey \$8.49/SqFt...Crate \$7.49/SqFt...3+ Crates 224 SqFt/Crate



Fossil Snow \$10.99/SqFt...Crate \$9.99/SqFt...3+ Crates 240 SqFt/Crate



Tiera Ivory \$7.49/SqFt...Crate \$6.49/SqFt...3+ Crates 256 SqFt/Crate



True Bluestone \$10.29/SqFt...Crate \$9.29/SqFt...3+ Crates 240 SqFt/Crate



Bluestone \$10.29/SqFt...Crate \$9.29/SqFt...3+ Crates 240 SqFt/Crate

4/1/2024

21355 TELEGRAPH RUAD SOUTHFIELD, MI 48033 P: 248-356-8660 www.mainslandscapesupply.com



NATURAL STONE PAVERS



THESE NATURAL STONE PAVERS ARE SAW-CUT FOR A FORMAL APPEARANCE & HAVE A UNIFORM THICKNESS FOR EASY INSTALL.

DELIVERY ONLY...FULL-CRATES...PLEASE ALLOW 2-4 BUSINESS DAYS

Cut Natur	al Stone Pavers	Desc	ription	Full Crate	3+ Crates
	CARRIBEAN BLUE PAVERS	color tones with soften edges a classic, yet eye-catching I	re an assortment of ocean-blue and corners. These pavers offer ook that is ideal for walkways, I pool areas.	\$11.99 per SqFt	\$10.99 per SqFt
		Size SqFt per Crate	Assorted Sizes2cm 120-180 SqFt	varies	varies
	MYSTIC BLACK PAVERS	DESCRIPTION	COMING SOON	\$11.99 per SqFt	\$10.99 per SqFt
	TAVERO	Size SqFt per Crate	Assorted Sizes2cm 120-180 SqFt	varies	varies
N M	NOVA GRAY PAVERS		COMING SOON	\$12.99 per SqFt	\$11.99 per SqFt
	FAVENS	Size SqFt per Crate	Assorted Sizes2cm 120-180 SqFt	varies	varies
	TUSCANY BEIGE PAVERS	Tuscany Porcini Tumbled Travertine pavers are stunning in color with rich creams and beiges with dark browns and grays. These pavers are available in a variety of sizes and are recommended for interior and exterior use.		\$11.99 per SqFt	\$10.99 per SqFt
	PAVERS	Size SqFt per Crate	10-Kit3cm 160 SqFt	\$1,918.40 /crate	\$1,758.40 /crate
	MAYRA WHITE PAVERS	DESCRIPTION COMING SOON		\$11.99 per SqFt	\$10.99 per SqFt
	TAVERO	Size SqFt per Crate	10-Kit3cm 160 SqFt	\$1,918.40 /crate	\$1,758.40 /crate
	SILVER TRAVERTINE	with beige and grey tone throughout. These pavers are	a mixture of light and dark silver s with significant movement one of the most popular choices g materials.	\$13.99 per SqFt	\$12.99 per SqFt
	PAVERS	Size SqFt per Crate	10-Kit3cm 160 SqFt	\$2,238.40 /crate	\$2,078.40 /crate

GOT A SMALL JOB?? CHECKOUT OUR IN-STOCK DISCONTINUED COLORS:



Mountain Bluestone 10-Kit

was...\$13.99/SqFt **NOW...\$9.99/SqFt!!**160 SqFt/Crate



White Mist 10-Kit

was...\$13.99/SqFt **NOW...\$9.99/SqFt!!**160 SqFt/Crate



Cosmic "Black" 16x24

was...\$13.99/SqFt **NOW...\$9.99/SqFt!!** 160 SqFt/Crate

21355 TELEGRAPH ROAD SOUTHFIELD, MI 48033 P: 248-356-8660 www.mainslandscapesupply.com



PIEDRA PEBBLES





THESE PEBBLES & FIREGLASS PRODUCTS ARE PERFECT FOR ENHANCING LANDSCAPES AND FOCAL POINTS.

Piedra	a Pebbles	Description	Per Bag	10+ Bags
	BLACK POLISHED	These black beach pebbles are polished for a shiny-black color and smooth texture.	\$33.99	\$31.99
	PEBBLES	Bag Details40#55/Pallet	per Bag	per Bag
		Weight per Pallet2200 Pounds		A4 750 45 / 4
	.75"-1.25"	Coverage per Bag @ 2" NA		\$1,759.45 /crate
CANAL PROPERTY.	RED POLISHED	These red beach pebbles are polished for a shiny-red color and smooth texture.	\$33.99	\$31.99
	PEBBLES	Bag Details40#55/Pallet	per Bag	per Bag
		Weight per Pallet2200 Pounds		A
199	1"-2"	Coverage per Bag @ 2" NA		\$1,759.45 /crate
	MULTI-COLOR POLISHED	These multi-color beach pebbles are polished for a shiny color and smooth texture.	\$33.99	\$31.99 •MEII •24.99
	PEBBLES	Bag Details20#55/Pallet	SALEIL	SALEII
		Weight per Pallet1100 Pounds	£26.99	£24.99
	75"-1.25"	Coverage per Bag @ 2" NA	3200	200
	MULTI-COLOR NON-POLISHED	These black beach pebbles are tumbled for a smooth texture.	\$14.99	\$12.99
	PEBBLES	Bag Details30#56/Pallet	SALEII	SALEIL
		Weight per Pallet1680 Pounds	411.99	69.99
	75"-1.25"	Coverage per Bag @ 2" NA	217	7
	LUBAAL AVA	These white beach pebbles are tumbled for a matte-	\$33.99	\$31.99
1	HIMALAYA	white color and smooth texture.		क्रा.उठ
	WHITE PEBBLES	Bag Details40#55/Pallet	per SqFt	per SqFt
H		Weight per Pallet2200 Pounds		\$4.7E0.4E /avata
	1"-2" or .75"-1.25"	Coverage per Bag @ 2" NA		\$1,759.45 /crate

Quantum Fire Glass		Description	Per 20# Bag	5+ Bags
MARINE BLUE SAPPHIRE BLUE	COPPER BROWN GLACIAL SILVER	These crushed glass stones are perfect for a many uses, including fireplace glass and fire pit glass, gardens, water features, aquariums, landscapes, and more. Does not emit any soot, ash, or harmful chemicals.	\$49.99	\$47.99
GALAXY BLACK		Bag Details		

4/15/2024

21355 TELEGRAPH ROAD SOUTHFIELD, MI 48033 P: 248-356-8660 www.mainslandscapesupply.com



EVERGRASS ARTIFICIAL TURF















Anti-Microbial

Lifetime Residential, 10 year Commerical

Drains Quickly

Looks Like Real Grass

Kid and Pet Friendly

Virtually No Maintenance

Evergras	s Turf	Des	cription	Custom Cut	1 - 2 Rolls	3+ Rolls
	EMERALD	through from mulitpl	ade shape lets light filter e angles for authentically appearance.	10' x 15' Min	4	4.
	GREEN TURF	Blade Pile (Height):	40mm (1.57")	\$2.29	\$1.95	\$1.75
	76oz	Weight (Thickness):	76oz	Per SqFt	Per SqFt	Per SqFt
		Size of Roll:	15' x 100'		\$2,919.75 /Roll	\$2,627.78 /Roll
	SUMMER	combination of field gre	e of 280 inches per hour, een and olive green, coupled I shade variation.	10' x 15' Min	4. 4.	4
	GOLD TURF	Blade Pile (Height):	45mm (1.75")	\$2.29	\$1.95	\$1.75
	96oz	Weight (Thickness):	96oz	Per SqFt	Per SqFt	Per SqFt
		Size of Roll:	15' x 100'		\$2,919.75 /Roll	\$2,627.78 /Roll

DELIVERY ONLY...FULL-ROLLS...PLEASE ALLOW 2-4 BUSINESS DAYS



Emerald Green Turf

110oz...44mm (1.75") \$2.29/SqFt...1-2 Rolls \$2.09/SqFt...3+ Rolls 1500 SqFt/Roll



Putting Green Turf

78oz...16mm (.63") \$2.29/SqFt...1-2 Rolls \$2.09/SqFt...3+ Rolls 1500 SqFt/Roll



Meadow Green Pet Turf

91oz...30mm (1.18") \$1.79/SqFt...1-2 Rolls \$1.59/SqFt...3+ Rolls 1500 SqFt/Roll



Viridian Turf

91oz...45mm (1.75") \$1.99/SqFt...1-2 Rolls \$1.79/SqFt...3+ Rolls 1500 SqFt/Roll

INSTALLATION INSTRUCTIONS:



DON'T FORGET YOUR ACCESSORIES!!



Green Wonderfill Sand \$35.99/Bag...\$32.99/5+ 50# Bags...56/Crate



6" Turf Tape \$74.99/Roll 6"x75'...6 Rolls/Case



6" Staples \$0.19 Each...\$79.99/Box 6"...1000/Box



6" Turf Nails \$119.99/Box 6"...50#/Box



Landscape Fabric Sizes & Prices Vary

4/1/2024

21355 TELEGRAPH ROAD SOUTHFIELD, MI 48033 P: 248-356-8660 www.mainslandscapesupply.com



CLASSIC PAVERS (60mm)



STOCKED COLORS



Champagne



Marble Grey



Chestnut



Product	Sizes	Packaging	Layer	Full Pallets	5+ Pallets
		SqFt/Pallet106 sqft (477 Full18 Halves)			
	Standard	SqFt/Layer11.8 sqft (54 Bricks)	\$70.43	\$550.14	\$528.94
	4" x 8"	Layers/Pallet 9 Layers per pallet	per Layer	per Pallet	per Pallet
60mm Thick		Pallet Weight 2900 Pounds	\$5.97 /SqFt	\$5.19 /SqF	t \$4.99 /SqFt

21355 TELEGRAPH ROAD SOUTHFIELD, MI 48033



COLONNADE PAVERS (60mm)



STOCKED COLORS









Greyfield

Sandalwood

Timberwood

Onyx (6x9 Only)

SPECIAL ORDER COLORS





				13.0	4/15/2024
Product	Sizes	Packaging	Layer	Full Pallets	5+ Pallets
	Square	SqFt/Pallet104 sqft (360 Sq, 144 Sml)			
	6" x 6"	SqFt/Layer11.56 sqft (40 Sq, 16 Sml)	\$70.33	\$550.16	\$529.36
	Small Rect	Layers/Pallet 9 Layers per pallet	per Layer	per Pallet	per Pallet
	3" x 6"	Pallet Weight 2925 Pounds	\$6.08 /SqFt	\$5.29 /SqFt	\$5.09 /SqFt
		SqFt/Pallet105 sqft (288 Bricks)			_
	Lrg Rect	SqFt/Layer11.67 sqft (32 Bricks)	\$70.99	\$555.45	\$534.45
	6" x 9"	Layers/Pallet 9 Layers per pallet	per Layer	per Pallet	per Pallet
		Pallet Weight 2826 Pounds	\$6.08 /SqFt	\$5.29 /SqFt	\$5.09 /SqFt
	Jumbo Sq	SqFt/Pallet98 sqft (180 Bricks)			
	9" x 9"	SqFt/Layer10.9 sqft (20 Bricks)	\$66.31	\$518.42	\$498.82
	9 x 9	Layers/Pallet 9 Layers per pallet	per Layer	per Pallet	per Pallet
	(Special Order)	Pallet Weight2750 Pounds	\$6.08 /SqFt	\$5.29 /SqFt	\$5.09 /SqFt
	Jumbo Rect	SqFt/Pallet104 sqft (144 Bricks)			_
	9" x 12"	SqFt/Layer11.56 sqft (16 Bricks)	\$70.33	\$550.16	\$529.36
	9 X 12	Layers/Pallet 9 Layers per pallet	per Layer	per Pallet	per Pallet
60mm Thick	(Special Order)	Pallet Weight2936 Pounds	\$6.08 /SqFt	\$5.29 /SqFt	\$5.09 /SqFt

21355 TELEGRAPH ROAD SOUTHFIELD, MI 48033 P: 248-356-8660 www.mainslandscapesupply.com

Special order colors: Full pallets only, delivery only, pre-paid only, allow 3-5 business days

**No returns Prices subject to change without notice

**Measurements are approximate, not actual

1		



NUEVA SLAB (60mm)



STOCKED COLORS











Champagne

Marble Grey

Milano

Onyx (8x16 & 12x24 Only)

Chestnut (8x16 Only)

SPECIAL ORDER COLORS







Product	Sizes	Packaging	Layer	Full Pallets	5+ Pallets	
	Lrg Rect	SqFt/Pallet103.4 sqft (16 Lrg, 24 Sq, 24 Sml)				
	16" x 24" Square	SqFt/Layer12.9 sqft (2 Lrg, 3 Sq, 3 Sml)	\$94.80	\$660.73	\$640.05	
	16" x 16" Small Rect	Layers/Pallet 8 Layers per pallet	per Layer	per Pallet	per Pallet	
	8" x 16"	Pallet Weight2940 Pounds	\$7.35 /SqFt	\$6.39 /SqFt	\$6.19 /SqFt	
		SqFt/Pallet103.4 sqft (120 Sml Rect)				
	Small Rect 8" x 16"	SqFt/Layer12.9 sqft (15 Sml)	\$94.80	\$660.73	\$640.05	
		Layers/Pallet 8 Layers per pallet	per Layer	per Pallet	per Pallet	
		Pallet Weight2912 Pounds	\$7.35 /SqFt	\$6.39 /Sq⊢t	\$6.19 /Sq⊢t	
		SqFt/Pallet104.6 sqft (54 Rect)				
	Rectangle 12" x 24"	SqFt/Layer11.6 sqft (6 Rect)	\$85.24	\$668.39	\$647.47	
		Layers/Pallet 9 Layers per pallet	per Layer	per Pallet	per Pallet	
60mm Thick		Pallet Weight3017 Pounds	\$7.35 /SqFt	\$6.39 /SqFt	\$6.19 /Sq⊢t	

21355 TELEGRAPH ROAD SOUTHFIELD, MI 48033 P: 248-356-8660 www.mainslandscapesupply.com

Special order colors: Full pallets only, delivery only, pre-paid only, allow 3-5 business days

^{**}No returns



RIALTO SLAB (60mm)



STOCKED COLORS











Champagne

Marble Grey

Milano

Onyx (8x16 Only)

Chestnut (8x16 Only)

SPECIAL ORDER COLORS







Product	Sizes	Packaging	Layer	Full Pallets	5+ Pallets
	Lrg Rect	SqFt/Pallet103.4 sqft (16 Lrg, 24 Sq, 24 Sml)			
-	16" x 24" Square	SqFt/Layer12.9 sqft (2 Lrg, 3 Sq, 3 Sml)	\$94.80	\$660.73	\$640.05
	16" x 16" Small Rect	Layers/Pallet 8 Layers per pallet	per Layer	per Pallet	per Pallet
	8" x 16"	Pallet Weight2940 Pounds	\$7.35 /SqFt	\$6.39 /SqFt	\$6.19 /SqFt
		SqFt/Pallet103.4 sqft (120 Sml Rect)			
	Small Rect 8" x 16"	SqFt/Layer12.9 sqft (15 Sml)	\$94.80	\$660.73	\$640.05
		Layers/Pallet 8 Layers per pallet	per Layer	per Pallet	per Pallet
		Pallet Weight2912 Pounds	\$7.35 /SqFt	\$6.39 /SqFt	\$6.19 /SqFt
		SqFt/Pallet103.4 sqft (40 Pieces)			
	Rectangle 16" x 24"	SqFt/Layer12.9 sqft (5 Pieces)	\$94.80	\$660.73	\$640.05
		Layers/Pallet 8 Layers per pallet	per Layer	per Pallet	per Pallet
60mm Thick		Pallet Weight2952 Pounds	\$7.35 /SqFt	\$6.39 /Sq⊢t	\$6.19 /Sq⊢t

21355 TELEGRAPH ROAD SOUTHFIELD, MI 48033

P: 248-356-8660
www.mainslandscapesupply.com

"Special order colors: Full pallets only, delivery only, pre-paid only, allow 3-5 business days

**No returns

Prices subject to change without notice

'Straps/Layers & Fulls Pallets only

**Measurements are approximate, not actual

OAKS PAVERS...SPECIAL ORDER...USA

MOLINA SLAB (60mm)



3-Piece: 6x12: 12x24:

93 SqFt/Pallet 93 SqFt/Pallet

\$6.29 /sqft

93 SqFt/Pallet 24x24: 77.5 SqFt/Pallet

RIDGEFIELD PLUS (70mm)



CASSINA COPING (70mm)



NUEVA XL SLAB (60mm)



RIDGEFIELD SMOOTH (70mm)





THESE PAVERS ARE AVAILABLE FOR DELIVERY ONLY. ALL SPECIAL ORDERS MUST BE PRE-PAID, ARE NON-REFUNDABLE, COME IN FULL-PALLETS ONLY, AND ARE GENERALLY DELIVERED IN 3-5 BUSINESS DAYS.



21355 TELEGRAPH ROAD SOUTHFIELD, MI 48033 P: 248-356-8660 ww.mainslandscapesupply.co

MAIN'S OAKS PAVERS...SPECIAL ORDER...CANADA

NUEVA PAVER (80mm)



MONTEREY SLAB (60mm)



ETERNA (100mm)



\$13.99 /sqft | 100X300: 64 SqFt/Pallet 57 SqFt/Pallet 62 SqFt/Pallet 64.6 SqFt/Pallet 64.6 SqFt/Pallet

VILLANOVA (80mm)



\$7.69 /sqft Rect: 76.5 SqFt/Pallet 2-Piece: 76.5 SqFt/Pallet

MOLINA (80mm)



\$9.79 /sqft | 69.8 SqFt/Pallet | 12x24: 69.8 SqFt/Pallet | 69.8 SqFt/P

RIALTO PAVER (80mm)



\$7.99 /sqft | Sml Rect: | 77.5 SqFt/Pallet | 77.5 S

MARKET (80mm)



\$10.49 /sqft 1-Piece: 69.8 SqFt/Pallet

OASIS COPING (60mm)



\$18.49 /each 1-Piece: 36 Pieces/Pallet

21355 TELEGRAPH ROAD SOUTHFIELD, MI 48033 P: 248-356-8660 ww.mainslandscapesupply.co

LAREDO TUMBLED WALL









STOCKED COLORS









Chartan

Greystone

Sandalwood

Onyx

SPECIAL ORDER COLORS



Champagne

Product	Size	Packaging	Each	Full Pallet	5+ Pallet
		Units/ Pallet 100 pieces per pallet	#4.00	6470	64.00
	4" x 12" x 8"	Weight/ PieceApprox 28 pounds each	\$4.99	\$4.79	\$4.69
	Nominal	Pallet Weight2800 Pounds	per piece	per piece	per piece
		Exposed Face AreaModular (Varies)		\$479.00 /pallet	\$469.00 /pallet

4/15/2024

Prices subject to change without notice
21355 TELEGRAPH ROAD
SOUTHFIELD, MI 48033
P: 248-356-8660
www.mainslandscapesupply.com



LAREDO SMOOTH WALL

STOCKED IN SOUTHFIELD





STOCKED COLORS



Champagne



Marble Grey



Onyx

Product	Size	Packaging	Each	Full Pallet		5+ Pall	et
	4" x 12" x 8"	Units/ Pallet	\$4.99 per piece	\$4.79 per piece		\$4.6 per pied	_
		Exposed Face AreaModular (Varies)		\$479.00 /p	allet	\$469.00	/pallet

Prices subject to change without notice
21355 TELEGRAPH ROAD

21355 TELEGRAPH ROAD SOUTHFIELD, MI 48033 P: 248-356-8660 www.mainslandscapesupply.com



ORTANA WALL



STOCKED COLORS



Champagne



Marble Grey



Sandalwood



Desert



Timberwood



Mountain



Onyx

Product	Size	Packaging	Each	Full Pallet	5+ Pallets
	Tapered Unit 8"Wx6"Tx12"D	Units/ Pallet	\$6.79 per piece	\$6.59 per piece \$395.40 /pallet	\$6.49 \$389.40 /pallet
	Standard Unit 8"Wx6"Tx12"D Special Order	Units/ Pallet	\$6.79 per piece	\$6.59 per piece \$395.40 /pallet	\$6.49 \$389.40 /pallet
	90* Corner 12"Wx6"Tx8"D	Units/ Pallet	\$18.19 per pair	\$17.99 per pair \$431.76 /pallet	\$17.89 \$429.36 /pallet
	2ft Coping 24"Wx3"Tx12"D Special Order	Units/ Pallet	\$12.09 per piece	\$11.89 per piece \$285.36 /pallet	\$11.79 \$282.96 /pallet
AND SOME	1ft Coping 12"Wx3"Tx12"D	Units/ Pallet	\$6.09 per piece	\$5.89 per piece \$424.08 /pallet	\$5.79 \$416.88 /pallet

21355 TELEGRAPH ROAD SOUTHFIELD, MI 48033
P: 248-356-8660
www.mainslandscapesupply.com

**Special order colors: Full pallets only, delivery only, pre-paid only, allow 3-5 business days

**No returns Prices subject to change without notice



NUEVA 150 WALL



SPECIAL ORDER COLORS







Champagne

Marble Grey

Onyx (Coping Only)





Cloudburst

Milano

Product	Size	Paci	caging	Full Pallet	5+ Pallets
	15.75"Wx5.91"Tx11.8"D				,
16" Unit	72 Pounds				
	19.7"Wx5.91"Tx11.8"D	<u>Layer Packaging</u>	Pallet Packaging		
20" Unit	85 Pounds	SqFt per Layer 6.5 SqFt	SqFt per Pallet 26 SqFt	\$17.49	\$16.99
=	19.7"Wx5.91"Tx11.8"D	Linear Ft per Layer 13.1 LinFt Pieces per Layer 2 of Each Size	Linear Ft per Pallet52.5 LinFt Pieces per Pallet8 of Each Size	per SqFt \$454.74 /pallet	per SqFt \$441.74 /pallet
20" End Unit	97 Pounds	Weight per Layer 700 Pounds Layers per Pallet4 Layers	Weight per Pallet 2832 Pounds	, , , , , , , , , , , , , , , , , , ,	Ψ
	23.6"Wx5.91"Tx11.8"D				
24" Unit	100 Pounds				
		Layer Packaging	Pallet Packaging	Each	Qty
	23.6"Wx3"Tx13.4"D	SqFt per Layer1.5 SqFt	SqFt per Pallet 12 SqFt	\$11.49	\$10.99
	23.0 ************************************	Linear Ft per Layer 5.9 LinFt	Linear Ft per Pallet 47.2 LinFt	Each	Each
Coping Unit	78 Pounds	Pieces per Layer2 Unit / 1 End	Pieces per Pallet16 Unit / 8 End	\$275.76 /pallet	\$263.76 /pallet
Caning End		Weight per Layer 234 Pounds	Weight per Pallet 1872 Pounds	φ270.70 /ραποί	φ200.70 γραποί
Coping End		Layers per Pallet8 Layers			

21355 TELEGRAPH ROAD
SOUTHFIELD, MI 48033
P: 248-356-8660
www.mainslandscapesupply.com
"Special order colors: Full pallets only, delivery only, pre-paid only, allow 3-5 business days
"No returns Prices subject to change without notice



NUEVA 75 WALL



SPECIAL ORDER COLORS







Champagne

Marble Grey

Onyx (Coping Only)





Cloudburst

Milano

Product	Size	Pack	caging	Full Pallet	5+ Pallets
16" Unit	15.75"Wx2.95"Tx11.8"D 36 Pounds				
20" Unit	19.7"Wx2.95"Tx11.8"D 42.5 Pounds	<u>Layer Packaging</u> SqFt per Layer3.25 SqFt	Pallet Packaging SqFt per Pallet 19.5 SqFt	\$17.49	\$16.99
20" End Unit	48.5 Pounds	Linear Ft per Layer 13 LinFt Pieces per Layer 2 of Each Size Weight per Layer 700 Pounds	Linear Ft per Pallet78 LinFt Pieces per Pallet12 of Each Size Weight per Pallet2589 Pounds	per SqFt \$341.06 /pallet	per SqFt \$331.31 /pallet
	23.6"Wx2.95"Tx11.8"D 50 Pounds	Layers per Pallet 6 Layers			
24" Unit	23 6"Wx3"Tx13 4"D	Layer Packaging SqFt per Layer1.5 SqFt Linear Ft per Layer 5.9 LinFt	Pallet Packaging SqFt per Pallet 12 SqFt Linear Ft per Pallet 47.2 LinFt	\$11.49	\$10.99
Coping Unit	78 Pounds	Pieces per Layer2 Unit / 1 End Weight per Layer 234 Pounds Layers per Pallet8 Layers	Pieces per Pallet 16 Unit / 8 End Weight per Pallet 1872 Pounds	Each \$275.76 /pallet	Each \$263.76 /pallet

21355 TELEGRAPH ROAD SOUTHFIELD, MI 48033 P: 248-356-8660 www.mainslandscapesupply.com

**Special order colors: Full pallets only, delivery only, pre-paid only, allow 3-5 business days
**No returns Prices subject to change without notice

Measurements are approximate, not actual

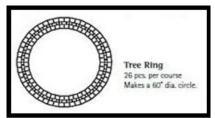


MODECO ONE WALL









SPECIAL ORDER COLORS









Chartan Greystone Sandstone Onyx

4/1/2024

Product	Size	Packaging	Each	Full Pallet	5+ Pallet
		Units/ Pallet180 pieces per pallet			
	7.25"Wx3.5"Tx Pallet Weight	Weight/ PieceApprox 12.2 pounds each	\$3.79 per piece	\$3.59	\$3.49
		Pallet Weight2196 Pounds		per piece	per piece
		Exposed Face Area1/6 Sq Face Ft		\$646.20 /pallet	\$628.20 /pallet

Prices subject to change without notice
21355 TELEGRAPH ROAD

21355 TELEGRAPH ROAD SOUTHFIELD, MI 48033 P: 248-356-8660 www.mainslandscapesupply.com



MODAN WALL




SPECIAL ORDER COLORS







Champagne



Milano **Twilight** 4/1/2024


		Williamo	iwiligiit		4/1/2024
Product	Size	Pack	aging	Full Pallet	5+ Pallets
	26"Wx4.3"Tx8.6"D				
660 Unit	80 Pounds				
	21.6"Wx4.3"Tx8.6"D	Layer Packaging	Pallet Packaging		
550 Unit	67 Pounds	SqFt per Layer 9.4 SqFt Linear Ft per Layer 26 LinFt	SqFt per Pallet 28.1 SqFt Linear Ft per Pallet78 LinFt	\$17.79	\$17.29
		Pieces per Layer4 of Each Size	Pieces per Pallet12 of Each Size	per SqFt \$499.90 /pallet	per SqFt \$485.85 /pallet
440 Unit	53 Pounds	Weight per Layer 961 Pounds Layers per Pallet3 Layers	Weight per Pallet 2884 Pounds		
	13"Wx4.3"Tx8.6"D				
330 Unit	40 Pounds				
		<u>Layer Packaging</u>	Pallet Packaging		
	17.3"Wx4.3"Tx8.6"D	SqFt per Layer8.3 SqFt	SqFt per Pallet 25 SqFt	\$8.39	\$7.89
		Linear Ft per Layer 23 LinFt	Linear Ft per Pallet 69.3 LinFt	Each	Each
	53 Pounds	Pieces per Layer16 Pieces	Pieces per Pallet48 Pieces	\$402.72 /pallet	\$378.72 /pallet
Linear Unit		Weight per Layer 848 Pounds Layers per Pallet3 Layers	Weight per Pallet 2544 Pounds	·	·
		Layers per ranct Layers			

Prices subject to change without notice
21355 TELEGRAPH ROAD **SOUTHFIELD, MI 48033**

P: 248-356-8660
www.mainslandscapesupply.com
"Special order colors: Full pallets only, delivery only, pre-paid only, allow 3-5 business days
**No returns



NUEVA STEP



STOCKED COLORS



Champagne



Marble Grey



Milano



Onyx

SPECIAL ORDER COLORS



Cloudburst

4/1/2024

Product	Size	Packaging	Each
		Units/ Pallet 4 pieces per pallet	_
The state of the s	ILILO EXOLOT	Weight/ PieceApprox 360 pounds each	\$99.99
	Tx 15.75D Nominal	Pallet Weight1440 Pounds	¥ 3 3 3 3
		Exposed Face AreaModular (Varies)	per piece

21355 TELEGRAPH ROAD
SOUTHFIELD, MI 48033
P: 248-356-8660
www.mainslandscapesupply.com
**Special order colors: Full pallets only, delivery only, pre-paid only, allow 3-5 business days
**No returns
Prices subject to change without notice



FRONTERRA CURB







SPECIAL ORDER COLORS



Chartan





Greystone Onyx 4/1/2024

	•				4/1/2025
Product	Size	Packaging	Each	Full Pallet	5+ Pallets
1		Units/ Pallet 108 pieces per pallet			
	15L" x 4"W" x 6"T	Weight/ PieceApprox 27.3 pounds each	\$6.49	\$6.39	\$6.29
	Nominal	Pallet Weight2946 Pounds	per piece	per piece	per piece
		Exposed Face Area1.22 Linear Ft		\$690.12 /pallet	\$679.32 /pallet

Prices subject to change without notice 21355 TELEGRAPH ROAD SOUTHFIELD, MI 48033 P: 248-356-8660 www.mainslandscapesupply.com



WALLS & STEPS



Picture	Product	Description	Price
	3 FOOT STEP	Size	\$69.99
	4 FOOT STEP	Size	\$89.99
	CUSTOM LENGTHS	SizeCustomSpecial Order WeightCustomSpecial Order	\$25 PER LINEAR FOOT SPECIAL ORDER
	2-STEP RISER	Used to build-up 2 steps	\$19.99 per Pair
	3-STEP RISER	Used to build-up 3 steps	\$29.99 per Pair
	SPLASH BLOCK	Size 3"H x 11"W x 30"L	\$18.99

CUSTOM SIZE STEPS AVAILABLE

4/1/2024

21355 TELEGRAPH ROAD SOUTHFIELD, MI 48033 P: 248-356-8660 www.mainslandscapesupply.com



BESTWAY PATIO STONES

Picture	Product	Description	Per Piece	Full Pallet
		Size 24"W x 24"L x 1.75"H	Was	CLEARANCE!!
	FLAGSTONE	SqFt per Stone 4 SqFt		
	PATTERN	Weight75 Pounds	\$15.99	\$11.99
	24" x 24"	Units per Pallet25 Stones	ψ13.33	ψ11.33
		Weight per Pallet 1875 Pounds		
Available Colors: Natural Gray	, Nightfall			\$299.75 /pallet
		Size24"W x 24"L x 1.75"H	Was	CLEARANCE!!
	BASKETWEAVE	SqFt per Stone 4 SqFt		
	PATTERN	Weight75 Pounds	\$15.99	\$11.99
	24" x 24"	Units per Pallet25 Stones	Ψ10.00	Ψ11.55
		Weight per Pallet 1875 Pounds		
Available Colors: White				\$299.75 /pallet
		Size24"W x 24"L x 1.75"H	Was	CLEARANCE!!
	STANDARD	SqFt per Stone 4 SqFt		
	PRESS	Weight75 Pounds	\$15.99	\$11.99
	24" x 24"	Units per Pallet25 Stones	Ψ10.00	Ψ11.55
		Weight per Pallet 1725 Pounds		
Available Colors: Natural Gray	, Charcoal, Red			\$299.75 /pallet
		Size 24"W x 24"L x 1.75"H	Was	CLEARANCE!!
	SMOOTH	SqFt per Stone 4 SqFt		
	SURFACE	Weight 75 Pounds	\$15.99	\$11.99
	24" x 24"	Units per Pallet25 Stones	ψ10.00	Ψ11.55
		Weight per Pallet 1875 Pounds		
Available Colors: Natural Gray	, White			\$299.75 /pallet

ALSO ON CLEARANCE!!!

16x16 STANDARD PRESS PATIO STONES...\$4.99 EACH!!!



21355 TELEGRAPH ROAD SOUTHFIELD, MI 48033 P: 248-356-8660 www.mainslandscapesupply.com



EDGING

Picture	Description	Colors	Each	Bundle (5)
BLACK DIAMOND	DescrptionPlastic, Smooth Side, Commercial			
CONTRACTOR EDGING	Length & Thickness20' Long x 5 1/2" Tall			
	Available ColorsBlack	Dlask	¢40.00	¢47.00
	Stakes & Connectors per Piece4 Stakes1 Connector	Black	\$18.99	\$17.99
	Extra Stakes & Connectors \$2.79/Stake\$2.79/Connector			
Ų.	60, 90, 120 & Kits (4 Stakes+Tube; \$7.99/Stake Kit\$7.99/Corners			
20 Ft Length	MORE DURABLE THAT THE BIG-BOX STORES!!	Includes	s 4 Stakes & 1 C	onnector
DIAMOND PAVER EDGE	DescrptionPVC, L-Shaped, Commercial Grade	Colors	Each	Bundle (10)
	Length & Thickness8' Long x 1.75" Tall			
	Available ColorsBlack	Black	\$21.99	\$20.99
BABABA	Stakes & Connectors per Piece4 Spikes (10")Connectors N/A	Diack	Ψ21.33	Ψ20.33
	Extra Stakes & Connectors \$2.79 per SpikeConnectors N/A			
8 Ft Length	STRONGER THAN THE COMPETITION!!		Includes 4 Spike	s
PERMALOC PRO-LINE	Descrption Aluminum, Light Commercial Grade	Colors	Each	Box (15)
•	Length & Thickness8' Long x 4" Tall x 1/8" Thick	Silver	\$25.99	\$24.99
	Available ColorsSilver (mill), Black, Bronze, Green	GG.	Ψ20.00	Ψ24.55
	Stakes & Connectors per Piece3 StakesConnectors N/A	Black, Bronze,	\$29.99	\$28.99
	Extra Stakes & Connectors \$2.99 per StakeConnectors N/A	Green	Ψ23.33	Ψ20.33
8 Ft Length	GREAT FOR CURVED EDGES!!		Includes 3 Stake	s
PERMALOC CLEAN-LINE	Descrption Aluminum, Commercial Grade	Colors	Each	Box (15)
	Length & Thickness8' Long x 4" Tall x 1/8" Thick	Silver	\$27.99	\$26.99
	Available ColorsSilver (mill), Black, Bronze, Green		V =1100	
	Stakes & Connectors per Piece3 StakesConnectors N/A	Black, Bronze,	\$31.99	\$30.99
А.	Extra Stakes & Connectors \$2.99 per StakeConnectors N/A	Green		•
8 Ft Length	GREAT FOR STRAIGHT LINES!!		Includes 3 Stake	
DURA EDGE STEEL	DescrptionSteel, Commercial Grade	Thickness	Each	Bundle (10)
	Length & Thickness10' Long4" Tall	12 Gauge	\$36.99	\$34.99
	Available Colors Green, Black, Brown (special order)	Stocked	•	• • • • •
	Stakes & Connectors per Piece4 StakesConnectors N/A	14 Gauge	NA	\$33.99
	Extra Stakes & Connectors \$3.99 per StakeConnectors N/A	Spec.Order		
10 Ft Length	BEST STEEL EDGING ON THE MARKET!!		Includes 4 Stake	
DURA EDGE STEEL	DescrptionSteel, Commercial Grade	Thickness	Each	Bundle (10)
	Length & Thickness16' Long4" Tall1/8" or 3/16" Thick	3/16" Thick	\$99.99	\$94.99
	Available ColorsGreen, Black, Brown (special order)	Stocked	•	'
	Stakes & Connectors per Piece 6 StakesConnectors N/A	1/8" Thick	NA	\$66.99
	Extra Stakes & Connectors \$3.99 per StakeConnectors N/A	Spec.Order		
16 Ft Length	BEST STEEL EDGING ON THE MARKET!!		Includes 6 Stake	
	SPECIAL ORDER16' Long x 5" Tall x 1/4" Thick (All Colors)	Colors	Each (7 Min.)	Pallet (50)
2/255 754-5	SPARIL ROAD	ALL	\$199.99	\$189.99
	GRAPH ROAD LD, MI 48033		Λ Λ Γ	Ne
P: 248-3	356-8660		'/ 	A' ->)

P: 248-356-8660
www.mainslandscapesupply.com
Prices subject to change without notice

MAIN'S LANDSCAPE SUPPLY

GRASS SEED & SOD

Product	Blend	Descrip	otion	Pound	25# Bag	50# Bag
SUN & SHADE MIX (MDOT Class A)	30% Kentucky Bluegrass 98/85 40% Creeping Red Fescue 30% Perennial Rye	Blended for Su areasGrows a c reduces of Germination: Life Span:	dense turf that	\$4.39	\$93.99	\$164.99
		Coverage per #:	175 sqft		\$3.76 /Lb	\$3.30 /Lb
SHADY MIX	10% Kentucky Blue 85/80 10% Chewings Fescue	Premium blend that performance in	Shady areas	\$5.29	\$112.99	\$198.99
(Geo-Pro)	20% Perennial Rye 30% Creeping Red Fescue 30% Kent Creeping Red Fescue	Germination: Life Span: Coverage per #:	6-30 Days Indefinitely 175 sqft		\$4.52 /Lb	\$3.98 /Lb
SUNNY MIX	25% Kentucky Bluegrass 85/80 25% Baron Kentucky Bluegrass	Fine blade pron lawntreated to p above-grou	protect against	\$4.39	\$93.99	\$164.99
(Geo-Pro)	25% Perennial Rye 25% Creeping Red Fescue	Germination: Life Span: Coverage per #:	6-30 Days Indefinitely 175 sqft		\$3.76 /Lb	\$3.30 /Lb
CONTRACTOR	10% Kentucky Bluegrass 85/80 40% Creeping Red Fescue	Sun-ShadeDeep-Rooted, Drought- ResistentLow-maintenance for high-traffic		\$3.49	\$74.99	\$130.99
MIX (GreenPlus)	40% Annual Rye 10% Perennial Rye	Germination: Life Span: Coverage per #:	6-30 Days Indefinitely 175 sqft		\$3.00 /Lb	\$2.62 /Lb
KENTUCKY (85/80)	100% Kentucky Bluegrass 85/80	Full S Germination: Life Span: Coverage per #:	30 Days Indefinitely 175 sqft	\$4.09	\$86.99 \$3.48 /Lb	\$153.99 \$3.08 /Lb
		Shace			φ3.40 /LD	φ3.00 /LD
CREEPING RED FESCUE	100% Creeping Red Fescue	Germination: Life Span:	30 Days Indefinitely	\$4.69	\$99.99	\$175.99
		Coverage per #:	175 sqft		\$4.00 /Lb	\$3.52 /Lb
PERENNIAL RYE	100% Perennial Rye	Partial Germination: Life Span:	3-7 Days 3 Years	\$3.99	\$84.99	\$149.99
		Coverage per #:	175 sqft		\$3.40 /Lb	\$3.00 /Lb

Product	Size	Per Piece	Full Pallet (80 Pcs)
SOD (Ken. Blue Blend		\$7.99	\$7.19
for Sunny Areas)	10 sqft/piece80/pallet		

CHECK OUT OUR STRAW PRODUCTS & FERTILIZERS!











Prices subject to change without notice
21355 TELEGRAPH ROAD

21355 TELEGRAPH ROAD SOUTHFIELD, MI 48033 P: 248-356-8660 ww.mainslandscapesupply.com 1-888-89-MAINS

4/1/2024



STRAW & FERTILIZER PRODUCTS

Picture	Product	Description	Specifications	Each	10+
	STRAW BALE	Covering your grass seed with straw will help retain moisture, prevent erosion & washout, and protect your seed from birds.	1ft x 2ft x 3ft Bale covers 400 sqft	\$15.99	\$14.99
	EZ STRAW MULCH	An Easy-To-Use alternative to traditional straw bales. This Shredded Straw w/Tack has all the benefits of traditional Straw with less-mess.	2.5 cubic Bale covers 500 sqft	\$15.99	\$13.99
COMBINATION Lawn Repair Mix	EZ STRAW	A 4-Part Mixture of SUN/SHADE Grass Seed, Shredded Straw Mulch, Fertilizer	11# Bale covers 200 sqft	\$23.99	\$20.99
The control of the co	LAWN REPAIR (Contains Seed)	& Tackifier that is used to repair lawn patches.	28# Bale covers 600 sqft	\$44.99	\$41.99
0,0	STRAW	Straw that is woven into a mess blanket	EZ STRAW 4ft x 50ft (200 sqft)lnc. 15 pegs	\$29.99	\$27.99
South of the last	BLANKET	to cover grass seed.	SMB-8 COMMERCIAL 8 ft x 112.5 (900 sqft)	\$48.99	\$44.99
Preen WED PREVAILE	PREEN	A granular weed-preventer that can be sprinkled into your flower beds to help	16# Bag covers 2560 sqft	\$41.99	\$40.99
Proces	WEED PREVENTER	prevent weed seeds from germinating.	31# Bag covers 5000 sqft	\$59.99	\$58.99
Milorganita	MILORGANITE 6-4-0	An All-Purpose, Slow-Release, Non- Burning Fertilizer that can be applied 4 times a year. Popular because it is "Goof-Proof."	32# Bag covers 2500 sqft	\$19.99	\$18.99
ALL		Capital Brand All-Purpose Fertilizer that	50# Bag covers 10,000 sqft		
PURPOSE	ALL PURPOSE	can be applied throughout the	12% Nitrogen Healthy Green Foliage	\$34.99	\$33.99
12 - 12 - 12	12-12-12	yearprimarily used for Trees, Shrubs, and Gardens.	12% Phosphorous Strong Roots & Blooms	7000	700.00
			12% Potassium Healthy Plant Growth		
CRABGRASS	CDADODAGO	Capital Brand Pre-Emergent to be	50# Bag covers 5,000 sqft		
PREVENTER 19 - 0 - 4	CRABGRASS PREVENTER	applied to lawns in EARLY SPRING for the prevention of crabgrass. Active	19% Nitrogen Healthy Green Foliage 0% Phosphorous Strong Roots & Blooms	\$34.99	\$33.99
w/DITHIOPYR	19-0-4	Ingredient is Dithiopyr.	4% Potassium Healthy Plant Growth		
		0 10 10 10 10 10 10 10 10 10 10 10 10 10	40# Bag covers 10,000 sqft		
weed & feed	WEED & FEED	Capital Brand Weed & Feed to be applied in SPRING to eliminate	22% Nitrogen Healthy Green Foliage	¢24.00	¢22.00
22 - 0 - 6 W/TRMS6	22-0-6	broadleaf weeds like dandelions. Active Ingredient is Trimec.	0% Phosphorous Strong Roots & Blooms	\$34.99	\$33.99
W// UC\$UUXI36		ingredient is Tilffiec.	6% Potassium Healthy Plant Growth		

WHAT DO THOSE FERTILIZER NUMBERS MEAN?

NITROGEN %	PHOSPHOROUS %	POTASSIUM %
NITROGEN PROMOTES HEALTHY	PHOSPHOROUS CREATES STRONG ROOT	POTASSIUM IS A VITAL NUTRIENT FOR
FOLIAGE & BRIGHT GREEN COLOR	SYSTEMS & VIBRANT BLOOMS	OVERALL HEALTHY PLANT GROWTH

21355 TELEGRAPH ROAD SOUTHFIELD, MI 48033 P: 248-356-8660 www.mainslandscapesupply.com



FABRICS, FENCING & STAKES

WEED FABR	RIC	Description	Sold	Each
		3' x 50'Heavy Commercial	\$18	.99
		3' x 100'Heavy Commercial	\$36	.99
	Weed Fabric	3' x 300'Heavy Commercial	\$99	.99
	(Pro-Steel Plus)	4' x 300'Heavy Commercial	\$124	1.99
		6' x 300'Heavy Commercial	\$174	1.99
		12' x 300'Heavy Commercial	\$339).99
GEO-GRID		Description	Sold	Each
#####	Strata-Grid (SGB-30)	4' x 50'	\$69	.99
####	Strata-Orio (OOD-30)	6.25' x 144'	\$219	0.99
CONSTRUC	TION FENCE	Description	Each	Pallet (35)
	Silt Fence (#79369)	2'(T) x 100'(L)6' Spacing Stakes	\$59.99	\$53.99
DINO DEGO	O NIAIL O	Meets Oakland County Specs		
PINS, PEGS,	, & NAILS	Description	Each	Case
Steel StakesUse	ed for Edging	8" Length200 Stakes per Case	\$2.99	\$239.99
Steel StaplesUse	ed for Fabric	6" Length1000 Staples per Case	\$0.19	\$79.99
WOODEN ST	TAKES	Description	Each	Bundle
Hardwood Tree St	akes-3 Ft(25/Bundle)	2"(W) x 2"(D) x 3'(L)25 per Bundle	SPECIAL ORDER	\$99.99
Hardwood Tree St	akes-4 Ft(20/Bundle)	2"(W) x 2"(D) x 4'(L)20 per Bundle	\$6.49	\$109.99
Hardwood Tree St	akes-5 Ft(15/Bundle)	2"(W) x 2"(D) x 5'(L)15 per Bundle	\$6.99	\$89.99
Hardwood Tree St	akes-6 Ft(12/Bundle)	2"(W) x 2"(D) x 6'(L)12 per Bundle	\$7.49	\$77.99
Hardwood Tree St	akes-7 Ft(12/Bundle)	2"(W) x 2"(D) x 7'(L)12 per Bundle	SPECIAL ORDER	\$84.99
BURLAP		Description	Per Linear Yd	Per Roll
		40"(W) X 100'(L)	Full Rolls Only	\$72.99
0	Burlap Rolls	40"(W) X 300'(L)	\$2.99	\$199.99
	Untreated	60"(W) X 300'(L)	Full Rolls Only	\$289.99
		72"(W) X 300'(L)	Full Rolls Only	\$319.99

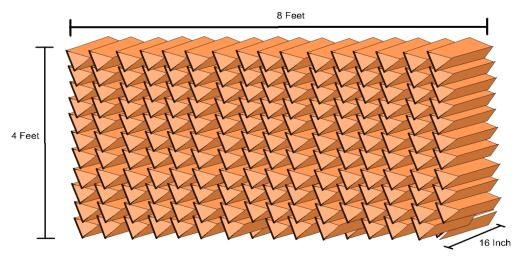
4/1/2024



FIREWOOD

WHAT IS A FACE CORD?

A Face Cord consists of 16" Logs that are stacked approx. 4ft High x 8ft Wide.



ALL MEASUREMENTS ARE APPROXIMATE & WILL VARY DEPENDING ON THE LOG SPLITS

Picture	Product	Description	1/8 FC	1/4 FC	1/2 FC	Face Cord
	FIREWOOD	Our Firewood is a mixture of hardwoods that is seasoned for 1 year. All logs are cut to approximately 16" lengths.	\$44.00	\$69.00	\$119.00	\$189.00
			2ft x 2ft	4ft x 2ft	4ft x 4ft	4ft x 8ft





DUMP DELIVERY AVAILABLE 1 CORD MINIMUM...NO STACKING

4/1/2024

21355 TELEGRAPH ROAD SOUTHFIELD, MI 48033 P: 248-356-8660 www.mainslandscapesupply.com



MOON VALLEY FURNITURE

25% OFF ALL MOON VALLEY FURNITURE!!

	Number	Outdoor Furniture Description	Dimensions & Weight	MSRP	SALE PRICE
	M-1000	56" Round Table (w/ attached)	88"L, 88"W, 30"H / 207 lbs.	\$1,979	<i>\$1,484</i>
ES	M-600	6' Picnic Table	72"L, 55"W, 31"H / 129 lbs.	\$1,119	\$839
TABLES	M-700	7' Picnic Table	84"L, 55"W, 31"H / 158 lbs.	\$1,189	\$892
TA	M-800	8' Picnic Table	96"L, 55"W, 31"H / 170 lbs.	\$1,259	\$944
	M-1800	25" End Table	28"L, 18"W, 19"H / 23 lbs.	\$259	\$194
				4000	4077
RS	M-1500	Lawn Chair	28"L, 31"W, 40"H / 36 lbs.	\$369	\$277
CHAIRS	M-1700	Lawn Chair Rocker	28"L, 36"W, 40"H / 40 lbs.	\$359	\$269
Ċ	M-1400	Tete-a-Tete	66"L, 25"W, 40"H / 75 lbs.	\$649	\$487
	M-100	5' Lawn Swing	89"L, 76"W, 69"H / 150 lbs.	\$959	\$719
(0	M-101			, , , ,	-
<u>8</u>		5' Swing (seat only)	64"L, 26"W, 48"H / 64 lbs.	\$529	\$397
SWINGS	M-102	5' Swing (frame only)	94"L, 74"W, 70"H / 48 lbs.	\$529	\$397
S	M-120	Tete-a-Tete Swing	89"L, 76"W, 69"H / 148 lbs.	\$989	\$742
	M-200	Double Glider	96"L, 96"W, 78"H / 307 lbs.	\$1,999	\$1,499
S	M-103	5' Swing Canopy (w/hrdwr)		\$419	\$314
Ë			80"L, 50"W, 12"H / 16 lbs.		.
Ö	SP-22	5' Swing Canopy Only		\$369	\$277
AN	M-123	Tete-a-Tete Swing Canopy (w/hrdwr)	84"L, 50"W, 15"H / 17 lbs.	\$479	\$359
OB	TT-25	Tete-a-Tete Swing Canopy Only	,	\$409	\$307
SWING CANOPIES	M-201	Glider Canopy (w/hrdwr)	88"L, 64"W, 15"H / 20 lbs.	\$629	\$472
SV	GP-18	Glider Canopy Only	00 L, 04 W, 13 Π / 20 IDS.	\$559	\$419



Picnic Table



56" Round Table



Lawn Swing



Lawn Chair



Tete-a-Tete



Tete-a-Tete Swing (w/Cnpy)



Double Glider (w/Cnpy)

Prices subject to change without notice



MATERIAL DISPOSAL



(SOUTHFIELD LOCATION ONLY)

CUSTOMERS MAY DUMP THE FOLLOWING ITEMS

IN OUR FILL-DIRT PILE

\$25/YARD

CLEAN FILL DIRT
LEAVES
WOODCHIPS

SMALL ORGANIC MATERIALS
GRASS CLIPPINGS
GRAVEL

ALL DUMPING CUSTOMERS MUST SCALE IN AND OUT...THERE IS A \$20 MINIMUM FOR ALL DUMPS...ALL DUMPS ARE SUBJECT TO INSPECTION...IT IS THE CUSTOMER'S RESPONSIBILITY TO SORT AND UNLOAD WASTE

CUSTOMERS MAY DUMP THE FOLLOWING ITEMS

IN OUR DUMPSTER

\$70/YARD

DEMOLITION MATERIALS
LARGE ROCKS & STONE
LOGS, STUMPS & STICKS
SOD & BRUSH & STRAW

PALLETS

TRASH, PLASTIC & DEBRIS
DIRT MIXED WITH DEBRIS
BRICK & BLOCK REMNANTS
SCRAP METAL
PLASTIC

ALL DUMPING CUSTOMERS MUST SCALE IN AND OUT...THERE IS A \$50 MINIMUM FOR ALL DUMPS...ALL DUMPS ARE SUBJECT TO INSPECTION...IT IS THE CUSTOMER'S RESPONSIBILITY TO SORT AND UNLOAD WASTE

THE FOLLOWNG ITEM WILL NOT BE ACCEPTED!!

CONCRETE CHUNKS
TIRES
CHEMICALS

ASPHALT CHUNKS
PAINT

OILS & SOLVENTS

Prices subject to change without notice

TERMS.

^{**1} YARD MINIMUM CHARGE ON ALL DUMPED MATERIALS

^{**}NO CHECKS...CASH OR CREDIT CARD ONLY

^{**}MAIN'S RESERVES THE RIGHT TO REFUSE ANY LOADS



COUPONS & SPECIALS

All Coupons are for Retail Transactions Only. Coupons may not be combined with other offers, quantity discounts, or clearance pricing.

SOUTHFIELD COUPONS





















ROCHESTER COUPONS





DELIVERY CHARGES



SOUTHFIELD LOCATION

DUMP D	ELIVERY	FORKLIF	T DELIVERY
LOCAL	\$59.99	LOCAL	\$139.99
ZONE 1	\$69.99	ZONE 1	\$149.99
ZONE 2	\$79.99	ZONE 2	\$159.99
ZONE 3	\$99.99	ZONE 3	\$179.99
ZONE 4	\$119.99	ZONE 4	\$199.99
ZONE 5	\$149.99	ZONE 5	\$229.99

\$25.00 CHARGE FOR DELIVERIES UNDER 3YDS (ZONES L-2) OR 5YDS (ZONES 3-5)...SUBJECT TO DISPATCHER APPROVAL

\$25.00 CHARGE FOR HAND-UNLOADS & SPLIT DELIVERIES...SUBJECT TO DISPATCHER APPROVAL

SAME DAY DUMP DELIVERY: ORDER BY 9AM...ZONES L & 1 ONLY...NOT GUARANTEED FROM APRIL 15TH THRU MAY 31ST
PLEASE READ "TRUCK SAMPLES & DELIVERY GUIDELINES" FOR FURTHER POLICIES REGARDING DELIVERIES

PLEASE READ "TRU	CK SAMPLES &	DELIVERY GUIDELINES" FOR	FURTHER POLIC	IES REGARDING DELIVERIES	
ALLEN PARK	Zone 3	FLATROCK	Zone 5	PONTIAC	Zone 3
ANN ARBOR	Plz Call	FRANKLIN	Zone L	REDFORD	Zone L
AUBURN HILLS	Zone 4	FRASER	Zone 4	REDFORD TOWNSHIP	Zone L
BELLEVILLE	Zone 4	GARDEN CITY	Zone 1	RIVER ROUGE	Zone 4
BERKLEY	Zone 1	GIBRALTER	Zone 5	RIVERVIEW	Zone 5
BEVERLY HILLS	Zone L	GREEN OAK TOWNSHIP	Zone 4	ROCHESTER	Zone 3
BINGHAM FARMS	Zone L	GROSSE POINTE	Zone 4	ROCHESTER HILLS	Zone 3
BIRMINGHAM	Zone 1	HAMBURG	Zone 5	ROCKWOOD	Zone 5
BLOOMFIELD TWP & HILLS	Zone 1	HAMTRAMCK	Zone 3	ROMULUS	Zone 3
BRIGHTON	Zone 4	HARPER WOODS	Zone 4	ROSEVILLE	Zone 4
BROWNSTOWN	Zone 4	HARTLAND	Zone 5	ROYAL OAK	Zone 1
CANTON		HAZEL PARK	Zone 2	SALEM TOWNSHIP	Zone 3
E of Canton Cente	er Zone 3	HIGHLAND	Zone 5	SHELBY TWP	Zone 4
W of Canton Center	er Zone 4	HIGHLAND PARK	Zone 2	SOUTH LYON	Zone 4
CENTERLINE	Zone 3	HOWELL	Zone 5	SOUTHFIELD	Zone L
CLARKSTON	Zone 4	HUNTINGTON WOODS	Zone 1	SOUTHGATE	Zone 4
CLAWSON	Zone 2	INKSTER	Zone 2	ST CLAIR SHORES	Zone 4
CLINTONVILLE	Zone 4	KEEGO HARBOR	Zone 2	STERLING HEIGHTS	Zone 4
COMMERCE		LAKE ANGELUS	Zone 4	SYLVAN LAKE	Zone 2
SE Oakley Prk & Sth Commerc	e Zone 2	LAKE ORION	Zone 5	TAYLOR	Zone 3
NW Oakley Prk & Sth Commerc	e Zone 3	LATHRUP VILLAGE	Zone L	TRENTON	Zone 5
DEARBORN	Zone 1	LINCOLN PARK	Zone 3	TROY	Zone 2
DEARBORN HEIGHTS		LIVONIA	Zone 1	UTICA	Zone 4
NW Southfield & Mich Av	e Zone 1	MADISON HEIGHTS	Zone 2	WALLED LAKE	Zone 2
SE Southfield & Mich Av	e Zone 2	MELVINDALE	Zone 3	WARREN	Zone 3
DETROIT		MILFORD	Zone 4	WATERFORD	Zone 3
NW Evergreen & 6 Mil	e Zone L	MT CLEMENS	Zone 4	WAYNE	Zone 2
NW Woodward & Davison / I-9	6 Zone 1	NEW HUDSON	Zone 3	WEST BLOOMFIELD	
SW I-75 & Davison / I-9	6 Zone 2	NORTHVILLE		S of Pontiac Trl/Long L	k Zone 1
E of I-7	5 Zone 3	E of Novi Rd	Zone 1	N of Pontiac Trl/Long L	k Zone 2
DRAYTON PLAINS	Zone 4	W of Novi Rd	Zone 2	WESTLAND	Zone 2
EASTPOINTE	Zone 4	NOVI		WHITE LAKE	Zone 4
ECORSE	Zone 4	E of Novi Rd	Zone 1	WHITMORE LAKE	Zone 5
FARMINGTON (CITY)	Zone L	W of Novi Rd	Zone 2	WIXOM	Zone 3
FARMINGTON HILLS		OAK PARK	Zone 1	WOLVERINE LAKE	Zone 3
SE Orchard Lake & 12 Mil		ORCHARD LAKE	Zone 2	WOODHAVEN	Zone 5
NW Orchard Lake & 12 Mil	e Zone 1	PLEASANT RIDGE	Zone 1	WYANDOTTE	Zone 5
FERNDALE	Zone 1	PLYMOUTH	Zone 2	YPSILANTI	Zone 5

OUR FLEET IS DESIGNED TO FIT AT YOUR JOBSITE!









Medium Truck

Large Truck Extra Large Truck



TRUCK SAMPLES & DELIVERY GUIDELINES

OUR FLEET IS DEISNGED TO FIT AT YOUR JOBSITE!! HERE ARE A FEW SAMPLES...



SMALL TRUCK (MULCH BODY)

Wheel Width: 7 1/2 Feet
Mirror/Tarp Width: 10 Feet
Bumper to Bumper Length: 24 Feet
Truck Height: 8 Feet
Dumping Height: 15 1/2 Feet



MEDIUM TRUCK (GRAVEL BODY)

Wheel Width: 7 1/2 Feet
Mirror/Tarp Width: 10 1/2 Feet
Bumper to Bumper Length: 20 Feet
Truck Height: 10 Feet
Dumping Height: 14 1/2 Feet



LARGE TRUCK (LOW-SIDE BODY)

Wheel Width: 8 Feet
Mirror/Tarp Width: 10 Feet
Bumper to Bumper Length: 25 Feet
Truck Height: 10 Feet
Dumping Height: 18 1/2 Feet



LARGE TRUCK (MULCH BODY)

Wheel Width: 8 Feet
Mirror/Tarp Width: 10 1/2 Feet
Bumper to Bumper Length: 25 1/2 Feet
Truck Height: 11 1/2 Feet
Dumping Height: 21 Feet



EXTRA LARGE TRUCK (GRAVEL TRAIN)

Wheel Width: 8 1/2 Feet
Mirror/Tarp Width: 10 1/2 Feet
Bumper to Bumper Length: 70-80 Feet
Truck Height: 12-13 Feet
Dumping Height: 25-30 Feet

DUE TO OUR EXTREMELY HEAVY TRUCKS AND MATERIALS, THERE ARE INHERENT RISKS AND LIMITATIONS WHEN DELIVERING MATERIALS TO YOUR PROPERTY. PLEASE READ THE FOLLOWING TO PLAN FOR YOUR DELIVERY:

<u>DAMAGE & LIABILITY:</u> MAIN'S IS NOT RESPONSIBLE FOR DAMAGE TO SIDEWALKS, DRIVEWAYS, SEPTICS, SPRINKLERS, GUTTERS, TREES, LAWNS, UNDERGROUND UTILITIES, AWNINGS, ETC.

<u>DELIVERY TIMELINE:</u> MAIN'S TRIES VERY HARD TO DELIVER MATERIALS WITHIN A SCHEDULED 2 HOUR WINDOW, HOWEVER WE DO NOT GUARANTEE DELIVERY TIMES. SAME DAY DELIVERY IS AVAILABLE IN MANY CASES, HOWEVER, WE HIGHLY RECOMMEND THAT YOU PLAN AHEAD AND HAVE YOUR ITEMS DELIVERED THE DAY BEFORE YOU PLAN TO INSTALL THEM.

LEAVING PAVEMENT: MAIN'S TRUCKS ARE NOT PERMITTED TO LEAVE PAVED AREAS. IN THE EVENT THAT A CUSTOMER REQUESTS THAT A PILE BE DUMPED OFF PAVEMENT, IT WILL BE AT THE DRIVER'S DISCRETION. IF THE DRIVER IS NOT ABLE TO MEET THE REQUEST, THE PRODUCT WILL BE DUMPED AS CLOSE TO THE REQUESTED AREA AS POSSIBLE OR RETURNED WITHOUT REFUND.

TRUCK LIMITATIONS, MULTIPLE PRODUCTS AND MULTIPLE DELIVERIES: MAIN'S CHARGES A DELIVERY FEE EVERY TIME THE TRUCK LEAVES OUR YARD. DUMP TRUCKS HAVE LIMITS ON HOW MUCH WEIGHT & VOLUME THEY CAN CARRY AND HOW MANY PRODUCTS THEY CAN CARRY WITHOUT EVERYTHING MIXING TOGETHER. MAIN'S EMPLOYEES HAVE DECADES OF EXPERTISE IN THIS INDUSTRY AND WILL DO EVERYTHING IN THEIR POWER TO KEEP YOUR DELIVERY COSTS TO A MINIMUM. WE UNDERSTAND THAT NOBODY LIKES PAYING DELIVERY CHARGES, HOWEVER, WE RECOMMEND BUDGETING FOR MULTIPLE DELIVERIES IF YOU HAVE SPACE CONSTRAINTS AT THE JOBSITE OR IF YOU ARE ORDERING LARGE VOLUMES AND/OR MULTIPLE PRODUCTS. WE WIL DO OUR BEST TO CONSOLIDATE YOUR ORDER INTO THE FEWEST AMOUNT OF LOADS AS POSSIBLE.



ROCHESTER MULCH & SOIL PRICES

ALL OF OUR PREMIUM MULCHES ARE TRIPLE-SHREDDED FOR A BEAUTIFUL TEXTURE. WE SOURCE OUR MULCHES FROM NORTHERN MICHIGAN LUMBER MILLS, SO THEY HAVE THE HIGHEST BARK CONTENT IN THE INDUSTRY, THE RICHEST COLORS AVAILABLE, AND DO NOT CONTAIN ANY CONSTRUCTION DEBRIS!

Picture Product	Description	Half-Yard	Sold by the Cubic Yard
PREMIUM HARDWOOD BARK (Dark Nat. Brown)	DETROIT'S BEST SELLING MULCH! This dark brown mulch is 95% hardwood bark (not pulp)and is triple shredded & composted. It is the darkest, non-dyed mulch on the market. It's rich texture will be great for your flowerbeds!	\$23.49	\$36.99
PURE CEDAR MULCH (Golden Blonde)	This golden-blonde 100% cedar has a pleasant aroma and is used for decorative landscape applications. Cedar bark contains oils that help repel insects.	\$25.99	\$41.99
BROWN DECORATIVE MULCH (Dark Walnut)	TOP SELLER!! This WALNUT BROWN mulch is sourced from Northern Michigan Lumber Mills, so it doesn't contain any waste or construction debris. It is color-enhanced with a vibrant, long-lasting, eco-friendly dye.	\$24.99	\$39.99
BLACK DECORATIVE MULCH (Dark Black)	This DARK BLACK mulch is sourced from Northern Michigan Lumber Mills, so it doesn't contain any waste or construction debris. It is color-enhanced with a vibrant, long-lasting, ecofriendly dye.	\$24.99	\$39.99
RED DECORATIVE MULCH (Bright Red)	This BRIGHT RED mulch is sourced from Northern Michigan Lumber Mills, so it doesn't contain any waste or construction debris. It is color-enhanced with a vibrant, long-lasting, ecofriendly dye.	\$24.99	\$39.99
GARDEN MIX SOIL (Black)	BEST SELLER!! This black, rich soil contains Peat, Compost & Topsoil and is best for flower beds, decorative planting beds, and vegetable gardens. Don't be fooled by imitatorsour Garden Mix is the Richest soil in Detroit!	\$34.49	\$58.99

DELIVERY CHARGES

		DELIVERY	<u>/ /\ </u>	<u> </u>	<u> </u>		
Pri	ces		D	elivery 2	Zones		
LOCAL	\$49.99	AUBURN HILLS			ROCHESTER HILLS	_	
LOUAL	Ψ-3.33	South of Walton	Zone	1	Within 3 Miles	Zone	L
ZONE 1	\$54.99	North of Walton	Zone	2	Everywhere Else	Zone	1
ZUNE	\$34.33	BLOOMFIELD HILLS	Zone	3	SHELBY TOWNSHIP		
ZONE 2	\$59.99	CLINTON TOWNSHIP	Zone	4	West of Van Dyke Rd	Zone	1
ZONE Z	Ф ЈЭ.ЭЭ	LAKE ORION	Zone	4	East of Van Dyke Rd	Zone	2
ZONE 3	\$69.99	MACOMB TOWNSHIP	Zone	4	STERLING HEIGHTS		
ZUNE 3	ФОЭ.ЭЭ	OAKLAND TOWNSHIP			North of 18	Zone	2
ZONE 4	\$74.99	South of Silver Bell	Zone	1	South of 18	Zone	3
ZUNE 4	φ <i>1</i> 4.33	North of Silver Bell	Zone	2	TROY		
(3 Yd Min for Zones L-3)		ROCHESTER (CITY LIMITS)	Zone	L	North of Long Lake	Zone	1
(5 Yd Min for Zones 4)					South of Long Lake	Zone	2
					UTICA	Zone	2
COUPON	FOR 🛝	Main's delivers throughout all o	of South	-East I	⁄lichigan.		
ROCHESTER		Please ask for delivery pricing					
\$5 OFF Orde	r of 10-14 yds	<u>, </u>					
	ler of 15+ yds						

LOCATED AT BORDINE NURSERY
NE CORNER OF ROCHESTER & HAMLIN
1835 N. ROCHESTER RD, ROCHESTER HILLS, MI 4
TOLL FREE: 1-888-89-MAINS TEL: 248-895-6701

\$5 OFF DELIVERY (tue/wed/thur)

248-895-6701

www.mainslandscapesupply.com