

RETAIL PRICE LIST

SPRING 2025

ALL PRICES ARE SUBJECT TO CHANGE WITHOUT NOTICE THROUGHOUT THE SEASON

2 LOCATIONS TO SERVE YOU!

SOUTHFIELD

OPEN YEAR-ROUND

21355 Telegraph Road

Southfield, MI 48033

Phone: 248-356-8660

Email: office@mainslandscapesupply.com

WEST SIDE OF TELEGRAPH, N OF 8 MILE (NEXT TO LEAR CORPORATION)

ROCHESTER HILLS

2025 SEASON: OPEN APRIL 4th THRU JULY 18th

1835 Rochester Road

Rochester Hills, MI 48307

Phone: 248-895-6701

Email: office@mainslandscapesupply.com

NORTH-EAST CORNER OF ROCHESTER & HAMLIN (IN BORDINE NURSERY'S PARKING LOT)

VISIT OUR WEBSITE!!

www.mainslandscapesupply.com

MAIN'S LANDSCAPE SUPPLY

TABLE OF CONTENTS

	PAGE	TITLE					
	1	COVER PAGE					
	2	TABLE OF CONTENTS					
DEL	3	CONDITIONS OF SALE					
TERMS &	4	TRUCK SAMPLES & DELIVERY GUIDE					
IER	5	DELIVERY CHARGES (SOUTHFIELD)					
	6	ROCHESTER MULCH EXPRESS PRICES					
	7	COUPONS					
	8	MULCH					
S	9	SOIL					
UCT	10	SAND					
SOD	11	GRAVEL					
EP	12	DECORATIVE STONE (1)					
BULK LANDSCAPE PRODUCTS	13 DECORATIVE STONE (2)						
NDS	14	DECORATIVE STONE (3)					
K	15	ATHLETIC TURF					
BUL	16	BOULDERS & COBBLESTONES					
	17	FLAGSTONES & WALLSTONES					
	18	LEDGEROCK & OUTCROPPINGS					
	19	LANDSCAPE EDGING					
SC	20	GRASS SEED & SOD					
Ž,	21	STRAW & FERTILIZERS					
LAWN, GARDEN, MISC	22	FABRICS, FENCING & STAKES					
GA	23	NUCAST CONCRETE STEPS					
WN	24	FIREWOOD					
2	25	MOON VALLEY RUSTIC FURNITURE					
	26	MATERIAL DISPOSAL					

		PAGE	TITLE
		27	PAVER ACCESSORIES
		28	UNILOCK BEACON HILL SMOOTH 60mm
	S	29	UNILOCK BRISTOL VALLEY 60mm
8	22	30	UNILOCK BRUSSELS PAVERS
	AVE	31	UNILOCK COPTHORNE PAVERS
	× .	32	UNILOCK HOLLAND PREMIER PAVERS
	UNILOCK PAVERS	33	UNILOCK TREO SMOOTH 60mm
	5	34	UNILOCK PAVERS - FACTORY DIRECT (1)
		35	UNILOCK PAVERS - FACTORY DIRECT (2)
		36	UNILOCK PAVERS - FACTORY DIRECT (3)
	S	37	UNILOCK BRUSSELS DIMENSIONAL WALL
	VAL	38	UNILOCK PISA SMOOTH XL WALL
	3	39	UNILOCK PISA WALL
	UNITOCK WALLS	40	UNILOCK WALLS - FACTORY DIRECT (1)
	5	41	UNILOCK WALLS - FACTORY DIRECT (2)
	=RS	42	OAKS CLASSIC PAVERS
	A	43	OAKS COLONNADE PAVERS
	OAKS PAVERS	44	OAKS NUEVA SLAB 60mm
	o O	45	OAKS RIALTO SLAB 60mm
9	S	46	OAKS LAREDO TUMBLED WALL
	MA	47	OAKS LAREDO SMOOTH WALL
	S	48	OAKS ORTANA WALL
	Z	49	OAKS NUEVA 150 WALL
ı	OAKS RETAINING WALLS	50	OAKS NUEVA 75 WALL - FACTORY DIRECT
	AKS	51	OAKS NUEVA STEPS & PILLARS
	0	52	OAKS PAVERS & WALLS-FACTORY DIRECT
9	22	31	MSI EVERGRASS ARTIFICIAL TURF
	AVE	28	MSI ARTERRA PORCELAIN PAVERS
	MSI PAVERS	29	MSI NATURAL STONE PAVERS
ľ	Ž	30	MSI PIEDRA PEBBLES & QUANTUM GLASS



CONDITIONS OF SALE

RETURN POLICY

- A SALES RECEIPT MUST ACCOMPANY ALL RETURNED ITEMS
- ALL RETURNS MUST BE MADE WITHIN 30 DAYS OF PURCHASE
- THERE IS A 25% RESTOCKING FEE ON ALL RETURNED ITEMS....MANAGER APPROVAL
- ALL RETURNS MUST BE APPROVED BY A MANAGER
- ABSOLUTELY NO RETURNS ON SPECIAL ORDER ITEMS, CLEARANCE ITEMS, BULK MATERIALS, SEED, SOD, & ICE MELT
- 3 DAY GRACE PERIOD ON BRICK RETURNS
- ALL PALLET MATERIAL RETURNS MUST BE RETURNED IN ITS ORIGINAL PACKAGING...IF YOU OPEN IT, YOU OWN IT
- ALL BRICK RETURNS MUST BE IN FULL STRAPS ONLY...YOU BREAK THE STRAP, YOU OWN IT
- SOME REFUNDS MAY BE ISSUED WITH STORE CREDIT
- ABSOLUTELY NO REFUNDS ON FACTORY DIRECT OR SPECIAL ORDER ITEMS

PAYMENT TRANSACTIONS

- WE ACCEPT CASH, CREDIT & DEBIT. DUE TO FRAUD, WE NO LONGER ACCEPT CHECKS.
- ALL PRICES ARE SUBJECT TO CHANGE WITHOUT NOTICE, AND FUEL SURCHARGES MAY BE APPLIED UNDER CERTAIN
- CIRCUMSTANCES.
- WE NO LONGER ACCEPT CODS. ALL DELIVERY ORDERS MUST BE PREPAID.
 THERE IS A \$35 PALLET DEPOSIT THAT IS REFUNDABLE WHEN PALLETS ARE RETURNED WITH A RECEIPT WITHIN 60 DAYS.
- OF PURCHASE. IT IS THE CUSTOMER'S RESPONSIBILITY TO RETURN THE PALLETS. MAIN'S CAN PICKUP PALLETS FROM JOBSITES FOR A DELIVERY FEE.

SPECIAL ORDERS & NON-STOCKED ITEMS & SOD

- ALL SPECIAL ORDER AND NON-STOCKED ITEMS MUST BE PRE-PAID IN-FULL.
- ALL SOD ORDERS MUST BE PRE-PAID IN-FULL.
- SPECIAL ORDER ITEM, NON-STOCKED ITEMS & SOD ARE NON REFUNDABLE AND NON-RETURNABLE.

PICKUP & DELIVERY

- THERE WILL BE A \$5 CHARGE FOR ALL 1/2 YARD BULK LOADS PICKED UP AT OUR YARDS WHEN DELIVERING, MAIN'S IS NOT RESPONSIBLE FOR DAMAGE TO SIDEWALKS, DRIVEWAYS, SEPTICS FIELDS,
- SPRINKLERS, GUTTERS, OVERHANGS, TREES, ETC. IF THE TRUCK DOES NOT FIT OR MAY CAUSE DAMAGE, THE PRODUCT WILL BE DUMPED IN THE CLOSEST SPOT POSSIBLE.
- WHEN LOADING, MAIN'S IS NOT RESPONSIBLE FOR DAMAGE DONE TO THE INSIDE OF TRUCK/TRAILER BEDS, TAILGATES,
- OR VEHICLE AXLES. IT IS THE VEHICLE OWNER'S RESPONSIBILITY TO PROTECT THEIR BEDS, REMOVE THEIR TAILGATES, AND KNOW THEIR WEIGHT CAPACITIES.
- ALL LOADS LEAVING MAIN'S YARDS MUST BE TARPED...IT'S THE LAW
- MAIN'S IS NOT RESPONSIBLE FOR OVERAGES OR SHORTAGES OF MATERIAL. THE CUSTOMER IS RESPONSIBLE FOR
- TAKING CORRECT MEASUREMENTS AND CERTAIN PRODUCT COVERAGES MAY BE IMPACTED BY COMPACTION.
- MAIN'S TRIES VERY HARD TO DELIVER MATERIALS WITHIN A SCHEDULED 2 HOUR WINDOW, HOWEVER WE DO NOT
- GUARANTEE DELIVERY TIMES...PLEASE PLAN AHEAD & HAVE YOUR ITEMS DELIVERED THE DAY BEFORE YOU NEED THEM
- MAIN'S TRUCKS DO NOT LEAVE PAVED AREAS. ANY REQUESTS TO HAVE A TRUCK LEAVE A PAVED AREA WILL BE DRIVER
- DISCRETION AND AT THE RISK OF THE PROPERTY OWNER. DAMAGE & TOWING FEES WILL BE THE RESPONSIBLITY OF THE PROPERTY OWNER.
- MANY OF OUR MATERIALS ARE NATURAL PRODUCTS THAT CAN VARY FROM LOAD TO LOAD. MAIN'S IS NOT RESPONSIBLE
- FOR PRODUCT VARIATIONS. WE RECOMMEND THAT CUSTOMERS BUY THEIR PRODUCTS FROM THE SAME "BATCH" OR VISUALLY INSPECT/TAG ALL LOADS BEFORE DELIVERY.

CONTRACTOR PRE-PAY DISCOUNT TRANSACTIONS

- "OPEN CHECKS" & "ORDERS ON ACCOUNT" DO NOT CONSTITUTE PREPAYMENT...THERE IS A 3% CHARGE FOR CARDS PRE-PAYING FOR MATERIAL DOES NOT NECESSARILY GUARANTEE AVAILABILITY. TO GUARANTEE AVAILABILITY.
- CUSTOMER MUST TAKE POSESSION OF THEIR OWN INVENTORY.
- NO STORE CREDITS OR REFUNDS ARE ALLOWED FOR UN-USED PRE-PAY MATERIAL...FOR INSTANCE, IF YOU PRE-PAY
- FOR SALT OR MULCH AND DO NOT USE ALL OF IT BY THE END OF THE SEASON, YOU WILL NOT RECEIVE A REFUND OR STORE CREDIT...HOWEVER, YOUR UN-USED MATERIAL BALANCE WILL REMAIN AVAILABLE FOR THE FOLLOWING SEASON.



TRUCK SAMPLES & DELIVERY GUIDELINES

OUR FLEET IS DESIGNED TO FIT AT YOUR JOBSITE!! HERE ARE A FEW SAMPLES...



SMALL TRUCK (MULCH BODY)

Wheel Width: 7 1/2 Feet
Mirror/Tarp Width: 10 Feet
Bumper to Bumper Length: 24 Feet
Truck Height: 8 Feet
Dumping Height: 15 1/2 Feet



MEDIUM TRUCK (GRAVEL BODY)

Wheel Width: 7 1/2 Feet
Mirror/Tarp Width: 10 1/2 Feet
Bumper to Bumper Length: 20 Feet
Truck Height: 10 Feet
Dumping Height: 14 1/2 Feet



LARGE TRUCK (LOW-SIDE BODY)

Wheel Width: 8 Feet
Mirror/Tarp Width: 10 Feet
Bumper to Bumper Length: 25 Feet
Truck Height: 10 Feet
Dumping Height: 18 1/2 Feet



LARGE TRUCK (MULCH BODY)

Wheel Width: 8 Feet
Mirror/Tarp Width: 10 1/2 Feet
Bumper to Bumper Length: 25 1/2 Feet
Truck Height: 11 1/2 Feet
Dumping Height: 21 Feet



EXTRA LARGE TRUCK (GRAVEL TRAIN)

Wheel Width: 8 1/2 Feet
Mirror/Tarp Width: 10 1/2 Feet
Bumper to Bumper Length: 70-80 Feet
Truck Height: 12-13 Feet
Dumping Height: 25-30 Feet

DUE TO OUR EXTREMELY HEAVY TRUCKS AND MATERIALS, THERE ARE INHERENT RISKS AND LIMITATIONS WHEN DELIVERING MATERIALS TO YOUR PROPERTY. PLEASE READ THE FOLLOWING TO PLAN FOR YOUR DELIVERY:

<u>DAMAGE & LIABILITY:</u> MAIN'S IS NOT RESPONSIBLE FOR DAMAGE TO SIDEWALKS, DRIVEWAYS, SEPTICS, SPRINKLERS, GUTTERS, TREES, LAWNS, UNDERGROUND UTILITIES, AWNINGS, ETC.

<u>DELIVERY TIMELINE:</u> MAIN'S TRIES VERY HARD TO DELIVER MATERIALS WITHIN A SCHEDULED 2 HOUR WINDOW, HOWEVER WE DO NOT GUARANTEE DELIVERY TIMES. SAME DAY DELIVERY IS AVAILABLE IN MANY CASES, HOWEVER, WE HIGHLY RECOMMEND THAT YOU PLAN AHEAD AND HAVE YOUR ITEMS DELIVERED THE DAY BEFORE YOU PLAN TO INSTALL THEM.

<u>LEAVING PAVEMENT:</u> MAIN'S TRUCKS ARE NOT PERMITTED TO LEAVE PAVED AREAS. IN THE EVENT THAT A CUSTOMER REQUESTS THAT A PILE BE DUMPED OFF PAVEMENT, IT WILL BE AT THE DRIVER'S DISCRETION. IF THE DRIVER IS NOT ABLE TO MEET THE REQUEST, THE PRODUCT WILL BE DUMPED AS CLOSE TO THE REQUESTED AREA AS POSSIBLE OR RETURNED WITHOUT REFUND.

TRUCK LIMITATIONS, MULTIPLE PRODUCTS AND MULTIPLE DELIVERIES: MAIN'S CHARGES A DELIVERY FEE EVERY TIME THE TRUCK LEAVES OUR YARD. DUMP TRUCKS HAVE LIMITS ON HOW MUCH WEIGHT & VOLUME THEY CAN CARRY AND HOW MANY PRODUCTS THEY CAN CARRY WITHOUT EVERYTHING MIXING TOGETHER. MAIN'S EMPLOYEES HAVE DECADES OF EXPERTISE IN THIS INDUSTRY AND WILL DO EVERYTHING IN THEIR POWER TO KEEP YOUR DELIVERY COSTS TO A MINIMUM. WE UNDERSTAND THAT NOBODY LIKES PAYING DELIVERY CHARGES, HOWEVER, WE RECOMMEND BUDGETING FOR MULTIPLE DELIVERIES IF YOU HAVE SPACE CONSTRAINTS AT THE JOBSITE OR IF YOU ARE ORDERING LARGE VOLUMES AND/OR MULTIPLE PRODUCTS. WE WIL DO OUR BEST TO CONSOLIDATE YOUR ORDER INTO THE FEWEST AMOUNT OF LOADS AS POSSIBLE.



DELIVERY CHARGES



SOUTHFIELD LOCATION

STANDARD DUMP	FORKLIFT	DECO STONE DUMP		
LOCAL \$59.99	LOCAL \$139.99	LOCAL \$139.99		
ZONE 1 \$69.99	ZONE 1 \$149.99	ZONE 1 \$139.99		
ZONE 2 \$79.99	ZONE 2 \$159.99	ZONE 2 \$139.99		
ZONE 3 \$99.99	ZONE 3 \$179.99	ZONE 3 \$139.99		
ZONE 4 \$119.99	ZONE 4 \$199.99	ZONE 4 \$159.99		
ZONE 5 \$149.99	ZONE 5 \$229.99	ZONE 5 \$159.99		
3 YD MIN FOR L-35 YD MIN FOR 4-5	2 SKID MIN FOR L-34 SKID MIN FOR 4-5	2 TON MIN FOR L-35 TON MIN FOR 4-5		

DELIVERY SURCHARGES:

MINIMUM CHARGE...\$50 HAND UNLOAD CHARGE...\$30 SPLIT CHARGE...\$30

SAME DAY DUMP DELIVERY AVAILABLE FOR MANY BULK PRODUCTS DELIVERED TO ZONES L & 1...ORDER BY 9AM...DISPATCHER DISCRETION. PLEASE READ "TRUCK SAMPLES & DELIVERY GUIDELINES" FOR FURTHER POLICIES REGARDING DELIVERIES

SPLIT CHAI	₹GE⊅3U	S, IIII EES & BEEFFERT GOIDEEL	THE TOTAL ORTHOGRAPH	TRY GEIGIEG REGARDING BEENE	-11120
ALLEN PARK	Zone 3	FLATROCK	Zone 5	PONTIAC	Zone 3
ANN ARBOR	Plz Call	FRANKLIN	Zone L	REDFORD	Zone L
AUBURN HILLS	Zone 4	FRASER	Zone 4	REDFORD TOWNSHIP	Zone L
BELLEVILLE	Zone 4	GARDEN CITY	Zone 1	RIVER ROUGE	Zone 4
BERKLEY	Zone 1	GIBRALTER	Zone 5	RIVERVIEW	Zone 5
BEVERLY HILLS	Zone L	GREEN OAK TOWNSHIP	Zone 4	ROCHESTER	Zone 3
BINGHAM FARMS	Zone L	GROSSE POINTE	Zone 4	ROCHESTER HILLS	Zone 3
BIRMINGHAM	Zone 1	HAMBURG	Zone 5	ROCKWOOD	Zone 5
BLOOMFIELD TWP & HILLS	Zone 1	HAMTRAMCK	Zone 3	ROMULUS	Zone 3
BRIGHTON	Zone 4	HARPER WOODS	Zone 4	ROSEVILLE	Zone 4
BROWNSTOWN	Zone 4	HARTLAND	Zone 5	ROYAL OAK	Zone 1
CANTON		HAZEL PARK	Zone 2	SALEM TOWNSHIP	Zone 3
E of Canton Cente		HIGHLAND	Zone 5	SHELBY TWP	Zone 4
W of Canton Cente	r Zone 4	HIGHLAND PARK	Zone 2	SOUTH LYON	Zone 4
CENTERLINE	Zone 3	HOWELL	Zone 5	SOUTHFIELD	Zone L
CLARKSTON	Zone 4	HUNTINGTON WOODS	Zone 1	SOUTHGATE	Zone 4
CLAWSON	Zone 2	INKSTER	Zone 2	ST CLAIR SHORES	Zone 4
CLINTONVILLE	Zone 4	KEEGO HARBOR	Zone 2	STERLING HEIGHTS	Zone 4
COMMERCE		LAKE ANGELUS	Zone 4	SYLVAN LAKE	Zone 2
SE Oakley Prk & Sth Commerce		LAKE ORION	Zone 5	TAYLOR	Zone 3
NW Oakley Prk & Sth Commerce		LATHRUP VILLAGE	Zone L	TRENTON	Zone 5
DEARBORN	Zone 1	LINCOLN PARK	Zone 3	TROY	Zone 2
DEARBORN HEIGHTS		LIVONIA	Zone 1	UTICA	Zone 4
NW Southfield & Mich Ave		MADISON HEIGHTS	Zone 2	WALLED LAKE	Zone 2
SE Southfield & Mich Ave	e Zone 2	MELVINDALE	Zone 3	WARREN	Zone 3
DETROIT		MILFORD	Zone 4	WATERFORD	Zone 3
NW Evergreen & 6 Mile		MT CLEMENS	Zone 4	WAYNE	Zone 2
NW Woodward & Davison / I-96		NEW HUDSON	Zone 3	WEST BLOOMFIELD	
SW I-75 & Davison / I-96		NORTHVILLE		S of Pontiac Trl/Long Lk	
	5 Zone 3	E of Novi Rd	Zone 1	N of Pontiac Trl/Long Lk	
DRAYTON PLAINS	Zone 4	W of Novi Rd	Zone 2	WESTLAND	Zone 2
EASTPOINTE	Zone 4	NOVI		WHITE LAKE	Zone 4
ECORSE	Zone 4	E of Novi Rd	Zone 1	WHITMORE LAKE	Zone 5
FARMINGTON (CITY)	Zone L	W of Novi Rd	Zone 2	WIXOM	Zone 3
FARMINGTON HILLS		OAK PARK	Zone 1	WOLVERINE LAKE	Zone 3
SE Orchard Lake & 12 Mile		ORCHARD LAKE	Zone 2	WOODHAVEN	Zone 5
NW Orchard Lake & 12 Mile		PLEASANT RIDGE	Zone 1	WYANDOTTE	Zone 5
FERNDALE	Zone 1	PLYMOUTH	Zone 2	YPSILANTI	Zone 5

OUR FLEET IS DESIGNED TO FIT AT YOUR JOBSITE!









Small Truck

Medium Truck

Large Truck

Extra Large Truck



ROCHESTER MULCH & SOIL PRICES

ALL OF OUR PREMIUM MULCHES ARE TRIPLE-SHREDDED FOR A BEAUTIFUL TEXTURE. WE SOURCE OUR MULCHES FROM NORTHERN MICHIGAN LUMBER MILLS, SO THEY HAVE THE HIGHEST BARK CONTENT IN THE INDUSTRY, THE RICHEST COLORS AVAILABLE, AND DO NOT CONTAIN ANY CONSTRUCTION DEBRIS!

Picture	Product	Description	Half-Yard	Sold by the Cubic Yard
	PREMIUM HARDWOOD BARK (Dark Nat. Brown)	DETROIT'S BEST SELLING MULCH! This dark brown mulch is 95% hardwood bark (not pulp)and is triple shredded & composted. It is the darkest, non-dyed mulch on the market. It's rich texture will be great for your flowerbeds!	\$23.49	\$36.99
	PURE CEDAR MULCH (Golden Blonde)	This golden-blonde 100% cedar has a pleasant aroma and is used for decorative landscape applications. Cedar bark contains oils that help repel insects.	\$25.99	\$41.99
	BROWN DECORATIVE MULCH (Dark Walnut)	TOP SELLER!! This WALNUT BROWN mulch is sourced from Northern Michigan Lumber Mills, so it doesn't contain any waste or construction debris. It is color-enhanced with a vibrant, long-lasting, eco-friendly dye.	\$24.99	\$39.99
	BLACK DECORATIVE MULCH (Dark Black)	This DARK BLACK mulch is sourced from Northern Michigan Lumber Mills, so it doesn't contain any waste or construction debris. It is color-enhanced with a vibrant, long-lasting, ecofriendly dye.	\$24.99	\$39.99
	RED DECORATIVE MULCH (Bright Red)	This BRIGHT RED mulch is sourced from Northern Michigan Lumber Mills, so it doesn't contain any waste or construction debris. It is color-enhanced with a vibrant, long-lasting, ecofriendly dye.	\$24.99	\$39.99
	GARDEN MIX SOIL (Black)	BEST SELLER!! This black, rich soil contains Peat, Compost & Topsoil and is best for flower beds, decorative planting beds, and vegetable gardens. Don't be fooled by imitatorsour Garden Mix is the Richest soil in Detroit!	\$35.99	\$61.99

DELIVERY CHARGES

Pri	ces	Delivery Zones								
LOCAL	\$49.99	AUBURN HILLS			ROCHESTER HILLS					
LUCAL	\$43.33	South of Walton	Zone	1	Within 3 Miles	Zone	L			
ZONE 1	\$54.99	North of Walton	Zone	2	Everywhere Else	Zone	1			
ZUNE I	\$54.99	BLOOMFIELD HILLS	Zone	3	SHELBY TOWNSHIP					
ZONE 2	\$59.99	CLINTON TOWNSHIP	Zone	4	West of Van Dyke Rd	Zone	1			
ZUNE Z	403.33	LAKE ORION	Zone	4	East of Van Dyke Rd	Zone	2			
ZONE 2	\$69.99	MACOMB TOWNSHIP	Zone	4	STERLING HEIGHTS					
ZONE 3	ФОЭ.ЭЭ	OAKLAND TOWNSHIP			North of 18	Zone	2			
ZONE 4	\$74.99	South of Silver Bell	Zone	1	South of 18	Zone	3			
ZUNE 4	φ14.33	North of Silver Bell	Zone	2	TROY					
(3 Yd Min for	r Zones L-3)	ROCHESTER (CITY LIMITS)	Zone	L	North of Long Lake	Zone	1			
(5 Yd Min fo	or Zones 4)				South of Long Lake	Zone	2			
					UTICA	Zone	2			
COUPON		Main's delivers throughout all o	f South	-East N	lichigan.					
ROCHESTER	YARD 🐔 🗎	Please ask for delivery pricing	for othe	r areas	!!					
\$5 OFF Orde \$10 OFF Ord	r of 10-14 yds er of 15+ yds									

LOCATED AT BORDINE NURSERY
NE CORNER OF ROCHESTER & HAMLIN
1835 N. ROCHESTER RD, ROCHESTER HILLS, MI 4
TOLL FREE: 1-888-89-MAINS TEL: 248-895-6701

\$5 OFF DELIVERY (tue/wed/thur)

Prices subject to change without notice 4/1/2

248-895-6701

www.mainslandscapesupply.com



COUPONS & SPECIALS

All Coupons are for Retail Transactions Only. Coupons may not be combined with other offers, quantity discounts, or clearance pricing.

SOUTHFIELD COUPONS





















ROCHESTER COUPONS





PREMIUM MULCHES



ALL OF OUR PREMIUM MULCHES ARE TRIPLE-SHREDDED FOR A BEAUTIFUL TEXTURE. WE SOURCE OUR MULCHES
FROM NORTHERN MICHIGAN LUMBER MILLS, SO THEY HAVE THE HIGHEST BARK CONTENT IN THE INDUSTRY,
THE DICHEST COLORS AVAILABLE, AND DO NOT CONTAIN ANY CONSTRUCTION DEPRISE

THE RICHES	ST COL	ORS AVAILABLE, AND DO NOT	CONTAIL					
Picture Produ	ct	Description		Half-Yard	So	old by the Cubi	c Yard	Direct
PREMI HARDW BAR	OOD	DETROIT'S BEST SELLING MULC medium- brown mulch is 95% hardwo (not pulp)and is triple shredded & com is one of the darkest, non-dyed mulc market. It's rich texture will be great flowerbeds!	ood bark posted. It h on the		2 Cubic F	\$36.9		135-160yd Train \$22.99 65-80yd Semi \$24.99
PUR CEDA MULC	R	This golden-blonde 100% cedar has a aroma and is used for decorative lar applications. Cedar bark contains na that help repel insects.	\$25.99		\$41.9	9	135-160yd Train \$26.99 65-80yd Semi \$28.99	
					2 Cubic F	t Bags\$4.49 Ead	ch\$4.2	9 for 10+
NORTH PINE MULO	E	This beautifully blended Pine Mulch will ent gardens and do wonders for your acid-loving Rhodies & Azaleas. It is a finely shredded f a peachy-brown color. It will decompose q the soil which will help add nutrients, preve	plants like lake & has uickly into ent weeds,	\$28.49		\$46.9	9	135-160yd Train \$31.99 65-80yd Semi \$33.99
		and retain moisture for your landscape	beds.		2 Cubic F	t Bags\$4.99 Ead	ch\$4.7	9 for 10+
BAR FINE MULC	S	NEW PRODUCT!! This dark-brown natura 100% hardwood bark sourced from Norther milles. It is very finely shredded and will br quicklyadding nutrients and textrue to the	n Michigan eak-down	\$19.99		\$29.9	9	135-160yd Train \$18.99 65-80yd Semi \$20.99
				You-Bag30 Gallon Bag (4 Cubic Ft)\$8.00 Each				
DECC COLOR MULC	RED	Our Deco Mulches are 100% hardwood bark that is sourced directly from Not Michigan Lumber Mills, so it will not construction debris. It is color an eco-friendly dye to give it a vibrar	orthern ontain any ored with	\$24.99		\$39.9	9	135-160yd Train \$25.99 65-80yd Semi \$27.99
Walnut Brown, Bright Red, Bla	ack	lasting color.	2 Cubic Ft Bags\$4.49 Each\$4.29 for 10+				9 for 10+	
CERTIF PLAYGRO MULC	DUND	This tan-color mulch has been shree provide a "spongy" base for under pla structures & wheelchair paths. This certified by the State of Michigan and	ayground mulch is	\$23.99	O Cutic	\$37.9		135-160yd Train \$23.99 65-80yd Semi \$25.99
						t Bags\$3.99 Ead		
PINE NE STRA (SLAS) 2.5 CuFt Compressed Bale	W H)	This long-lasting mulch brings an elegant touch of the South (think Augusta National Golf Club). Pine Straw does wonders for acid-loving plants like Rhodies & Azaleas! This recycled-tire mulch is 99.9% wire free and has a 10 year color-loss guarantee. It comes in 3/4" Nuggets and complies with ASTM & ADA standards for safety & wheelchair		AGE PER (approx) option (approx) optio	\$2 Per 2.	Compes 21.99 .5 CuFt Bale	sed Ba	19.99 Pallet (48 Bales)
GROUNDS RUBBER N MULC Black, Earthtone, Redwood, E	UGGE1 :H :lue			1 in 1.5 Cuf 24.99		\$22.99 Per Pallet (50 Ba	,	\$1,099.99 Per 75 CuFt Sack
21355 TELEGRAPH ROA SOUTHFIELD, MI 4803 P: 248-356-8660 www.mainslandscapesuppl	3	1-88	86	8-8	9.	-MA		NS

Prices subject to change without notice

All measurements are approximate

Direct Ship pricing may vary depending on delivery location and accessibility for large trucks...Please call for a specific quote





IMPORTANT: **TEXTURE, CLUMPING, MOISTURE CONTENT & SOIL AVAILABILITY MAY BE IMPACTED BY WEATHER CONDITIONS. ALL SOILS ARE PROCESSED THROUGH 1/2" SCREENS TO MINIMIZE DEBRIS & PROVIDE SUPERIOR TEXTURE. THE SCREENING PROCESS, HOWEVER, DOES NOT ELIMINATE WEED SEEDS. WE HAVE NO CONTROL OVER WEEDS THAT **MAY GROW FROM THE SOILS.****

Picture	Product	Description	Half-Yard	Sold by the Cubic Yard	Direct
	COMMERCIAL TOPSOIL (Brown)	This brown construction-grade soil is best for building up foundations, filling in holes, grading slopes, building berms & general construction projects. It is sand-clay based.	\$22.99	\$35.99 GREAT FOR CONSTRUCTION PROJECTS & FILL!!	Non-Residential 45yd Train \$26.99 25yd Semi \$30.59
	LAWN MIX SOIL (Medium Brown)	This medium-brown soil is a popular "Golf Course Blend" of Topsoil, Compost & Sand. It's perfect for grading & seeding lawnsfirm enough to hold up to erosion and rich enough to add nutrients to new grass seed.	\$27.99	\$45.99 DON'T FORGET YOUR GRASS SEED, STRAW & FERTILIZER!	Non-Residential 50yd Train \$34.99 28yd Semi \$39.09
	COMPOST SOIL (Dark Brown)	This dark-brown soil is a nutrient-rich amendment for planting beds. It contains recycled organic materials that have been composted for 1-2 years. ATTN: Compost WILLcontain small pieces of plastic, glass, paper & organics.	\$25.99	\$41.99 ORGANIC GARDNERS LOVE OUR COMPOST!!	Non-Residential 60yd Train \$31.99 32yd Semi \$35.69
	GARDEN MIX SOIL (Black)	BEST SELLER!! This black, rich soil contains Peat, Compost & Topsoil and is best for flower beds, decorative planting beds, and vegetable gardens. Don't be fooled by imitatorsour Garden Mix is the Richest soil in Detroit!	\$35.99	\$61.99 THIS IS DETROIT'S RICHEST GARDEN SOIL!!	Non-Residential 60yd Train \$49.99 32yd Semi \$52.69
Unsc	UNSCREENED FILL DIRT (DEEP FILL) creened	This is an unscreened blend of scraps from our yard. This product contains sticks, stones, mulch, etc., and should only be used for filling deep holes. CUSTOMER MUST INSPECT before purchase.	NA	\$9.99 DEEP-FILL FOR POOLS & BASEMENTS5YD MINIMUM	Non-Residential 50yd Train \$8.99 28yd Semi \$8.99

CALL FOR DISCOUNTS ON GRAVEL TRAINS LOADS THROUGHOUT METRO-DETROIT!

"MAIN'S" BAGGED SOILS			"ALL-AMERICAN" BAGGED SOILS			"CANADIEN PREMIER" SPHAGNUM PEAT MOSS		
	.5 CuFt (54 Baç	gs = 1Yd)		40 pounds7	70/Pallet	3.	8 cubic ft30/Pallet	
	Commercial Topsoi	\$2.99/Bag	AMBRICAN EL PERSE	CLI	EARANCE!!	PRO-MOSS		
MAINS	Lawn Mix	\$3.49/Bag	- 3	All-Purpose Soil	\$2.49/Bag	PEAT MOSS TOURBE	\$37.99/Bale	
	Compost Soil	\$3.49/Bag	AND CALLED	Peat Mix Soil	\$3.49/Bag		"Compressed"	
	Garden Mix	\$4.49/Bag	40 LBS. RET WIT (18.14 Xg)	Cow Manure Soil	\$4.49/Bag	222 <u>0</u> =		
\$0.20/Ba	ng Off Full Pallets (56	Bags)	\$0.20/Bag Off Full Pallets (70 Bags)			\$3/Bale Off Full Pallets (30 Bales)		
SOUTHFI P: 24	EGRAPH ROAD IELD, MI 48033 8-356-8660 ndscapesupply.com	ا	1-8	88-8	39-	MA	INS	
Prices subject to c	change without notice					All m	easurements are approximate	



SAND



Picture	Product		Description	Half-Yard	Per Cubic Yard	Direct/Ton
The second secon		Description	Dry Screened			Non-Residential
English Hilling	MASON	Weight	2600#	\$24.49	¢20 00	50 Ton Train
	SAND	Coverage @ 3"	100 sqft	φ 24.4 9	\$38.99	\$24.59
		Color	Tan			28 Ton Semi
		Popular Usage	Grout / Sand Boxes/ Beaches		\$29.99 /ton	\$25.49
Mark # 10 Control To the		Description	Gritty / Compactable			Non-Residential
	SLAG	Weight	2600#	\$54.99	\$99.99	50 Ton Train
	SAND	Coverage @ 3"	100 sqft	φ34.99	\$99.99	\$59.22
	(30A)	Color	Grey			28 Ton Semi
		Popular Usage	Paver Base / Walkways		\$76.92 /ton	\$65.38
		Description	Heavy Grit		\$51.99	Non-Residential
	SHARP	Weight	2600#	\$30.99		50 Ton Train
	SAND	Coverage @ 3"	100 sqft	ψ50.99		\$30.79
	(2NS)	Color	Tan w/ Pebbles			28 Ton Semi
		Popular Usage	Paver Base /Grout / Beach / Drains		\$39.99 /ton	\$33.99
		Description	Sand w/ some Stone			Non-Residential
对对你们们的" 在 在可	FILL SAND	Weight	2600#	\$20.99	\$31.99	50 Ton Train
7. 7.41. 12.	(CLASS II)	Coverage @ 3"	100 sqft	Ψ20.00	Ψ Ο 1.33	\$20.18
(*) (# *) (*) (*)		Color	Tan			28 Ton Semi
经验,从他们的关键符号,我就是		Popular Usage	Under Concrete/ Filling Holes		\$24.61 /ton	\$20.92

.5 CUBIC FT (50#) BAGS OF CONSTRUCTION SAND: \$6.99 per Bag...\$5.99 for Full Pallet (60 Bags)

SPECIALTY SAND

Picture	Product		Description	5-10 TonsSingle Axle	Direct/Ton
		Description	Fine / Soft / Round Grains		Non-Residential
	SIGNATURE	Weight	2600#	\$464 QQ	50 Ton Train
	BUNKER	Coverage @ 3"	100 sqft	\$164.99	\$127.04
	SAND	Color	Off-White	-	28 Ton Semi
	(#500)	Popular Usage	Golf Courses/ Sand Boxes/ Beaches	SPECIAL ORDER5 TON MINIMUM	\$140.24
		Description	Fine / Soft / Angular Grains		Non-Residential
	SIGNATURE	Weight	2600#	\$194.99	50 Ton Train
	BUNKER	Coverage @ 3"	100 sqft	Ψ134.33	\$150.14
	SAND	Color	Off-White		28 Ton Semi
	(#900)	Popular Usage	Golf Courses/ Sand Boxes/ Beaches	SPECIAL ORDER5 TON MINIMUM	\$165.74

CALL FOR DISCOUNTS ON 50 TON GRAVEL TRAIN LOADS THROUGHOUT METRO-DETROIT!

21355 TELEGRAPH ROAD SOUTHFIELD, MI 48033 P: 248-356-8660 www.mainslandscapesupply.com

1-888-89-MAINS

Prices subject to change without notice

All measurements are approximate



CONSTRUCTION GRAVEL



Round	Stones		Description	Half-Yard	Sold by the Cubic Yard	Direct
	PEA PEBBLE	Description Weight Coverage @ 3" Color Popular Usage	1/8" - 1/4"Round 2800# 100 sqft Gray/Blue/Tan Drainage / Paths	\$43.49	\$76.99 \$54.99 /ton	50 Ton Train \$42.34 28 Ton Semi \$46.74
	ROUND STONE (6A)	Description Weight Coverage @ 3" Color Popular Usage	1/4" - 3/4"Round 2800# 100 sqft Gray/Blue/Tan Drainage / Septics	\$46.49	\$82.99 \$59.28 /ton	50 Ton Train \$45.64 28 Ton Semi \$50.39
	EGGROCK	Description Weight Coverage @ 3" Color Popular Usage	1" - 3"Round 2700# 70 sqft Gray/Blue/Tan Decorative	\$47.49	\$84.99 \$62.96 /ton	50 Ton Train \$48.48 28 Ton Semi \$53.51
Crushed	Granites		Description	Half-Yard	Sold by the Cubic Yard	Direct
	DECOMPOSED GRANITE (#DS1, Mfg Sand)	Coverage @ 3"	0"-1/4"Crushed 2800# 100 sqft Gray/Blue/Tan Walkways	\$49.49	\$88.99 \$63.56 /ton	50 Ton Train \$48.94 28 Ton Semi \$54.03
	CRUSHED GRANITE (#4, Walkway)	Description Weight Coverage @ 3" Color Popular Usage	1/4"-3/8"Crushed 2800# 100 sqft Gray/Blue/Tan Walkways	\$49.49	\$88.99 \$63.56 /ton	50 Ton Train \$48.94 28 Ton Semi \$54.03
	CRUSHED GRANITE (#3, Driveway)	Description Weight Coverage @ 3" Color Popular Usage	1/2"-3/4"Crushed 2800# 100 sqft Gray/Blue/Tan Driveways	\$49.49	\$88.99 \$63.56 /ton	50 Ton Train \$48.94 28 Ton Semi \$54.03
Crushed L	imestones		Description	Half-Yard	Sold by the Cubic Yard	Direct
	CRUSHED LIMESTONE (6A/AG)	Description Weight Coverage @ 3" Color Popular Usage	3/4" CrushedClean 2600# 100 sqft Gray Driveways / Paths	\$37.49	\$64.99 \$49.99 /ton	50 Ton Train \$38.49 28 Ton Semi \$42.49
	LIMESTONE W/ FINES (21AA-Com)	Description Weight Coverage @ 3" Color Popular Usage	0" - 3/4" Crushed 2600# 100 sqft Gray Driveways/Paver Base	\$34.99	\$59.99 \$46.15 /ton	50 Ton Train \$35.53 28 Ton Semi \$39.22
	OHIO #9 WASHED LIMESTONE (#9)	Description Weight Coverage @ 3" Color Popular Usage	3/8" Crushed 2600# 100 sqft Gray Drives/Walkways/Paver Base	\$42.49	\$74.99 \$57.68 /ton	50 Ton Train \$44.42 28 Ton Semi \$49.03
Crushed	Concretes		Description	Half-Yard	Sold by the Cubic Yard	Direct
	CRUSHED CONCRETE W/ FINES (21AA-CC)	Description Weight Coverage @ 3" Color Popular Usage	0" - 1 1/2" Crushed 2600# 100 sqft Gray/Multi Driveways/Paver Base	\$23.99	\$37.99 \$29.22 /ton	50 Ton Train \$23.96 28 Ton Semi \$24.84
	CRUSHED CONCRETE (1"- 3")	Description Weight Coverage @ 3" Color Popular Usage	1 " - 3" Clean 2200# 70 sqft Gray/Multi Construction Drives	DELIVERY ONLY5 YARD MINIMUM	\$42.99 \$39.08 /ton	Non-Residential 50 Ton Train \$30.09 28 Ton Semi \$33.22

.5 CUBIC FT (APPROXIMATELY 50#) BAGS OF CONSTRUCTION GRAVEL: \$6.99 per Bag...\$5.99 for Full Pallet (60

SOUTHFIELD, MI 48033 P: 248-356-8660 www.mainslandscapesupply.com



DECORATIVE STONE (pg 1)



Picture	Product	Description	Bag	Full Pallet
	PEBBLES	Hand-picked from the beaches of the Baja Region, these Charcoal color stones have been naturally tumbled by the ocean. Bag Details	\$25.99	\$23.99
(1-2" or 2-3")		Coverage per Bag @ 2" 1.5 SqFt	60 Bags equals app	roximately 1 CuYd

Picture	Product	Description	Sold by the Cubic Yard	Direct/Ton
	EGGROCK	Round Natural Stone (1" - 3")Blend of Blue, Grey, Tan & Pinknaturally rounded by glaciers	\$84.99	Non-Residential 50 Ton Train
	EGGROCK	Bag Details5cuft (50#)60/Pallet	ψο moσ	\$48.48
		Weight per Yard 2700 Pounds	\$62.96 /ton	28 Ton Semi
		Coverage per Ton @ 2" 100 SqFt	Bags: \$6.99 Each\$5.99 for 10+	\$53.51
		Crushed Gravel (Available in 3 sizes)Blend of Blue,		Non-Residential
		Grey, Tan & Pink…Popular for Driveways and Walkways		50 Ton Train
		Small (Decomposed) 0" - 1/4"(MfgSand)	¢ 00 00	
	CRUSHED	Medium (Walkway)1/4" - 1/2"(#4)	\$88.99	\$63.56
	GRANITE	Large (Driveway) 1/2" - 3/4"(#3)		
公司的		Bag Details5cuft (50#)60/Pallet		28 Ton Semi
	(Sml/Med/Lrg)	Weight per Yard 2800 Pounds	\$63.56 /ton	¢54.02
参加了了		Coverage per Ton @ 2" 100 sqft	Bags: \$6.99 Each\$5.99 for 10+	\$54.03

Picture	Product	Description	1-2 Tons	3-9 Tons	Direct/Ton
		Crushed Stone (1" - 2")Blend of White and Purple	Super Sacks	Delivery Only	Non-Residential
	ARCTIC	stonesCreamy texture with Matte finish	\$344.00	\$324.00	50 Ton Train
A TOTAL	RAINBOW	Bag Details5cuft (50#)60/Pallet	φ344.00	φ324.00	\$268.92
O W W	KAMBOW	Weight per Yard 2400 Pounds	\$412.80 /yard	\$388.80 /yard	28 Ton Semi
		Coverage per Ton @ 2" 105 SqFt	Bags: \$12.99 Eac	h\$12.49 for 10+	\$275.40
对对原业 不	ARCTIC	Crushed Stone (3/4-1")Whitish/Grey color with a			Non-Residential
	WHITE	hint of Icy-BlueMatte finish with tiny speckles	\$109.00	\$89.00	50 Ton Train
	DOLOMITE	Bag Details5cuft (50#)60/Pallet	Ψ100.00	Ψοσίου	\$70.31
		Weight per Yard 2400 Pounds	\$130.80 /yard	\$106.80 /yard	28 Ton Semi
		Coverage per Ton @ 2" 100 SqFt	Bags: \$7.99 Eac	h\$7.49 for 10+	\$75.65
	BEECHWOOD	Porous Crushed Stone (3/4" - 1")Blend of Tan, Brown & Rusty earthtonesLightweight with a Matte			Non-Residential
	PEBBLE	finish	\$294.00	\$274.00	50 Ton Train
		Bag Details5cuft (20#)60/Pallet	Ψ204.00	φ27 4.00	\$224.68
	(Stone Bark)	Weight per Yard 1200 Pounds	\$176.40 /yard	\$164.40 /yard	28 Ton Semi
		Coverage per Ton @ 2" 250 SqFt	Bags\$8.99 Ead	ch\$8.49 for 10+	\$232.90
在"大人"的"大人"的"大人"的"大人"的"大人"。		Crushed Stone (3/4" - 2")the Blackest stone on the			Non-Residential
	BLACK	marketwet or dryhas a nice shine and is	\$634.00	\$614.00	50 Ton Train
10000000000000000000000000000000000000	CHESTNUT	Bag Details5cuft (25#)60/Pallet	Ψ054.00	ψο 14.00	\$509.62
		Weight per Yard 1400 Pounds	\$443.80 /yard	\$429.80 /yard	28 Ton Semi
		Coverage per Ton @ 2" 200 SqFt	Bags: \$13.49 Eac	h\$13.99 for 10+	\$521.90

Prices subject to change without notice



DECORATIVE STONE (pg 2)



Picture Product	Description	1-2 Tons	3-9 Tons	Direct/Ton
	Crushed Stone (3/4" - 1 1/2")Shiny & Matte Black	Super Sacks	Single-Axle	Non-Residential
BLACK	color with accents of Charcoal, Copper & Burgundy	¢250.00	¢220.00	50 Ton Train
RAVEN	Bag Details5cuft (50#)60/Pallet	\$359.00	\$339.00	\$277.98
	Weight per Yard 2450 Pounds	\$441.57 /yard	\$416.97 /yard	28 Ton Semi
(While Supplies	ast) Coverage per Ton @ 2" 100 SqFt	Bags: \$13.49 Eac	:h\$12.99 for 10+	\$288.15
	Crushed Lava Rock (1 - 3")Uniform Charcoal color			Non-Residential
BLACK LA	/A (Black when wet)Lightweight porous stone with a	\$484.00	\$464.00	50 Ton Train
	Bag Details5cuft (22#)60/Pallet	φ 4 04.00	\$404.00	\$380.48
(Black Mesi	a) Weight per Yard 1200 Pounds	\$290.40 /yard	\$278.40 /yard	28 Ton Semi
	Coverage per Ton @ 2" 250 SqFt	Bags: \$10.49 Ea	ch\$9.99 for 10+	\$394.40
	Crushed Marble Chips (1" - 2")Uniform White color			Non-Residential
CANADIE		\$259.00	\$239.00	50 Ton Train
MARBLE	Bag Details5cuft (50#)60/Pallet	Ψ233.00	Ψ233.00	\$195.98
THE TANK	Weight per Yard 2400 Pounds	\$310.80 /yard	\$286.80 /yard	28 Ton Semi
	Coverage per Ton @ 2" 100 SqFt	Bags: \$9.49 Eac	h\$8.99 for 10+	\$203.15
	Crushed Stone (1" - 2")Blend of Pink, Purple &			Non-Residential
FIREFIEL		\$294.00	\$274.00	50 Ton Train
	Bag Details5cuft (50#)60/Pallet	, , , , , ,	,	\$224.68
TANANC D	Weight per Yard 2500 Pounds	\$367.50 /yard	\$342.50 /yard	28 Ton Semi
	Coverage per Ton @ 2" 100 SqFt	Bags: \$11.39 Eac	h\$10.89 for 10+	\$232.90
MIDNIGH	Crushed Granite (3/4"- 2 1/2")Dark Gray color (Black when wet) with glittery specklescontains			Non-Residential
MIDNIGH	some Pink & White Wally strines	\$209.00	\$189.00	50 Ton Train
GRANITE	3 (****, ***			\$154.98
	Weight per Yard 2700 Pounds	\$282.15 /yard	\$255.15 /yard	28 Ton Semi
MOUNTAINE WE THAT WE THAT WE SHARE THE STATE	Coverage per Ton @ 2" 100 SqFt	Bags: \$10.49 Ea	ch\$9.99 for 10+	\$160.65
	Crushed GravelCharcoal Grey (Black when wet) with tiny white speckles3-SizesPopular for			Non-Residential 50 Ton Train
	Landscapes, Driveways & Paths			30 TOIT TTAIIT
	Small (Decomposed) 0" - 1/4"(MfgSand)			\$96.39
ONTARIO	Medium (Walk/Driveway) 1/4" - 3/4" (HI 1)	\$139.00	\$119.00	ψ30.33
TRAP ROC	Large (Landscape) 2" - 4"(Rail Ballast)	Ψ100.00	ψ115.00	28 Ton Semi
	Bag DetailsNA			Zo ren denn
	Weight per Yard2400 Pounds	\$166.80 /yard	\$142.80 /yard	\$96.39
	Coverage per Ton @ 2" 100 SqFt		th\$8.99 for 10+	400.00
	Crushed Quartz (3/4" - 1 1/2")Glossy Pink color with	<u> </u>		Non-Residential
	a nice shine			50 Ton Train
PINK QUAF	Bag Details5cuft (50#)60/Pallet	\$244.00	\$224.00	\$183.68
A STATE OF THE STA	Weight per Yard 2400 Pounds	\$292.80 /yard	\$268.80 /yard	28 Ton Semi
	Coverage per Ton @ 2" 100 SqFt	-	h\$8.99 for 10+	\$190.40
	Crushed Lava Rock (1 - 3")Uniform Red			Non-Residential
RED LAV	colorLightweight porous stone with a Matte finish	¢200.00	\$270.00	50 Ton Train
	Bag Details	\$399.00	\$379.00	\$314.57
(Red Mesit	y) Weight per Yard 940 Pounds	\$187.53 /yard	\$178.13 /yard	28 Ton Semi
	Coverage per Ton @ 2" 300 SqFt	Bags: \$9.49 Eac	h\$9.99 for 10+	\$322.15

Prices subject to change without notice



DECORATIVE STONE (pg 3)



Picture	Product	Description	1-2 Tons	3-9 Tons	Direct/Ton
		Crush Granite (1/2" - 1")Pink color with Black	Super Sacks	Single-Axle	Non-Residential
第二次是一种	ROSE	speckles and a small shimmer	¢220.00	¢200 00	50 Ton Train
	GRANITE	Bag Details5cuft (50#)60/Pallet	\$229.00	\$209.00	\$169.29
多可或之识的		Weight per Yard 2400 Pounds	\$274.80 /yard	\$250.80 /yard	28 Ton Semi
		Coverage per Ton @ 2" 100 SqFt	Bags: \$10.29 Ead	ch\$9.79 for 10+	\$177.65
		Crushed Stone (3/4" - 1 1/2")Blend of Pink & Peach			Non-Residential
CA-3 2 FF	ROYAL	stones with a Flaky texture	\$409.00	\$389.00	50 Ton Train
	GORGE	Bag Details5cuft (50#)60/Pallet	φ-100.00	ψοσο.σσ	\$322.87
这些有数据。		Weight per Yard 2560 Pounds	\$523.52 /yard	\$497.92 /yard	28 Ton Semi
		Coverage per Ton @ 2" 100 SqFt	Bags: \$14.49 Eac	h\$13.99 for 10+	\$330.65
产工工工工工工工工工工工工工工工工工工工工工工工工工工工工工工工工工工工工		Round Pebbles (1")Blend of Cream/Tan/White			Non-Residential
2000年	SILICA	coloring with a slight shine	\$364.00	\$344.00	50 Ton Train
发生的	PEBBLES	Bag Details			\$282.08
这个 分别是 分别		Weight per Yard 2560 Pounds	\$465.92 /yard	\$440.32 /yard	28 Ton Semi
		Coverage per Ton @ 2" 100 SqFt	Bags: \$12.29 Eac	h\$11.79 for 10+	\$292.40
	SLATE RED	Crushed Stone (3/4" - 1")Uniform Maroon color with a waxy texture			Non-Residential 50 Ton Train
10000000000000000000000000000000000000	SLATE RED	Bag Details5cuft (50#)60/Pallet	\$254.00	\$234.00	\$189.54
经上海	(Barn Red)	Weight per Yard 2200 Pounds	\$279.40 /yard	\$257.40 /yard	28 Ton Semi
	(Dann Neu)	Coverage per Ton @ 2" 100 SqFt	,	\$257.40 /yard h\$9.49 for 10+	\$198.90
		Crushed Slate (1/2" - 2 1/2")Silvery-Gray colorFlat	Bugo. \$0.00 Euc	1	Non-Residential
	SLATE	pieces with a smooth, shiny texture			50 Ton Train
	SCAPE	Bag Details5cuft (50#)60/Pallet	\$279.00	\$259.00	\$212.38
TO STATE OF THE ST		Weight per Yard 2400 Pounds	\$334.80 /yard	\$310.80 /yard	28 Ton Semi
		Coverage per Ton @ 2" 100 SqFt	·	h\$10.99 for 10+	\$220.15
A STATE OF THE STA		Crushed Baked Clay (1/2-2")Terra Cotta Orange	-		Non-Residential
	SPANISH	color with a Matte Finish	¢044.00	£404.00	50 Ton Train
2000年	TILE	Bag Details5cuft (50#)60/Pallet	\$214.00	\$194.00	\$157.14
をおり		Weight per Yard 1800 Pounds	\$192.60 /yard	\$174.60 /yard	28 Ton Semi
		Coverage per Ton @ 2" 150 SqFt	Bags: \$9.49 Eac	h\$8.99 for 10+	\$164.90
		Crushed Gravel (3/4" - 1")Uniform Charcoal color			Non-Residential
	STAR BLACK	(Black when wet) with a slight shimmer	\$259.00	\$239.00	50 Ton Train
	OTAIL BEAGIL	Bag Details5cuft (50#)60/Pallet	Ψ233.00	Ψ233.00	\$195.98
		Weight per Yard 2500 Pounds	\$323.75 /yard	\$298.75 /yard	28 Ton Semi
		Coverage per Ton @ 2" 100 SqFt	Bags: \$9.99 Eac	h\$9.49 for 10+	\$203.15
	WALNUT	Soft-Edged Crushed StoneEarthy blend of Tans & YellowsWaxy texture that may have small fossils &			Non-Residential
	PEBBLE	shells	\$274.00	\$254.00	50 Ton Train
		Bag Details5cuft (50#)60/Pallet	V	1	\$208.28
ベンカン	(Merimac)	Weight per Yard 2250 Pounds	\$309.62 /yard	\$287.02 /yard	28 Ton Semi
		Coverage per Ton @ 2" 100 SqFt	Bags: \$11.49 Eac	h\$10.99 for 10+	\$215.90
	14/507551	Crush Stone (3/4"-1 1/2")Blend of Pink, Purple & PeachMatte finish			Non-Residential
The state of the	WESTERN		\$419.00		50 Ton Train
	SUNRISE	Bag Details	-		\$331.17
No Republic		Weight per Yard 1800 Pounds	\$377.10 /yard	\$359.10 /yard	28 Ton Semi
		Coverage per Ton @ 2" 140 SqFt	вадs: \$13.49 Eac	h\$12.99 for 10+	\$339.15

Prices subject to change without notice



BASEBALL TURF PRODUCTS

Picture	Product	Description	1-2 Tons	3-9 Tons	Direct/Ton
		Baked Red Clay best for "Non-Slide"	Super Sacks	Single-Axle	Non-Residential
	SPORT	Baseball Fields	\$229.00	\$209.00	50 Ton Train
	CLAY	Bag Details5cuft (50#)60/Pallet	Φ229.00	\$209.00	\$171.38
		Weight per Yard 2200 Pounds	\$251.90 /yard	\$229.90 /yard	28 Ton Semi
		Coverage per Ton @ 1". 225 sqft	Bags: \$13.49 Eac	h\$12.99 for 10+	\$177.65
		Coarse (3/8") Baked Red Clay used along			Non-Residential
	WARNING	warning tracks	\$229.00	\$209.00	50 Ton Train
	TRACK CLAY	Bag Details5cuft (50#)60/Pallet			\$171.38
		Weight per Yard 2200 Pounds	\$251.90 /yard	\$229.90 /yard	28 Ton Semi
		Coverage per Ton @ 1". 225 sqft	Bags: \$13.49 Eac	h\$12.99 for 10+	\$177.65
		Mix of Baked Clay, Raw Clay, & SandBest			Non-Residential
all the	WASHINGTON	for "Slide" Fields	\$219.00	\$199.00	50 Ton Train
	FIELD MIX	Bag Details5cuft (50#)60/Pallet			\$163.18
		Weight per Yard 2600 Pounds	\$284.70 /yard	\$258.70 /yard	28 Ton Semi
A STATE OF THE STA		Coverage per Ton @ 1". 210 sqft	Bags: \$13.49 Eac	h\$12.99 for 10+	\$169.15
		Grey/Tan Limestone Slurry used for			Non-Residential
	DIAMOND DUST	Baseball Fields	\$119.00	\$99.00	50 Ton Train
	ATHELTIC MEAL	Bag Details5cuft (50#)60/Pallet			\$81.18
		Weight per Yard 2600 Pounds	\$154.70 /yard	\$128.70 /yard	28 Ton Semi
		Coverage per Ton @ 1". 210 sqft	Bags: \$12.49 Eac	h\$11.99 for 10+	\$84.15

Picture	Product	Description	Bag	Full Pallet
	RAPID DRY	Orange Clay conditioner used to absorb moisture around wet areas	\$34.99	\$32.99
The state of the s		Bag Details50#40/Skid		\$1,319.60 /skid
ATHLETIC RELD MARKE	FIELD MARKER	#1 White Marking Chalk used for striping baseball, soccer & football fields	\$12.99	\$10.99
		Bag Details50#60/Skid		\$659.40 /skid
	MOUND CLAY	Finishing Clay applied over Field Bricks	\$21.99	\$19.99
		Bag Details40#50/Skid		\$999.50 /skid
TO THE PARTY OF TH	FIELD BRICKS	Red Clay Bricks (4"x8"x2") used around the pitcher's mound & batter's box	\$33.99	\$31.99
		Bag Details8 Bricks/Bag38/Skid		\$1,215.62 /skid

CHECK OUT OUR SELECTION OF TURF SEEDS, PLAYGROUND

MULCHES, GOLF SANDS & FERTILIZERS!

4/1/2025

21355 TELEGRAPH ROAD SOUTHFIELD, MI 48033 P: 248-356-8660 www.mainslandscapesupply.com



BOULDERS & COBBLESTONE

MICHIGAN BOULDERS:

These rocks are glacially rounded Michgan fieldstones that range from 4 Inches to 4 Feet in Size. Most stones are tans, blues, creams, and greys. Customers can hand-pick specific sizes or buy them by the ton. Please review our boulder policies below.

Picture	Product	Descrip	tion	Ind. Selected	Bulk Per Ton	Bulk Per Ton	Direct Ship
		Size	4 - 8"	1-999 Pounds	1/2 Ton - 10 Tons	10+ Tons	50 Tons
\$ 50	MICHIGAN OVESIZED COBBLESTONE	Avg Weight per Rock Avg Rocks per	8 Pounds	\$0.20	\$139.99	\$129.99	\$97.49
		Ton	250 Rocks	U-PickPer Visit	Scooped	Scooped	
"Grapefruit to	(4 - 8") Coconut"	Avg Rocks per 10 Lineal Ft	20 Rocks	P	Popular for lining f	lowerbeds!!	
		Size	8" - 12"	1-999 Pounds	1/2 Ton - 10 Tons	10+ Tons	Direct
	MICHIGAN FIELDSTONE	Avg Weight per Rock	30 Lbs	\$0.20	\$149.99	\$139.99	\$104.99
	BOULDERS	Avg Rocks per Ton	65 Rocks	U-PickPer Visit	Scooped	Scooped	
"Bowling Ball to	(8" - 12") o Volleyball"	Avg Rocks per 10 Lineal Ft	12 Rocks	Gre	eat for low-profile	garden walls!!	
		Size	12" - 18"	1-1999 Pounds	1/2 Ton - 10 Tons	10+ Tons	Direct
	MICHIGAN FIELDSTONE	Avg Weight per Rock	160 Lbs	\$0.28	\$154.99	\$144.99	\$108.74
	BOULDERS	Avg Rocks per Ton	12 Rocks	We PickPer Visit	Scooped	Scooped	
"Basketball to	(12" - 18") Beach Ball"	12" Weighs Ap		Great for small retaining walls!!			
		Size	18" - 24"	1-1999 Pounds	1/2 Ton - 10 Tons	10+ Tons	Direct
	MICHIGAN FIELDSTONE	Avg Weight per Rock	300 Lbs	\$0.28	\$164.99	\$154.99	\$116.24
	BOULDERS	Avg Rocks per Ton	7 Rocks	We PickPer Visit	Scooped	Scooped	
"Beachball to	(18" - 24") Yoga Ball"	18" Weighs Ap		Great for protecting your lawn from car		r lawn from cars!	!
				1-999 Pounds	1/2 Ton - 10 Tons	10+ Tons	Direct
	MICHIGAN FIELDSTONE	36" Boulders Weigh 1500# - 3		N/A	\$199.99	\$189.99	\$142.49
	BOULDERS	48" Boulders	s Weigh				
	(36" - 48")	Approximately 3000# - 5000#		Great for	garden monume	nts & focal-point	ts!!

CANADIEN BOULDERS: These rocks are glacially rounded boulders from Northern Ontario that are scrubbed clean and sorted by size (9-12" or 5-8"). Most stones are white, pink & black with a slight sparkle. Customers can hand-pick specific stones or buy them by the ton.

Picture	Product	Descrip	tion	Ind. Selected	Bulk Per Ton	Bulk Per Ton	Direct Ship
		Size	5 - 8"	1-999 Pounds	1/2 Ton - 5 Tons	5+ Tons	
	CANADIEN BOULDERS (5" - 9")	Avg Stones/Ton Avg Stones/Crate Weight per Basket	200 Stones 450 Stones 4500 Lbs (2.25 Tons)	\$0.44	\$429.99 Weighed Baskets	\$409.99 Weighed Baskets	N/A
"Grapefruit to Cocc	onut"	Avg Weight per Stone	10 Lbs	F	Popular for lining f	lowerbeds!!	
100		Size	9 - 12"				
	CANADIEN BOULDERS	Avg Stones/Ton Avg Stones/Crate	80 Stones 200 Stones	\$0.44	\$429.99	\$409.99	N/A
	(9" - 12")	Weight per Basket	4500 Lbs (2.25 Tons)	U-PickPer Visit	Weighed Baskets	Weighed Baskets	
"Bowling Ball to Volle	eyball"	Avg Weight per Stone	25 Lbs	F	Popular for lining f	lowerbeds!!	

BOULDER POLICIES:

- * Boulders are difficult to estimate. All sizes, weights, and sales quotes are approximate.
- * Customers may be required to put a credit card on file for billing after boulders are selected and weighed.
- * Customers buying "You-Pick" boulders are doing so at their own risk. To prevent injuries, please wear appropriate gloves & shoes.
- * To prevent mistakes, customers may be required to visit our Southfield store to select boulders for your specific project.
- * Boulders take time to select. Please arrive at our yard AT LEAST 1 HOUR before Closing Time if you'd like to pickup boulders, and please be patient when selecting.'
- * Dumping boulders WILL CAUSE DAMAGE. We recommend dumping in a "soft" area rather than on hard pavement. Larger boulders may REQUIRE a forklift delivery.
- * For safety & insurance reasons, **WE DO NOT INSTALL BOULDERS**. If we deliver boulders with a Forklift, we will gladly place them as close to the area as our machine can fit without risking property damage, however, we are a delivery service, not an installation service.



WALLSTONE & FLAGSTONE

** ALL WALLSTONE & FLAGSTONE ORDERS UNDER 1000# WILL BE CHARGED BY THE POUND **

Wallstone		Desci	ription	Pound	Sold by the Ton (2000#)
	COLONIAL WALLSTONE (AVAILABLE 1-3" or 3-6")	Weight per Pallet Thickness Face Ft per Ton Color / Description	3000# (1.5 Tons) 1/2" - 6" 20 Face Feet Blue, Green or Lilac	\$0.33 \$658 /Ton	\$329.00 \$493.50 /Pallet
	WESTERN MOUNTAIN WALLSTONE	Weight per Pallet Thickness Face Ft per Ton Color / Description	3000# (1.5 Tons) 1/2" - 6" 20 Face Feet Brown/Tan/Rose	\$0.34 \$678 /Ton	\$339.00 \$508.50 /Pallet
	TUMBLED WESTERN MOUNTAIN (SELECT)	Weight per Pallet Thickness Face Ft per Ton Color / Description	3000# (1.5 Tons) 1 1/2" 20 Face Feet Tumbled Brown/Tan	\$0.70 \$1,398 /Ton	\$699.00 \$1,048.50 /Pallet
	TUMBLED BLUE STONE (SELECT, FULL COLOR)	Weight per Pallet Thickness Face Ft per Ton Color / Description	3000# (1.5 Tons) 1 1/2" 20 Face Feet Tumbled Blue/Full	\$0.44 \$878 /Ton	\$439.00 \$658.50 /Pallet
1	CANADIEN CARAMEL GUILLOTINED DRYWALL	Weight per Pallet Thickness Face Ft per Ton Color / Description	4000# (2 Tons) 7" 20 Face Feet Tan/Cream/Grey	\$0.47 \$940 /Ton	\$479.00 \$958.00 /Pallet

** FACE FEET COVERAGE BASED ON 12" THICK WALL...FULL PALLETS WILL HAVE CRUMBS **

Irregular	Irregular Flagstone		iption	Pound	Sold by the Ton (2000#)
W.	OHIO BLUE FLAGSTONE	Weight per Pallet Thickness Square Ft per Ton Color / Description	3000# (1.5 Tons) 1" - 1.5" 100 SqFt Blue/Grey	\$0.53 \$1,058 /Ton	\$529.00 \$793.50 /Pallet
	CANADIEN FLAGSTONE (PREMIUM/SMOOTH)	Weight per Pallet Thickness Square Ft per Ton Color / Description	5000# (2.5 Tons) 2" 75 SqFt Grey/Charcoal/Buff	\$0.58 \$1,158 /Ton	\$579.00 \$1,447.50 /Pallet
	PENNSYLVANIA FLAGSTONE (FULL COLOR)	Weight per Pallet Thickness Square Ft per Ton Color / Description	3000# (1.5 Tons) 1 1/4" - 2" 75 - 100 SqFt Green/Full Color	\$0.55 \$1,098 /Ton	\$549.00 \$823.50 /Pallet
	PENNSYLVANIA FLAGSTONE (LILAC COLOR)	Weight per Pallet Thickness Square Ft per Ton Color / Description	3000# (1.5 Tons) 1 1/4" - 2" 75 - 100 SqFt Lilac	\$0.59 \$1,178 /Ton	\$589.00 \$883.50 /Pallet

Dimensional Flagstone		Descr	Description		Square Foot
		Weight per Pallet	Varies	Loose	Full Pallets
	PENNSYLVANIA CUT	Thickness	1 1/2" Nominal	ዕ ላብ በበ	\$9.99
	FULL COLOR	Available Sizes	1'x1' 1'x2' 2'x2'	\$10.99	\$9.99
Andrew Transport	(NATURAL CLEFT)	Color / Description	Green/Full Color		
		Weight per Pallet	Varies	Loose	Full Pallets
	PENNSYLVANIA CUT	Thickness	1 1/2" Nominal	\$11.99	\$10.99
	TRUE BLUE	Available Sizes	1'x1' 1'x2' 2'x2'	φιι.33	פפיטוע ן
	(NATURAL CLEFT)	Color / Description	Blue		

** THERMAL FINISH CUT STONE AVAILABLE FOR SPECIAL ORDER...CALL FOR PRICING **

Belgium Blocks		Description		Sold by the Blocks	
		Stones per Pallet	Varies	Each	100+ Blocks
No. Section 1	BELGIUM BLOCKS	Size	4" x 5" x 9"	\$10.99	\$9.99
	(WHITE, PINK, BLACK)	Description	Granite Blocks for Curbs	φιυ.33	Φ 3.33
		Colors	White, Pink, Black		

21355 TELEGRAPH ROAD SOUTHFIELD, MI 48033 P: 248-356-8660 www.mainslandscapesupply.com



LEDGEROCK

CANADIEN CARAMEL LEDGEROCK

Product	Description	Specifications	Sold by the Ton	45 Ton Direct Shipment
WALL MATERIAL (9-12" THICK)	These beautiful limestone outcroppings are fantastic for retaining walls, seawalls, steps, and hillside accent pieces. They have a variety of earthtones that	Weighs 165 Pounds per Cubic FtMost	\$219.00	\$179.00
STEP MATERIAL (6-8" THICK)	include greys, tans, creams & chocolates. We offer this stone for pickup, delivery, or direct-shipment throughout the entire State of Michigan.	SIZEU SIADS	\$309.00	\$269.00











- ** This is a naturally quarried product...Color & Texture variations will occur in natural stone
- ** Direct Shipment prices based on delivery to Macomb, Oakland & Wayne Counties. Call for pricing on delivery to other regions
- ** Customer must unload truck within 2 hours...Anything over 2 Hours will be charged at \$200/hour
- ** Direct Shipments must be pre-paid before dispatching...please allow 3-5 business days for delivery

4/1/2025

21355 TELEGRAPH ROAD SOUTHFIELD, MI 48033 P: 248-356-8660 www.mainslandscapesupply.com



EDGING





Picture	Description	Colors	Each	Bundle (5)
BLACK DIAMOND	Description			
CONTRACTOR EDGING	Length & Thickness 20' Long x 5" Tall			
	Available ColorsBlack	Disale	¢40.00	640.00
	Stakes & Connectors per Piece4 Stakes1 Connector	Black	\$19.99	\$18.99
3	Extra Stakes & Connectors \$2.79/Stake\$2.79/Connector			
Ų.	60, 90, 120 & Kits (4 Stakes+Tube՝ \$7.99/Stake Kit\$7.99/Corners			
20 Ft Length	MORE DURABLE THAN THE BIG-BOX STORES!!	Includes	s 4 Stakes & 1 C	Connector
DIAMOND PAVER EDGE	DescriptionPVC, L-Shaped, Commercial Grade	Colors	Each	Bundle (10)
	Length & Thickness8' Long x 1.75" Tall			
	Available ColorsBlack		400.00	
AAAAA	Stakes & Connectors per Piece 4 Spikes (10")Connectors N/A	Black	\$23.99	\$22.99
	Extra Stakes & Connectors N/A			
8 Ft Length	STRONGER THAN THE COMPETITION!!		Includes 4 Spike	es
PERMALOC PRO-LINE	Description Aluminum, Light Commercial Grade	Colors	Each	Box (15)
Œ.	Length & Thickness			
	Available Colors	Silver	\$27.99	\$26.99
		Black, Bronze,		
	Stakes & Connectors per Piece 3 StakesConnectors N/A	Green	\$31.99	\$30.99
8 Ft Length	Extra Stakes & Connectors \$2.99 per StakeConnectors N/A GREAT FOR CURVED EDGES!!		Includes 3 Stake	25
	Description	Colors	Each	Box (15)
	Length & Thickness	00.010		Zon (10)
		Silver	\$29.99	\$28.99
17 a pa	Available Colors			
	Stakes & Connectors per Piece 3 StakesConnectors N/A	Black, Bronze, Green	\$33.99	\$32.99
8 Ft Length	Extra Stakes & Connectors \$2.99 per StakeConnectors N/A		Includes 3 Stake	00
DURA EDGE STEEL	GREAT FOR STRAIGHT EDGES!!	Thickness	Each	Bundle (10)
DUKA EDGE STEEL	Description		Lacii	Dullule (10)
	Length & Thickness10' Long4" Tall	12 Gauge	\$38.99	\$36.99
	Available ColorsGreen, Black, Brown (special order)	Stocked		
	Stakes & Connectors per Piece 4 StakesConnectors N/A	14 Gauge	NA	\$35.99
10 5 ()	Extra Stakes & Connectors N/A	Spec.Order	Indudes 1 State	•
10 Ft Length	BEST STEEL EDGING ON THE MARKET!!		Includes 4 Stake	Bundle (10)
DURA EDGE STEEL	Description Steel, Commercial Grade	Thickness	Eacii	Bullule (10)
	Length & Thickness16' Long4" Tall1/8" or 3/16" Thick		\$104.99	\$99.99
	Available ColorsGreen, Black, Brown (special order)	Stocked		
AL -	Stakes & Connectors per Piece 6 StakesConnectors N/A	1/8" Thick	NA	\$69.99
	Extra Stakes & Connectors \$3.99 per StakeConnectors N/A	Spec.Order	la alcala a O Otala	_
16 Ft Length	BEST STEEL EDGING ON THE MARKET!!		Includes 6 Stake	
	SPECIAL ORDER16' Long x 5" Tall x 1/4" Thick (All Colors)	Colors	Each (7 Min.)	Pallet (50)
24055 751-5	CHARL BOAD	ALL	\$209.99	\$199.99
	GRAPH ROAD LD, MI 48033			Me
P: 248-3	356-8660			
www.mainsland: Prices subject to change without no	scapesupply.com			4/1/2025

Prices subject to change without notice

MAIN'S LANDSCAPE SUPPLY

GRASS SEED & SOD

Product	Blend	Description	Poun	d 25# Bag	50# Bag
SUN & SHADE MIX (MDOT Class A)	30% Kentucky Bluegrass 98/85 40% Creeping Red Fescue 30% Perennial Rye	Life Span: Inde	turf that	9 \$72.99 \$2.92 /Lb	\$125.99 \$2.52 /Lb
SHADY MIX (Geo-Pro)	10% Kentucky Blue 85/80 10% Chewings Fescue 20% Perennial Rye 30% Creeping Red Fescue 30% Kent Creeping Red Fescue	Life Span: Inde	y areas 0 Days efinitely	·	\$143.99
SUNNY MIX (Geo-Pro)	25% Kentucky Bluegrass 85/80 25% Baron Kentucky Bluegrass 25% Perennial Rye 25% Creeping Red Fescue	Fine blade promotes a lawntreated to protect above-ground but Germination: 6-3t Life Span: Inde	t against	\$3.28 /Lb 9 \$78.49 \$3.14 /Lb	\$2.88 /Lb \$136.99 \$2.74 /Lb
CONTRACTOR MIX (GreenPlus)	10% Kentucky Bluegrass 85/80 40% Creeping Red Fescue 40% Annual Rye 10% Perennial Rye	Sun-ShadeDeep-Rooted ResistentLow-mainter high-traffic Germination: 6-3 Life Span: Inde	l, Drought-		\$109.99
KENTUCKY (85/80)	100% Kentucky Bluegrass 85/80	Full Sun Germination: 30 Life Span: Inde	Days \$5.0 sqft		\$141.99 \$2.84 /Lb
CREEPING RED FESCUE	100% Creeping Red Fescue	Life Span: Inde	Days \$4.8 efinitely 75 sqft	9 \$75.99 \$3.04 /Lb	\$131.99 \$2.64 /Lb
PERENNIAL RYE	100% Perennial Rye	Life Span: 3 `	7 Days Years 75 sqft	9 \$64.99 \$2.60 /Lb	\$109.99 \$2.20 /Lb

Product	Size	Per Piece	Full Pallet (80 Pcs)
SOD (Ken. Blue Blend	5' x 2'	\$7.99	\$7.19
for Sunny Areas)	10 saft/piece 80/pallet		

CHECK OUT OUR STRAW PRODUCTS & FERTILIZERS!











Prices subject to change without notice
21355 TELEGRAPH ROAD

21355 TELEGRAPH ROAD SOUTHFIELD, MI 48033 P: 248-356-8660 /ww.mainslandscapesupply.com 1-888-89-MAINS



STRAW & FERTILIZER PRODUCTS

Picture	Product	Description	Specifications	Each	10+
1000	STRAW BALE	Covering your grass seed with straw will help retain moisture, prevent erosion & washout, and protect your seed from birds.	1ft x 2ft x 3ft Bale covers 400 sqft	\$11.99	\$10.99
	EZ STRAW MULCH (w/Tackifier)	An Easy-To-Use alternative to traditional straw bales. This Shredded Straw w/Tack has all the benefits of traditional Straw with less-mess.	2.5 cubic Bale covers 500 sqft	\$15.99	\$13.99
COMBINATION Laws Repair Mx	EZ STRAW	A 4-Part Mixture of SUN/SHADE Grass Seed, Shredded Straw Mulch, Fertilizer	11# Bale covers 200 sqft	\$23.99	\$20.99
The large of the l	LAWN REPAIR (w/ Grass Seed)	& Tackifier that is used to repair lawn patches.	28# Bale covers 600 sqft	\$44.99	\$41.99
00	STRAW	Straw that is woven into a mess blanket	EZ STRAW 4ft x 50ft (200 sqft)lnc. 15 pegs	\$29.99	\$27.99
	BLANKET	to cover grass seed.	SMB-8 COMMERCIAL 8 ft x 112.5 (900 sqft)	\$48.99	\$44.99
Preen EMILY WED PREVENIER	PREEN	sprinkled into your flower beds to help	16# Bag covers 2560 sqft	\$49.99	\$48.99
Treatment of the second of the	WEED PREVENTER	prevent weed seeds from germinating.	31# Bag covers 5000 sqft	\$59.99	\$58.99
Milorganish Company	MILORGANITE 6-4-0	An All-Purpose, Slow-Release, Non- Burning Fertilizer that can be applied 4 times a year. Popular because it is "Goof-Proof."	32# Bag covers 2500 sqft	\$18.99	\$17.99
A Company	JONATHAN GREEN		Bag covers 5,000 sqft 20% Nitrogen Healthy Green Foliage		BUY ALL 4!!
VERE GREEN	CRABGRASS	Crabgrass Preventer w/Lawn Food to be applied in Early Spring	0% Phosphorous Strong Roots & Blooms	\$25.99	\$22.09
	(Early Spring)		3% Potassium Healthy Plant Growth		Save 15%
	JONATHAN GREEN	Mand 9 Food to be applied in Mid	Bag covers 5,000 sqft 21% Nitrogen Healthy Green Foliage		BUY ALL 4!!
VERTON TO THE PROPERTY OF THE	WEED & FEED	Weed & Feed to be applied in Mid- Spring during dandelion season	0% Phosphorous Strong Roots & Blooms	\$25.99	\$22.09
Marie - Million - Mill.	(Mid-Spring)		3% Potassium Healthy Plant Growth		SAVE 15%
	JONATHAN		Bag covers 5,000 sqft		BUY ALL 4!!
VERI-GREEN	GREEN	Lawn Food to be applied in the Summer to promote a healthy lawn	20% Nitrogen Healthy Green Foliage	\$22.99	\$19.54
	(Summer)	Cammor to promote a nearthy lawn	0% Phosphorous Strong Roots & Blooms 3% Potassium Healthy Plant Growth		SAVE 15%
	JONATHAN		Bag covers 5,000 sqft		BUY ALL 4!!
AMERICA Grant	GREEN	Fall Food to be applied in the Fall to promote deep rooting and early Spring	10% Nitrogen Healthy Green Foliage	\$22.99	\$19.54
SURVIVAL LIL I I I I I I I I I I I I I I I I I	FALL FOOD	greening	0% Phosphorous Strong Roots & Blooms	Ψ ΖΖ.33	·
- Marie	(Fall)		20% Potassium Healthy Plant Growth		SAVE 15%

WHAT DO THOSE FERTILIZER NUMBERS MEAN?

NITROGEN %	PHOSPHOROUS %	POTASSIUM %
NITROGEN PROMOTES HEALTHY FOLIAGE & BRIGHT GREEN COLOR	PHOSPHOROUS CREATES STRONG ROOT SYSTEMS & VIBRANT BLOOMS	POTASSIUM IS A VITAL NUTRIENT FOR OVERALL HEALTHY PLANT GROWTH

21355 TELEGRAPH ROAD SOUTHFIELD, MI 48033 P: 248-356-8660 www.mainslandscapesupply.com



FABRICS, FENCING & STAKES

WEED FABR	RIC	Description	Sold	Each
		3' x 50'Heavy Commercial	\$19	.99
		3' x 100'Heavy Commercial	\$38	.99
	Weed Fabric	3' x 300'Heavy Commercial	\$109	0.99
	(Pro-Steel Plus)	4' x 300'Heavy Commercial	\$131	.99
		6' x 300'Heavy Commercial	\$183	3.99
		12' x 300'Heavy Commercial	\$356	5.99
GEO-GRID		Description	Sold	Each
#####	Strata-Grid (SGB-30)	4' x 50'	\$73	.99
####	Strata-Orio (OOD-30)	6.25' x 144'	\$229	0.99
CONSTRUC	TION FENCE	Description	Each	Pallet (35)
	Silt Fence (#79369)	2'(T) x 100'(L)6' Spacing Stakes	\$62.99	\$56.69
DINO DECO	O NIAIL O	Meets Oakland County Specs		
PINS, PEGS,	, & NAILS	Description	Each	Case
Steel StakesUse	ed for Edging	8" Length200 Stakes per Case	\$3.19	\$251.99
Steel StaplesUse	ed for Fabric	6" Length1000 Staples per Case	\$0.21	\$83.99
WOODEN ST	TAKES	Description	Each	Bundle
Hardwood Tree St	akes-3 Ft(25/Bundle)	2"(W) x 2"(D) x 3'(L)25 per Bundle	SPECIAL ORDER	\$99.99
Hardwood Tree St	akes-4 Ft(20/Bundle)	2"(W) x 2"(D) x 4'(L)20 per Bundle	\$6.49	\$109.99
Hardwood Tree St	akes-5 Ft(15/Bundle)	2"(W) x 2"(D) x 5'(L)15 per Bundle	\$6.99	\$89.99
Hardwood Tree St	akes-6 Ft(12/Bundle)	2"(W) x 2"(D) x 6'(L)12 per Bundle	\$7.49	\$77.99
Hardwood Tree St	akes-7 Ft(12/Bundle)	2"(W) x 2"(D) x 7'(L)12 per Bundle	SPECIAL ORDER	\$84.99
BURLAP		Description	Per Linear Yd	Per Roll
		40"(W) X 100'(L)	Full Rolls Only	\$72.99
9	Burlap Rolls	40"(W) X 300'(L)	\$2.99	\$199.99
	Untreated	60"(W) X 300'(L)	Full Rolls Only	\$289.99
		72"(W) X 300'(L)	Full Rolls Only	\$319.99



NUCAST CONCRETE STEPS



Picture	Product	Description	Price
	3 FOOT STEP	Size36"Width x 7" Rise x 12" Tread Weight170#	\$69.99
	4 FOOT STEP	Size	\$89.99
	CUSTOM LENGTHS	SizeCustomSpecial Order WeightCustomSpecial Order	\$25 PER LINEAR FOOT SPECIAL ORDER
	2-STEP RISER	Used to build-up 2 steps	\$19.99 per Pair
	3-STEP RISER	Used to build-up 3 steps	\$29.99 per Pair
	SPLASH BLOCK	Size 3"H x 11"W x 30"L	\$18.99

CUSTOM SIZE STEPS AVAILABLE

39-MA

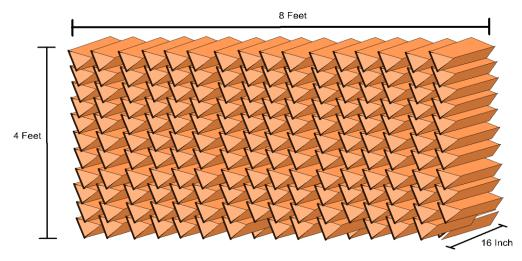
21355 TELEGRAPH ROAD SOUTHFIELD, MI 48033 P: 248-356-8660 www.mainslandscapesupply.com



FIREWOOD

WHAT IS A FACE CORD?

A Face Cord consists of 16" Logs that are stacked approx. 4ft High x 8ft Wide.



ALL MEASUREMENTS ARE APPROXIMATE & WILL VARY DEPENDING ON THE LOG SPLITS

Picture	Product	Description	1/8 FC	1/4 FC	1/2 FC	Face Cord
	FIREWOOD	Our Firewood is a mixture of hardwoods that is seasoned for 1 year. All logs are cut to approximately 16" lengths.	944.00	\$69.00	\$119.00	\$189.00
			2ft x 2ft	4ft x 2ft	4ft x 4ft	4ft x 8ft





DUMP DELIVERY AVAILABLE 1 CORD MINIMUM...NO STACKING

4/1/2025

21355 TELEGRAPH ROAD SOUTHFIELD, MI 48033 P: 248-356-8660 www.mainslandscapesupply.com



MOON VALLEY FURNITURE

25% OFF ALL MOON VALLEY FURNITURE!!

	Number	Outdoor Furniture Description	Dimensions & Weight	MSRP	SALE PRICE
	M-1000	56" Round Table (w/ attached)	88"L, 88"W, 30"H / 207 lbs.	\$1,979	\$1,484
S	M-600	6' Picnic Table	72"L, 55"W, 31"H / 129 lbs.	\$1,119	\$839
TABLES	M-700	7' Picnic Table	84"L, 55"W, 31"H / 158 lbs.	\$1,189	\$892
TA	M-800	8' Picnic Table	96"L, 55"W, 31"H / 170 lbs.	\$1,259	\$944
	M-1800	25" End Table	28"L, 18"W, 19"H / 23 lbs.	\$259	\$194
	M-1500	Lawn Chair	28"L, 31"W, 40"H / 36 lbs.	\$369	\$277
CHAIRS	M-1700	Lawn Chair Rocker	28"L, 36"W, 40"H / 40 lbs.	\$359	\$269
ΉA	M-1600	Settee	52"L, 28"W, 43"H / 43 lbs.	\$619	\$464
0	M-1400	Tete-a-Tete	66"L, 25"W, 40"H / 75 lbs.	\$649	\$487
П	M-100	5' Lawn Swing	89"L, 76"W, 69"H / 150 lbs.	\$959	\$719
SS	M-101	5' Swing (seat only)	64"L, 26"W, 48"H / 64 lbs.	\$529	\$397
SWINGS	M-102	5' Swing (frame only)	94"L, 74"W, 70"H / 48 lbs.	\$529	\$397
SN	M-120	Tete-a-Tete Swing	89"L, 76"W, 69"H / 148 lbs.	\$989	\$742
	M-200	Double Glider	96"L, 96"W, 78"H / 307 lbs.	\$1,999	\$1,499
S	M-103	5' Swing Canopy (w/hrdwr)		\$419	\$314
SWING CANOPIES	SP-22	5' Swing Canopy Only	80"L, 50"W, 12"H / 16 lbs.	\$369	\$277
AN	M-123	Tete-a-Tete Swing Canopy (w/hrdwr)	04" 50" 45" 1/47 15	\$479	\$359
ပိုင်	TT-25	Tete-a-Tete Swing Canopy Only	84"L, 50"W, 15"H / 17 lbs.	\$409	\$307
Ĭ	M-201	Glider Canopy (w/hrdwr)	00" 64" 45" / 20 5	\$629	\$472
S.	GP-18	Glider Canony Only	88"L, 64"W, 15"H / 20 lbs.	\$550	\$110



Picnic Table

GP-18



56" Round Table



\$419

\$559

Settee



Lawn Swing



Lawn Chair



Tete-a-Tete



Glider Canopy Only

Tete-a-Tete Swing (w/Cnpy)



Double Glider (w/Cnpy)

Prices subject to change without notice



MATERIAL DISPOSAL



(SOUTHFIELD LOCATION ONLY)

CUSTOMERS MAY DUMP THE FOLLOWING ITEMS

IN OUR FILL-DIRT PILE

\$25/YARD

CLEAN FILL DIRT
LEAVES
WOODCHIPS

SMALL ORGANIC MATERIALS
GRASS CLIPPINGS
GRAVEL

ALL DUMPING CUSTOMERS MUST SCALE IN AND OUT...THERE IS A \$20 MINIMUM FOR ALL DUMPS...ALL DUMPS ARE SUBJECT TO INSPECTION...IT IS THE CUSTOMER'S RESPONSIBILITY TO SORT AND UNLOAD WASTE

CUSTOMERS MAY DUMP THE FOLLOWING ITEMS

IN OUR DUMPSTER

\$70/YARD

DEMOLITION MATERIALS
LARGE ROCKS & STONE
LOGS, STUMPS & STICKS
SOD & BRUSH & STRAW

PALLETS

TRASH, PLASTIC & DEBRIS
DIRT MIXED WITH DEBRIS
BRICK & BLOCK REMNANTS
SCRAP METAL
PLASTIC

ALL DUMPING CUSTOMERS MUST SCALE IN AND OUT...THERE IS A \$50 MINIMUM FOR ALL DUMPS...ALL DUMPS ARE SUBJECT TO INSPECTION...IT IS THE CUSTOMER'S RESPONSIBILITY TO SORT AND UNLOAD WASTE

THE FOLLOWNG ITEM WILL NOT BE ACCEPTED!!

CONCRETE CHUNKS
TIRES
CHEMICALS

ASPHALT CHUNKS
PAINT

OILS & SOLVENTS

Prices subject to change without notice

TERMS.

^{**1} YARD MINIMUM CHARGE ON ALL DUMPED MATERIALS

^{**}NO CHECKS...CASH OR CREDIT CARD ONLY

^{**}MAIN'S RESERVES THE RIGHT TO REFUSE ANY LOADS

MAIN'S LANDSCAPE SUPPLY

PAVER ACCESSORIES

LANDSCAFE SUFFEI					4.0-11	F Caller
Picture	Product	Description			1 Gallon	5 Gallon
SYW. LG Paver Seal	BRICK PAVER SEALER	Water-Based sealer for CONCRETE PAVERS that eni- color of brick, protects against stains, and protects pa- chipping & crumbling. Please read instructions before	avers from	Low- Gloss	\$54.99	\$165.99
Paver Seal	Water Based	Available Sizes		High- Gloss	\$62.99	\$214.99
	(SRW)	Oil-Based sealer for CONCRETE PAVERS & NATURA	AL STONE	Low		
STW.	BRICK & STONE SEALER	that enhances the color of brick, protects against ste protects pavers from chipping & crumbling. Pleas instructions before applying.	ains, and	Low- Gloss Xtreme	\$65.99	\$295.99
Permana	Oil Based	Available Sizes1 Gallon & 5	5 Gallon	High- Gloss	\$84.99	\$334.99
	(SRW)	Coverage per Gallon200 sqft		Xtreme	ΨO 1 .33	ψυυτ.υυ
	PAVER WASH CLEANER	General-purpose paver wash. It is a MUST-USE prod for sealing. This multi-purpose wash can tackle polyha ground-in dirt			1 Gallon	Case (4)
PW Parent Clean	All-Purpose Cleaner	Available Sizes1 Gallon4	per Case	!	\$28.99	\$107.99
	(SRW)	Coverage per Gallon200 sqft			-	
	-	Xylene is used strip previous layers of sealant f	rom almos	st all hard	1 Gallon	Case (4)
SRW4	XYLENE SOLVENT	surfaces. Please read instructions befo	re applyin	g.		
SOLVENT	Aggressive Cleaner	Available Sizes1 Gallon4	per Case	:	\$49.99	\$183.99
	(SRW)	Coverage per Gallon200 sqft				
	CONSTRUCTION			Size	Each	Case (12)
E ab.	ADHESIVE	Use this construction adhesive to lock brick and block HORIZONTAL applications. This product has amazin		10 Oz	\$6.99	\$79.69
	Superior Strength (SRW)	is weather-proof, & sets quickly.		28 Oz	\$11.99	\$136.69
4/	CONSTRUCTION	Use this construction adhesive to lock brick and block tog VERTICAL applications. It has the fastest setup time o		Size	Each	Case (12)
CA Section 2	ADHESIVE			10 Oz	\$9.79	\$111.61
N. A. Barre	Rapid Set (SRW)	market5 SECONDS!! This product has amazing st weather-proof, & sets quickly.	trength, is	28 Oz	\$17.79	\$202.81
		10NESAND polymeric sand is a specially formulated, high-performance mix of calibrated	Col	lors	Bag	Pallet (63)
10NESAND	ONE-SAND	sands, polymers, and binding agents designed to fill and firmly bind paver joints. 1OneSand's superior	Canvas	s Beige	\$37.99	\$2,273.70
20200 30200	Polysand, Heavy	performance and durability is ideal for all newly installed pavers or slabs, as well as paver joint	Granit	e Grey	\$37.99	\$2,273.70
Prince Christier & Asser Prince Prince Christier Ball & Palente Prince Christier Ball & Ball & Palente Do Prince Christier Ball & Ball		replacement on existing walkways, patios or even	Absolut	te Black	\$50.99	\$3,051.75
	(OAKS50#)	sloped driveways. 1OneSand remains stable and just flexible enough, maintaining its durability and	Urban	White	\$50.99	\$3,051.75
			Col	lors	Bag	Pallet (56)
G2 ****	G2 POLYBIND	G2 POLYBIND COMPLETE polymeric sand is	Nevac	da Tan	\$37.99	\$2,021.07
POLYBIND	COMPLETE SAND	sprcially formulated for joints up to 4" in traditional applications and 2" in overlay applications. It is	Oxfor	d Gray	\$41.99	\$2,233.87
ELL.	Polysand	"Rain Safe" in 15 minutes, is low/no dust & haze free.	Jet E	Black	\$46.99	\$2,499.87
	(Alliance50#)	Ivory W		White	\$51.99	\$2,765.87
BLACKTOD PATCH	•				Bag	Pallet (63 Bag)
MANUAL PROPERTY OF THE PROPERT	ASPHALT PATCH Heavy-Commercial	Commercial GradeNo heating or mixing requiredUsed to repair potholes		\$28.99	\$1,735.05	
	(Quikrete50#)	CALILY CLIN				



CAULK GUN Standard...\$7.99 each

Large...\$14.99 each




SLIT FOAM ROLLER \$15.99 each

21355 TELEGRAPH ROAD SOUTHFIELD, MI 48033 P: 248-356-8660 www.mainslandscapesupply.com



BEACON HILL SMOOTH (60mm)



STOCKED COLORS











Birch

Fossil

Granite

Opal

Dark Charcoal (Small Rect Only)

SPECIAL ORDER COLORS







4/1/2025

Product	Sizes	Packaging	Layer	Full Pallets	5+ Pallets	
	Lrg Rect	SqFt/Pallet105 sqft (18 Lrg, 27 Sq, 27 Sml)				
	15" x 22.5" Square 15" x 15" Small Rect	SqFt/Layer11.66 sqft (2 Lrg, 3 Sq, 3 Sml)	\$95.33 per Layer	\$814.75	\$775.95 per Pallet	
		Layers/Pallet 9 Layers per pallet		per Pallet		
	7.5" x 15"	Pallet Weight2879 Pounds	\$8.15 /SqFt	\$7.76 /SqFt	\$7.39 /SqFt	
		SqFt/Pallet105 sqft (135 Sml Rect)				
	Small Rect 7.5" x 15" (Charcoal Only)	SqFt/Layer11.66 sqft (15 Sml)	\$95.33 per Layer	\$814.75	\$775.95 per Pallet	
		Layers/Pallet 9 Layers per pallet		per Pallet		
		Pallet Weight2879 Pounds	\$8.15 /SqFt	\$7.76 /Sq⊢t	\$7.39 /SqFt	
		SqFt/Pallet81.6 sqft (14 Rect)				
	XL Rectangle 37.5" x 22.5"	SqFt/Layer11.66 sqft (2 Rect)	N/A	\$684.58	\$651.98	
		Layers/Pallet7 Layers per pallet	per Layer	per Pallet	per Pallet	
60mm Thick	Special Order	Pallet Weight2239 Pounds	\$8.81 /SqFt	\$8.39 /SqFt	\$7.99 /SqFt	

21355 TELEGRAPH ROAD SOUTHFIELD, MI 48033 P: 248-356-8660 www.mainslandscapesupply.com

^{**}Special order colors: Full pallets only, delivery only, pre-paid only, allow 3-5 business days

^{**}No returns



BRISTOL VALLEY (60mm)



STOCKED COLORS



Fossil



Steel Mountain

SPECIAL ORDER COLORS





Product	Sizes	Packaging	Layer	Full Pallets	5+ Pallets
	Lrg Rect 15" x 22.5"	SqFt/Pallet117 sqft (20 Lrg, 30 Sq, 30 Sml)			
	Square 15" x 15"	SqFt/Layer11.7 sqft (2 Lrg, 3 Sq, 3 Sml)	\$127.57 per Layer	\$1,214.99 per Pallet	\$1,157.13 per Pallet
	Small Rect 7.5" x 15"	Layers/Pallet 10 Layers per pallet	por Edyor	por r unot	porranot
60mm Thick		Pallet Weight 3241 Pounds	\$10.90 /SqFt	\$10.38 /SqFt	\$9.89 /SqFt

21355 TELEGRAPH ROAD SOUTHFIELD, MI 48033 P: 248-356-8660 www.mainslandscapesupply.com

1-888-89-MAINS

**Special order colors: Full pallets only, delivery only, pre-paid only, allow 3-5 business days

^{**}No returns



BRUSSELS PAVERS (70mm)



STOCKED COLORS







Coffee Creek



Limestone



Charcoal (4x6 Only)

SPECIAL ORDER COLORS







4/1/2025

Product	Sizes	Packaging	Layer	Full Pallets	5+ Pallets	
		SqFt/Pallet100 sqft (504 Bricks)		0004.05	40=0	
	Half Stone	SqFt/Layer12.5 sqft (63 Bricks)	\$90.82	\$691.95	\$659.00	
2	4.13" x 6.88"	Layers/Pallet 8 Layers per pallet	per Layer	per Pallet	per Pallet	
		Pallet Weight3195 Pounds	\$7.27 /SqFt	\$6.92 /SqFt	\$6.59 /SqFt	
	Stndrd Stone	SqFt/Pallet96 sqft (240 Bricks)				
	6.88" x 8.25"	SqFt/Layer12 sqft (30 Bricks)	\$87.19	\$664.27	\$632.64	
	0.88 X 8.25	Layers/Pallet 8 Layers per pallet	per Layer	per Pallet	per Pallet	
		Pallet Weight 3072 Pounds	\$7.27 /SqFt	\$6.92 /SqFt	\$6.59 /SqFt	
	XL Stone	SqFt/Pallet96 sqft (120 Bricks)				
	8.25" x 13.75"	SqFt/Layer9.6 sqft (12 Bricks)	\$69.75	\$664.27	\$632.64	
	0.20 X 13.75	Layers/Pallet 10 Layers per pallet	per Layer	per Pallet	per Pallet	
70mm Thick		Pallet Weight3072 Pounds	\$7.27 /SqFt	\$6.92 /SqFt	\$6.59 /SqFt	

21355 TELEGRAPH ROAD SOUTHFIELD, MI 48033
P: 248-356-8660
www.mainslandscapesupply.com

Special order colors: Full pallets only, delivery only, pre-paid only, allow 3-5 business days No returns

Prices subject to change without notice

**No returns

*Straps/Layers & Fulls Pallets only

**Measurements are approximate, not actual



COPTHORNE PAVERS (60mm)



STOCKED COLORS



Burgundy Red



Arctic Grey



Burnt Clay



Steel Blue



Old Oak





Product	Sizes	Packaging	Layer	Full Pallets	5+ Pallets
		SqFt/Pallet89.2 sqft (600 Bricks)			
1 100	Standard	SqFt/Layer11.15 sqft (75 Bricks)	\$162.14	\$1,235.38	\$1,176.55
	2.63" x 8.88"	Layers/Pallet 8 Layers per pallet	per Layer	per Pallet	per Pallet
60mm Thick		Pallet Weight2349 Pounds	\$14.54 /SqFt	\$13.85 /SqFt	\$13.19 /SqFt

21355 TELEGRAPH ROAD

SOUTHFIELD, MI 48033
P: 248-356-8660
www.mainslandscapesupply.com
"Special order colors: Full pallets only, delivery only, pre-paid only, allow 3-5 business days



HOLLAND PREMIER PAVERS (60mm)



STOCKED COLORS







Dark Charcoal

SPECIAL ORDER COLORS







Charleston



AS LOW AS
\$6.39

Product	Sizes	Packaging	Layer	Full Pallet	S	5+ Pall	ets
		SqFt/Pallet106.2 sqft (488 Bricks)		\$740.55		*070	00
	Standard	SqFt/Layer11.8 sqft (54 Bricks)	\$83.13 per Layer	T		\$678.62 per Pallet	
	4" x 8"	Layers/Pallet 9 Layers per pallet	\$7.04 /SaFt	\$6.71	/SaFt	\$6.39	/SqFt
60mm Thick		Pallet Weight2914 Pounds	φ1.04 /3q11	Add \$1.00/sqft fo	- ,	,	75q1 t

21355 TELEGRAPH ROAD SOUTHFIELD, MI 48033 P: 248-356-8660 www.mainslandscapesupply.com



TREO SMOOTH (60mm)



STOCKED COLORS







Fossil

Granite

Tuscany



Product	Sizes	Packaging	Layer	Full Pallets	5+ Pallets
	Lrg Rect	SqFt/Pallet105.2 sqft (54 Lrg, 63 Sq, 72 Sml)			
	8.88" x 13.38"	SqFt/Layer11.7 sqft (6 Lrg, 7 Sq, 8 Sml)	#05.22	\$816.30	\$777.43
	Square 8.88" x 8.88"		\$95.33 per Layer	per Pallet	per Pallet
	Small Rect	Layers/Pallet 9 Layers per pallet			
	4.5" x 8.88"				
00 71:1		Pallet Weight2886 Pounds			
60mm Thick			\$8.15 /SqFt	\$7.76 /SqFt	\$7.39 /SqFt

21355 TELEGRAPH ROAD SOUTHFIELD, MI 48033 P: 248-356-8660 www.mainslandscapesupply.com

1-888-89-MAINS

**Special order colors: Full pallets only, delivery only, pre-paid only, allow 3-5 business days

**No returns Prices subject to change without notice

**Straps/Layers & Fulls Pallets only

**Measurements are approximate, not actual


UNILOCK PAVERS...FACTORY DIRECT MICHIGAN (pg 1)

ARTLINE RNDM SMOOTH (7cm)



\$8.19 /sqft 7-Piece 93.25 SqFt/Pallet

BEACON HILL RNDM FLGSTNE (6cm)



\$7.79 /sqft 3-Piece 105 SqFt/Pallet

BEACON HILL RNDM SMOOTH (8cm)



\$10.29 /sqft 3-Piece 74 SqFt/Pallet

COURTSTONE (6cm)



ECO-PRIORA PREMIER (8cm)



ECO-PRIORA STANDARD (8cm)







THESE PAVERS ARE AVAILABLE FOR DELIVERY ONLY. THEY MUST BE PRE-PAID, ARE NON-REFUNDABLE, COME IN FULL-PALLETS ONLY, AND ARE GENERALLY DELIVERED IN 2-4 BUSINESS DAYS.

21355 TELEGRAPH ROAD SOUTHFIELD, MI 48033 P: 248-356-8660 ww.mainslandscapesupply.co

UNILOCK PAVERS...FACTORY DIRECT MICHIGAN (pg 2)

HEX (7cm) \$8.19 /saft 1-Piece 74 SqFt/Pallet















21355 TELEGRAPH ROAD SOUTHFIELD, MI 48033 P: 248-356-8660 ww.mainslandscapesupply.co

UNILOCK PAVERS...FACTORY DIRECT MICHIGAN (pg 3)

THORNBURY (7cm) \$8.19 /sqft 3-Piece 89 SqFt/Pallet















SOUTHFIELD, MI 48033 P: 248-356-8660 ww.mainslandscapesupply.co



BRUSSELS DIMENSIONAL WALL

















Coffee Creek



Sandstone



Charcoal

SPECIAL ORDER COLORS



Mahogany Ash

Product	Size	Packaging	Each	Full Pall	et	5+ Pal	let
400		Units/ Pallet 96 pieces per pallet	4 - 4 -			• • •	
Control of the last of the las	4" x 12" x 8"	Weight/ PieceApprox 32 pounds each	\$7.29	\$6.93	3	\$6.5	8
电子	Nominal	Pallet Weight3020 Pounds	per piece	per piece	Э	per pie	ce
100		Exposed Face AreaModular (Varies)		\$664.85	/pallet	\$631.61	/pallet

Prices subject to change without notice
21355 TELEGRAPH ROAD
SOUTHFIELD, MI 48033
P: 248-356-8660
www.mainslandscapesupply.com

4/1/2025



PISA SMOOTH XL



STOCKED COLORS







Fieldstone Granite Charcoal

Product	Size	Packaging	Each	Full Pallet	5+ Pallets
	AL Tapered	Units/ Pallet	\$11.79 per piece	\$11.20 per piece	\$10.64 per piece
	90 Comer	Units/ Pallet	\$9.49 per piece	\$358.42 /pallet \$9.02 per piece \$432.74 /pallet	\$8.56 per piece \$411.11 /pallet
	Coping	Units/ Pallet	\$9.39 per piece	\$8.92 per piece \$428.18 /pallet	\$8.47 per piece \$406.77 /pallet

21355 TELEGRAPH ROAD SOUTHFIELD, MI 48033 P: 248-356-8660

**Special order colors: Full pallets only, delivery only, pre-paid only, allow 3-5 business days

**No returns Prices subject to change without notice



PISA WALL



SPECIAL ORDER COLORS









Granite

Charcoal

Beechwood

Sandstone

Product	Size	Packaging	Each	Full Pallet	5+ Pallets
		Units/ Pallet 60 pieces/pallet (30 Pairs)			
The state of the s	Tapered Unit	Weight/ PieceApprox 43 pounds each	\$7.49	\$7.12	\$6.76
		Pallet Weight2580 Pounds	per piece	per piece	per piece
	11.88"D	Exposed Face Area1/3 Sq Face Ft		\$426.93 /pallet	\$405.58 /pallet
		Units/ Pallet12 pairs (12 Lft / 12 Rgt)			
A CONTRACTOR OF THE PARTY OF TH	90* Corner	Weight/ PieceApprox 55 pounds each	\$26.49	\$25.17	\$23.91
		Pallet Weight1320 Pounds	per pair	per pair	per pair
	x 7.88"D	Exposed Face AreaVaries		\$301.99 /pallet	\$286.89 /pallet
		Units/ Pallet84 pieces per pallet			
D. Market	1ft Coping	Weight/ PieceApprox 32 pounds each	\$6.39	\$6.07	\$5.77
		Pallet Weight2750 Pounds	per piece	per piece	per piece
	11.88"D	Exposed Face Area1 Linear Ft		\$509.92 /pallet	\$484.43 /pallet
			-		4/1/2025

21355 TELEGRAPH ROAD SOUTHFIELD, MI 48033 P: 248-356-8660 www.mainslandscapesupply.com

^{**}Special order colors: Full pallets only, delivery only, pre-paid only, allow 3-5 business days
**No returns Prices subject to change without notice

UNILOCK WALLS...FACTORY DIRECT MICHIGAN (pg 1)

BRUSSELS FULLNOSE



\$7.69 **/each** 6x12x3: 192 Pieces/Pallet

LEDGESTONE COPING (7cm)



LINEO DIMENSIONAL WALL





ESTATE WALL



\$9.99 /each Coping \$15.49 /each 40 Pieces/Pallet Corner

LEDGESTONE PILLAR CAP (24X24)



RIVERCREST WALL





FACTORY DIRECT... **ALLOW 2-4 DAYS**

THESE PAVERS ARE AVAILABLE FOR DELIVERY ONLY. THEY MUST BE PRE-PAID, ARE NON-REFUNDABLE, COME IN FULL-PALLETS ONLY, AND ARE GENERALLY DELIVERED IN 2-4 BUSINESS DAYS.

21355 TELEGRAPH ROAD SOUTHFIELD, MI 48033 P: 248-356-8660 ww.mainslandscapesupply.co



UNILOCK WALLS...FACTORY DIRECT MICHIGAN (pg 2)

SIENA EDGE CORNER & COPING



\$64.99 /each Pieces/Pallet

U-CARA 3" PANELS



FcFt/Pallet \$1.99 /each Pieces/Pallet

U-CARA HALF CORNER PANELS





SIENA STONE SMOOTH



\$69.99 \$139.99 \$69.99

/each /pair /each

Coping Corner Wall 375

Pieces/Pallet Pairs/Pallet Pieces/Pallet

U-CARA BACKERS



U-CARA STANDARD PANELS



PAVERS & WALLS

FACTORY DIRECT... **ALLOW 2-4 DAYS**

THESE PAVERS ARE AVAILABLE FOR DELIVERY ONLY. THEY MUST BE PRE-PAID, ARE NON-REFUNDABLE, COME IN FULL-PALLETS ONLY, AND ARE GENERALLY DELIVERED IN 2-4 BUSINESS DAYS.

21355 TELEGRAPH ROAD SOUTHFIELD, MI 48033 P: 248-356-8660 ww.mainslandscapesupply.co



CLASSIC PAVERS (60mm)



STOCKED COLORS



Champagne



Chestnut



Marble Grey





Add 50-cents for Premiere Colors

Product	Sizes	Packaging	Layer	Full Pallets	5+ Pallets
		SqFt/Pallet106 sqft (477 Full18 Halves)			
	Standard	SqFt/Layer11.8 sqft (54 Bricks)	\$67.52	\$577.65	\$550.14
	4" x 8"	Layers/Pallet 9 Layers per pallet	per Layer	per Pallet	per Pallet
60mm Thick		Pallet Weight 2900 Pounds	\$5.72 /SqFt	\$5.45 /SqFt	\$5.19 /SqFt

21355 TELEGRAPH ROAD SOUTHFIELD, MI 48033 P: 248-356-8660

1-888-89-MAINS

www.mainslandscapesupply.com
"Special order colors: Full pallets only, delivery only, pre-paid only, allow 3-5 business days

**No returns

Prices subject to change without notice

**Straps/Layers & Fulls Pallets only



COLONNADE PAVERS (60mm)



STOCKED COLORS









Greyfield

Sandalwood

Timberwood

Onyx (6x9 Only)

SPECIAL ORDER COLORS







Product	Sizes	Packaging	Layer	Full Pallets	5+ Pallets
	Square 6" x 6" Small Rect	SqFt/Pallet104 sqft (360 Sq, 144 Sml) SqFt/Layer11.56 sqft (40 Sq, 16 Sml) Layers/Pallet 9 Layers per pallet	\$67.42 per Layer	\$577.67 per Pallet	\$550.16 per Pallet
	3" x 6" Lrg Rect 6" x 9"	Pallet Weight2925 Pounds SqFt/Pallet105 sqft (288 Bricks) SqFt/Layer11.67 sqft (32 Bricks) Layers/Pallet9 Layers per pallet Pallet Weight2826 Pounds	\$5.83 /SqFt \$68.06 per Layer \$5.83 /SqFt	\$5.55 /SqFt \$583.22 per Pallet \$5.55 /SqFt	\$5.29 /SqFt \$555.45 per Pallet \$5.29 /SqFt
	Jumbo Sq 9" x 9" (Special Order)	SqFt/Pallet98 sqft (180 Bricks) SqFt/Layer10.9 sqft (20 Bricks) Layers/Pallet9 Layers per pallet Pallet Weight2750 Pounds	NA	\$544.34 per Pallet \$5.55 /SqFt	\$518.42 per Pallet \$5.29 /SqFt
60mm Thick	Jumbo Rect 9" x 12" (Special Order)	SqFt/Pallet104 sqft (144 Bricks) SqFt/Layer11.56 sqft (16 Bricks) Layers/Pallet 9 Layers per pallet Pallet Weight2936 Pounds	NA	\$577.67 per Pallet \$5.55 /SaFt	\$550.16 per Pallet \$5.29 /SaFt

21355 TELEGRAPH ROAD SOUTHFIELD, MI 48033 P: 248-356-8660 www.mainslandscapesupply.com

Special order colors: Full pallets only, delivery only, pre-paid only, allow 3-5 business days

**No returns Prices subject to change without notice

MAIN'S

NUEVA SLAB (60mm)













Champagne

Marble Grey

Milano

Onyx 5 & 12x24 Only)

(8x16 Only)

SPECIAL ORDER COLORS (8x16 & 12x24 Only)





				- ASTILL	
Product	Sizes	Packaging	Layer	Full Pallets	5+ Pallets
	Lrg Rect	SqFt/Pallet103.4 sqft (16 Lrg, 24 Sq, 24 Sml)			
	16" x 24" Square	SqFt/Layer12.9 sqft (2 Lrg, 3 Sq, 3 Sml)	\$93.72	\$715.48	\$681.41
	16" x 16" Small Rect	Layers/Pallet 8 Layers per pallet	per Layer	per Pallet	per Pallet
	8" x 16"	Pallet Weight2940 Pounds	\$7.27 /SqFt	\$6.92 /SqFt	\$6.59 /SqFt
		SqFt/Pallet103.4 sqft (120 Sml Rect)			
	Small Rect 8" x 16"	SqFt/Layer12.9 sqft (15 Sml)	\$93.72	\$715.48	\$681.41
		Layers/Pallet 8 Layers per pallet	per Layer	per Pallet	per Pallet
		Pallet Weight2912 Pounds	\$7.27 /SqFt	\$6.92 /SqFt	\$6.59 /SqFt
		SqFt/Pallet104.6 sqft (54 Rect)			
	Rectangle	SqFt/Layer11.6 sqft (6 Rect)	\$84.28	\$723.78	\$689.31
	72 X27	Layers/Pallet 9 Layers per pallet	per Layer	per Pallet	per Pallet
60mm Thick		Pallet Weight3017 Pounds	\$7.27 /SaFt	\$6.92 /SaFt	\$6.59 /SaFt

21355 TELEGRAPH ROAD SOUTHFIELD, MI 48033 P: 248-356-8660 www.mainslandscapesupply.com

1-888-89-MAINS

**Special order colors: Full pallets only, delivery only, pre-paid only, allow 3-5 business days

**No returns Prices subject to change without notice



RIALTO SLAB (60mm)



STOCKED COLORS











Marble Grey

Milano

Onyx (8x16 Only)

Chestnut (8x16 Only)

SPECIAL ORDER COLORS







Product	Sizes	Packaging	Layer	Full Pallets	5+ Pallets
	Lrg Rect	SqFt/Pallet103.4 sqft (16 Lrg, 24 Sq, 24 Sml)			
	16" x 24" Square	SqFt/Layer12.9 sqft (2 Lrg, 3 Sq, 3 Sml)	\$93.72	\$715.48	\$681.41
	16" x 16" Small Rect	Layers/Pallet 8 Layers per pallet	per Layer	per Pallet	per Pallet
	8" x 16"	Pallet Weight2940 Pounds	\$7.27 /SqFt	\$6.92 /SqFt	\$6.59 /SqFt
		SqFt/Pallet103.4 sqft (120 Sml Rect)			
	Small Rect 8" x 16"	SqFt/Layer12.9 sqft (15 Sml)	\$93.72	\$715.48	\$681.41
		Layers/Pallet 8 Layers per pallet	per Layer	per Pallet	per Pallet
		Pallet Weight2912 Pounds	\$7.27 /SqFt	\$6.92 /Sq⊢t	\$6.59 /Sq⊢t
		SqFt/Pallet103.4 sqft (40 Pieces)			
	Rectangle 16" x 24"	SqFt/Layer12.9 sqft (5 Pieces)	\$93.72	\$715.48	\$681.41
		Layers/Pallet 8 Layers per pallet	per Layer	per Pallet	per Pallet
60mm Thick		Pallet Weight2952 Pounds	\$7.27 /SqFt	\$6.92 /Sq⊢t	\$6.59 /SqFt

21355 TELEGRAPH ROAD SOUTHFIELD, MI 48033

P: 248-356-8660
www.mainslandscapesupply.com

"Special order colors: Full pallets only, delivery only, pre-paid only, allow 3-5 business days

**No returns

Prices subject to change without notice

'Straps/Layers & Fulls Pallets only

MAIN'S

LAREDO TUMBLED WALL









STOCKED COLORS









Chartan

Greystone

Sandalwood

Onyx

SPECIAL ORDER COLORS



Champagne

Product	Size	Packaging	Each	Full Pallet	5+ Pallet
	4" x 8" x 12" Nominal	Units/ Pallet	\$5.19 per piece	\$4.93 per piece	\$4.68 per piece
Standard		Exposed Face AreaModular (Varies)		\$493.05 /pallet	\$468.40 /pallet
Tapered	4"x8"x6" or 8" Nominal	Units/ Pallet	\$4.09 per piece	\$3.89 per piece \$582.83 /pallet	\$3.69 per piece \$553.68 /pallet

Prices subject to change without notice

4/1/2025

21355 TELEGRAPH ROAD
SOUTHFIELD, MI 48033
P: 248-356-8660
www.mainslandscapesupply.com



LAREDO SMOOTH WALL

STOCKED IN SOUTHFIELD





STOCKED COLORS



Champagne



Marble Grey




Onyx

Product	Size	Packaging	Each	Full Pallet	5+ Pallet
	4" x 12" x 8"	Units/ Pallet	\$5.19 per piece	\$4.93 per piece	\$4.68 per piece
	NOMMA	Exposed Face AreaModular (Varies)	per piece	\$414.16 /pall	



ORTANA WALL



STOCKED COLORS



Champagne



Marble Grey



Sandalwood

SPECIAL ORDER COLORS



Desert



Timberwood



Mountain



Onyx

Product	Size	Packaging	Each	Full Pallet	5+ Pallets
	Tapered Unit 8"Wx6"Tx12"D Special Order	Units/ Pallet	\$7.19 per piece	\$6.83 per piece \$409.83 /pallet	\$6.49 \$389.34 /pallet
	Standard Unit 8"Wx6"Tx12"D	Units/ Pallet	\$7.19 per piece	\$6.83 per piece \$409.83 /pallet	\$6.49 \$389.34 /pallet
	90* Corner 12"Wx6"Tx8"D	Units/ Pallet	\$19.99 per pair	\$18.99 per pair \$455.77 /pallet	\$18.04 \$432.98 /pallet
	2ft Coping 24"Wx3"Tx12"D Special Order	Units/ Pallet	\$12.69 per piece	\$12.06 per piece \$289.33 /pallet	\$11.96 \$286.93 /pallet
No. of the last of	1ft Coping 12"Wx3"Tx12"D	Units/ Pallet72 pieces per pallet Weight/ PieceApprox 35 pounds each Pallet Weight2520 Pounds Exposed Face Area1 Linear Ft	\$6.69 per piece	\$6.36 per piece \$457.60 /pallet	\$6.04 \$434.72 /pallet

21355 TELEGRAPH ROAD SOUTHFIELD, MI 48033 P: 248-356-8660 www.mainslandscapesupply.com

**Special order colors: Full pallets only, delivery only, pre-paid only, allow 3-5 business days
**No returns Prices subject to change without notice



NUEVA 150 WALL



STOCKED COLORS







Champagne

Marble Grey

Onyx (Coping Only)

SPECIAL ORDER COLORS





Product	Size	Pacl	kaging	Full Pallet	5+ Pallets
16" Unit 20" Unit 20" End Unit	19.7"Wx5.91"Tx11.8"D	Layer Packaging SqFt per Layer6.5 SqFt Linear Ft per Layer13.1 LinFt Pieces per Layer2 of Each Size Weight per Layer700 Pounds Layers per Pallet4 Layers	Pallet Packaging SqFt per Pallet 26 SqFt Linear Ft per Pallet 52.5 LinFt Pieces per Pallet 8 of Each Size Weight per Pallet 2832 Pounds	\$18.19 per SqFt \$472.94 /pallet	\$17.28 per SqFt <i>\$449.29</i> /pallet
24" Unit	100 Pounds	Lavor Packaging	Pollot Pookoging	Fook	Ottv
Coping Unit Coping End	23 6"\Wx3"Tx13 4"D	Layer Packaging SqFt per Layer1.5 SqFt Linear Ft per Layer5.9 LinFt Pieces per Layer2 Unit / 1 End Weight per Layer234 Pounds Layers per Pallet8 Layers	Pallet Packaging SqFt per Pallet 12 SqFt Linear Ft per Pallet47.2 LinFt Pieces per Pallet 16 Unit / 8 End Weight per Pallet 1872 Pounds	\$11.89 Each \$285.36 /pallet	\$11.30 Each \$271.09 /pallet

21355 TELEGRAPH ROAD
SOUTHFIELD, MI 48033
P: 248-356-8660
www.mainslandscapesupply.com
**Special order colors: Full pallets only, delivery only, pre-paid only, allow 3-5 business days



NUEVA 75 WALL



SPECIAL ORDER COLORS







Champagne

Marble Grey

Onyx (Coping Only)





Cloudburst Milano

Product	Size	Pack	aging	Full Pallet	5+ Pallets
16" Unit	15.75"Wx2.95"Tx11.8"D 36 Pounds				
20" Unit	19.7"Wx2.95"Tx11.8"D 42.5 Pounds	Layer Packaging SqFt per Layer3.25 SqFt Linear Ft per Layer 13 LinFt	Pallet Packaging SqFt per Pallet 19.5 SqFt Linear Ft per Pallet 78 LinFt	\$18.19	\$17.28
199	19.7"Wx2.95"Tx11.8"D	Pieces per Layer2 of Each Size	Pieces per Pallet12 of Each Size	per SqFt \$354.71 /pallet	per SqFt \$336.97 /pallet
20" End Unit	48.5 Pounds	Weight per Layer 700 Pounds Layers per Pallet6 Layers	Weight per Pallet 2589 Pounds		
	23.6"Wx2.95"Tx11.8"D				
24" Unit	50 Pounds				
	23.6"Wx3"Tx13.4"D	Layer Packaging SqFt per Layer1.5 SqFt Linear Ft per Layer 5.9 LinFt	Pallet Packaging SqFt per Pallet 12 SqFt Linear Ft per Pallet 47.2 LinFt	\$11.89	\$11.30
Coping Unit	78 Pounds	Pieces per Layer2 Unit / 1 End Weight per Layer 234 Pounds	Pieces per Pallet16 Unit / 8 End Weight per Pallet1872 Pounds	\$285.36 /pallet	\$271.09 /pallet
Coping End		Layers per Pallet8 Layers	5 , 10721 ounds		

21355 TELEGRAPH ROAD SOUTHFIELD, MI 48033 P: 248-356-8660 www.mainslandscapesupply.com

1-888-89-MAINS

**Special order colors: Full pallets only, delivery only, pre-paid only, allow 3-5 business days

^{**}Measurements are approximate, not actual



NUEVA STEPS & PILLARS





STEP & CORNER COLORS











Champagne

Milano

Marble Grey

Cloudburst

Onyx

PILLAR CAP COLORS





Dover Onyx

Product	Size	Packaging	Each
STEP		Units/ Pallet 4 pieces per pallet	
	42.25 LX3.91	Weight/ PieceApprox 360 pounds each	\$99.99
	Tx 15.75D Nominal	Pallet Weight1440 Pounds	
		Exposed Face AreaModular (Varies)	per piece
COLUMN		Units/ Pallet Packaged Individually	
CORNER	7.87"Lx11.81"	Weight/ Piece	\$12.99
	Tx 5.91D Nominal	Pallet Weight	•
		NotesMakes a 20"x20" Column	per piece
PILLAR CAP		Units/ Pallet12 pieces per pallet	
		Weight/ PieceApprox 260 pounds each	\$79.99
	24" x 24" x 3" Nominal	Pallet Weight3120 Pounds	<u>.</u>
		NotesNA	per piece

4/1/2025

Measurements are approximate, not actual

21355 TELEGRAPH ROAD SOUTHFIELD, MI 48033 P: 248-356-8660 www.mainslandscapesupply.com

1-888-89-MAINS


**Special order colors: Full pallets only, delivery only, pre-paid only, allow 3-5 business days

^{**}No returns



OAKS PAVERS & WALLS...FACTORY DIRECT...USA

NUEVA XL SLAB (60mm)




\$6.99 /sqft 24x36: 116.3 SqFt/Pallet

RIDGEFIELD SMOOTH (70mm)



93 SqFt/Pallet 3-Piece: /sqft \$5.99 104 SqFt/Pallet 8x12:

NUEVA 16x32 SLAB (60mm)



\$6.99 /sqft 103.7 SqFt/Pallet 16x32:

GARDENIA LINEAR WALL



32 Pieces/Pallet \$8.59 /each 64 Pieces/Pallet Corner





THESE PAVERS ARE AVAILABLE FOR DELIVERY ONLY. ALL SPECIAL ORDERS MUST BE PRE-PAID, ARE NON-REFUNDABLE, COME IN FULL-PALLETS ONLY, AND ARE GENERALLY DELIVERED IN 3-5 BUSINESS DAYS.

21355 TELEGRAPH ROAD SOUTHFIELD, MI 48033 P: 248-356-8660 ww.mainslandscapesupply.co

EVERGRASS ARTIFICIAL TURF







Anti-Microbial Lifetime Residential,

10 year Commerical



Drains Quickly



Looks Like Real Grass



Kid and Pet Friendly



Virtually No Maintenance

Evergrass Turf		Des	cription	Custom Cut	1 - 2 Rolls	3+ Rolls
EMERALD		through from mulitpl	ade shape lets light filter e angles for authentically appearance.	10' x 15' Min	•	.
	GREEN TURF	Blade Pile (Height):	40mm (1.57")	\$2.29	\$1.95	\$1.75
	76oz	Weight (Thickness):	76oz	Per SqFt	Per SqFt	Per SqFt
		Size of Roll:	15' x 100'		\$2,919.75 /Roll	\$2,627.78 /Roll
	SUMMER	combination of field gre	e of 280 inches per hour, een and olive green, coupled I shade variation.	10' x 15' Min	^ 4.05	^ 4
	GOLD TURF	Blade Pile (Height):	45mm (1.75")	\$2.29	\$1.95	\$1.75
	96oz	Weight (Thickness):	96oz	Per SqFt	Per SqFt	Per SqFt
		Size of Roll:	15' x 100'		\$2,919.75 /Roll	\$2,627.78 /Roll

DELIVERY ONLY...FULL-ROLLS...PLEASE ALLOW 2-4 BUSINESS DAYS



Emerald Green Turf 110oz...44mm (1.75") \$2.29/SqFt...1-2 Rolls

\$2.09/SqFt...3+ Rolls 1500 SqFt/Roll



Putting Green Turf

78oz...16mm (.63") \$2.29/SqFt...1-2 Rolls \$2.09/SqFt...3+ Rolls 1500 SqFt/Roll



Meadow Green Pet Turf

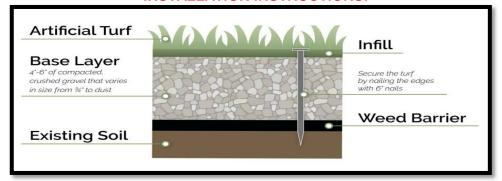
91oz...30mm (1.18") \$1.79/SqFt...1-2 Rolls \$1.59/SqFt...3+ Rolls 1500 SqFt/Roll



Viridian Turf

91oz...45mm (1.75") \$1.99/SqFt...1-2 Rolls \$1.79/SqFt...3+ Rolls 1500 SqFt/Roll

INSTALLATION INSTRUCTIONS:



DON'T FORGET YOUR ACCESSORIES!!



Green Wonderfill Sand \$35.99/Bag...\$32.99/5+ 50# Bags...56/Crate



6" Turf Tape \$74.99/Roll 6"x75'...6 Rolls/Case



6" Staples \$0.19 Each...\$79.99/Box 6"...1000/Box



6" Turf Nails \$119.99/Box 6"...50#/Box



Landscape Fabric Sizes & Prices Vary

4/1/2025

21355 TELEGRAPH ROAD SOUTHFIELD, MI 48033 P: 248-356-8660 www.mainslandscapesupply.com

MAIN'S LANDSCAPE SUPPLY

ARTERRA PORCELAIN PAVERS





WHAT MAKES PORCELAIN PAVERS BETTER?

















Low Maintenance

High Wear Rating

Freeze/Thaw Resistant

Slip Resistant

UV Resistant

Strong

g Stain Resistant

Limited Warranty

Porcelain Pavers	Description	Box (Pair)	Full Crate	3+ Crates
BETON ANTHRACITE PAVERS	Beton Anthracite Arterra Pavers feature d hues in a subtle, elegant pattern. Offered finish, these porcelain pavers are perfect both indoors and outdoors, and they are commercial and residential prope	with a matte for projects suitable for \$9.49	\$8.49 per SqFt	\$7.49 per SqFt
	Size 24" x 24 SqFt per Crate 224		\$1,901.76 /crate	\$1,677.76 /crate
QUARZO GRAY PAVERS	Quarzo Gray Arterra Pavers feature tons reminiscent of natural quartz. These pav beauty of natural-looking stone with the porcelain. Install these beautiful paver kitchens and baths, around the pool at kitchen, common areas when you want a flow of flooring from indoors to describe the common areas.	ers offer the benefits of as in busy ad outdoor a continuous	\$8.99 per SqFt	\$7.99 per SqFt
	Size 24" x 24 SqFt per Crate 256	" x 2cm SqFt \$79.92 /box	\$2,301.44 /crate	\$2,045.44 /crate
QUARTZ WHITE PAVER	Quartz White Arterra Pavers are a subt whites & greys. Available in 24"x24", th quartz-like appearance of these porcelain to the overall aesthetic, while a low shee finish provide a contemporary look. Thes perfect for indoor & outdoor use in res commercial spaces.	ne elegant pavers adds n and matte e pavers are \$11.99	\$10.99	\$9.99 per SqFt
	Size 24" x 24 SqFt per Crate 256	A05.00 #	\$2,813.44 /crate	\$2,557.44 /crate
PRAIA CARRARA PAVERS	Praia Carrara Arterra Pavers feature ar white marble look with subtle grey veining take on a timeless classic. Offered in a oversized format with an elegant matte durable and low-maintenance porcelai perfect for residential & light commerci including patios, walkways, floors &	for a modern an 24x24" finish, this n paver is all projects pools.	\$7 .	W .99 Sqft INCEII
	Size 24" x 24 SqFt per Crate 256	00.040.44.4.4	\$2,045.44	

DELIVERY ONLY...FULL-CRATES...PLEASE ALLOW 2-4 BUSINESS DAYS



Beton Blanco \$8.49/SqFt...Crate \$7.49/SqFt...3+ Crates 224 SqFt/Crate



Beton Grey \$8.49/SqFt...Crate \$7.49/SqFt...3+ Crates 224 SqFt/Crate



Fossil Snow \$10.99/SqFt...Crate \$9.99/SqFt...3+ Crates 240 SqFt/Crate



Tiera Ivory \$7.49/SqFt...Crate \$6.49/SqFt...3+ Crates 256 SqFt/Crate



True Bluestone \$10.29/SqFt...Crate \$9.29/SqFt...3+ Crates 240 SqFt/Crate



Bluestone \$10.29/SqFt...Crate \$9.29/SqFt...3+ Crates 240 SqFt/Crate

4/1/2025

21355 TELEGRAPH RUAD SOUTHFIELD, MI 48033 P: 248-356-8660 www.mainslandscapesupply.com



NATURAL STONE PAVERS



THESE NATURAL STONE PAVERS ARE SAW-CUT FOR A FORMAL APPEARANCE & HAVE A UNIFORM THICKNESS FOR EASY INSTALL.

DELIVERY ONLY...FULL-CRATES...PLEASE ALLOW 2-4 BUSINESS DAYS

Cut Natural Stone Pavers		Description		Full Crate	3+ Crates
	CARRIBEAN BLUE PAVERS	Carribean Blue Pavers feature an assortment of ocean-blue color tones with soften edges and corners. These pavers offer a classic, yet eye-catching look that is ideal for walkways, patios and pool areas.		\$11.99 per SqFt	\$10.99 per SqFt
		Size SqFt per Crate	Assorted Sizes2cm 120-180 SqFt	varies	varies
	MYSTIC BLACK PAVERS	DESCRIPTION COMING SOON		\$11.99 per SqFt	\$10.99 per SqFt
	TAVERS	Size SqFt per Crate	Assorted Sizes2cm 120-180 SqFt	varies	varies
	NOVA GRAY PAVERS		DESCRIPTION COMING SOON		\$11.99 per SqFt
	TAVERS	Size SqFt per Crate	Assorted Sizes2cm 120-180 SqFt	varies	varies
	TUSCANY BEIGE PAVERS	color with rich creams and being These pavers are available	avertine pavers are stunning in ges with dark browns and grays. e in a variety of sizes and are terior and exterior use.	\$11.99 per SqFt	\$10.99 per SqFt
	TAVERO	Size SqFt per Crate	10-Kit3cm 160 SqFt	\$1,918.40 /crate	\$1,758.40 /crate
	MAYRA WHITE PAVERS	DESCRIPTION COMING SOON		\$11.99 per SqFt	\$10.99 per SqFt
	TAVERO	Size SqFt per Crate	10-Kit3cm 160 SqFt	\$1,918.40 /crate	\$1,758.40 /crate
	SILVER TRAVERTINE PAVERS	with beige and grey tones throughout. These pavers are	a mixture of light and dark silver s with significant movement one of the most popular choices g materials.	\$13.99 per SqFt	\$12.99 per SqFt
		Size SqFt per Crate	10-Kit3cm 160 SqFt	\$2,238.40 /crate	\$2,078.40 /crate

GOT A SMALL JOB?? CHECKOUT OUR IN-STOCK DISCONTINUED COLORS:



Mountain Bluestone 10-Kit

was...\$13.99/SqFt **NOW...\$9.99/SqFt!!**160 SqFt/Crate



White Mist 10-Kit

was...\$13.99/SqFt **NOW...\$9.99/SqFt!!** 160 SqFt/Crate



Cosmic "Black" 16x24

was...\$13.99/SqFt **NOW...\$9.99/SqFt!!** 160 SqFt/Crate

21355 TELEGRAPH ROAD SOUTHFIELD, MI 48033 P: 248-356-8660 www.mainslandscapesupply.com



PIEDRA PEBBLES





THESE PEBBLES & FIREGLASS PRODUCTS ARE PERFECT FOR ENHANCING LANDSCAPES AND FOCAL POINTS.

Piedra Pebbles		Description	Per Bag	10+ Bags
	BLACK POLISHED	These black beach pebbles are polished for a shiny-black color and smooth texture.	\$33.99	\$31.99
1000	PEBBLES	Bag Details40#55/Pallet Weight per Pallet2200 Pounds	per Bag	per Bag
	.75"-1.25"	Coverage per Bag @ 2" NA		\$1,759.45 /crate
	RED POLISHED	These red beach pebbles are polished for a shiny-red color and smooth texture.	\$33.99	\$31.99
	PEBBLES	Bag Details40#55/Pallet	per Bag	per Bag
	1"-2"	Weight per Pallet2200 Pounds Coverage per Bag @ 2" NA		\$1,759.45 /crate
	· -			. ,
	MULTI-COLOR POLISHED	These multi-color beach pebbles are polished for a shiny color and smooth texture.	\$33.99	\$31.99 \$ALE!! \$24.99
	PEBBLES	Bag Details20#55/Pallet	SALEII	SALEII
	75"-1.25"	Weight per Pallet1100 Pounds Coverage per Bag @ 2" NA	SALEII \$26.99	\$24.99
	MULTI-COLOR NON-POLISHED	These black beach pebbles are tumbled for a smooth texture.	\$14.99	\$12.99
	PEBBLES	Bag Details30#56/Pallet	SALEIL	SALEIL
	75"-1.25"	Weight per Pallet1680 Pounds	£11.99	59.99
	70 -1.20	Coverage per Bag @ 2" NA These white beach pebbles are tumbled for a matte-	300	~
	HIMALAYA	white color and smooth texture.	\$33.99	\$31.99
	WHITE PEBBLES	Bag Details40#55/Pallet	per SqFt	per SqFt
		Weight per Pallet2200 Pounds		
	1"-2" or .75"-1.25"	Coverage per Bag @ 2" NA		\$1,759.45 /crate

Quantum Fire Glass		Description	Per 20# Bag	5+ Bags
MARINE BLUE SAPPHIRE BLUE	COPPER BROWN GLACIAL SILVER	These crushed glass stones are perfect for a many uses, including fireplace glass and fire pit glass, gardens, water features, aquariums, landscapes, and more. Does not emit any soot, ash, or harmful chemicals.	\$49.99	\$47.99
		Bag Details		
GALAXY BLACK		Coverage per Bag @ 2"75 SqFt		

4/1/2025

21355 TELEGRAPH ROAD SOUTHFIELD, MI 48033 P: 248-356-8660 www.mainslandscapesupply.com